
FUND UPDATE YOUR INVESTMENT PERFORMANCE







CONTENTS



🖫 Market Outlook 🔓 Fund Performance 📲 Contents 🗳 Individual Funds 🗳 Group Funds 🚮 < 🔪 🖂

INDIVIDUAL FUNDS

Click on the Fund Name for details

MARKET OUTLOOK	2	KOTAK GUARANTEED GROWTH FUND (ULIF-013-27/06/03-GRTGWTFND-107)	26
FUND PERFORMANCE OF ULIP FUNDS	7	KOTAK GUARANTEED BALANCED FUND (ULIF-010-27/06/03-GRTBALFND-107)	27
PRODUCT - FUND MATRIX	10	PENSION CLASSIC OPPORTUNITIES FUND (ULIF-042-07/01/10-PNCLAOPFND-107)	28
CLASSIC OPPORTUNITIES FUND (ULIF-033-16/12/09-CLAOPPFND-107)	12	KOTAK PENSION OPPORTUNITIES FUND (ULIF-032-17/07/09-PNOPPFND-107)	29
FRONTLINE EQUITY FUND (ULIF-034-17/12/09-FRLEQUFND-107)	13	PENSION FRONTLINE EQUITY FUND (ULIF-044-11/01/10-PNFRLEQFND-107)	30
DYNAMIC FLOOR FUND II (ULIF-035-17/12/09-DYFLRFND2-107)	14	PENSION GUARANTEE FUND (ULIF-038-21/12/09-PNGRTFND-107)	31
BALANCED FUND (ULIF-037-21/12/09-BALKFND-107)	15	KOTAK PENSION GROWTH FUND (ULIF-030-07/01/09-PNGWTFND-107)	32
KOTAK OPPORTUNITIES FUND (ULIF-029-02/10/08-0PPFND-107)	16	KOTAK PENSION FLOOR FUND (ULIF-031-13/07/09-PNFLRFND-107)	33
KOTAK AGGRESSIVE GROWTH FUND (ULIF-018-13/09/04-AGRGWTFND-107)	17	PENSION FLOOR FUND II (ULIF-043-08/01/10-PNFLRKFND2-107)	34
GUARANTEE FUND (ULIF-048-05/02/10-GRTFND-107)	18	KOTAK PENSION BALANCED FUND (ULIF-011-27/06/03-PNBALFND-107)	35
MONEY MARKET FUND (ULIF-041-05/01/10-MNMKKFND-107)	19	PENSION BALANCED FUND II (ULIF-046-24/01/10-PNBALFND2-107)	36
KOTAK DYNAMIC GROWTH FUND (ULIF-012-27/06/03-DYGWTFND-107)	20	KOTAK PENSION BOND FUND (ULIF-017-15/04/04-PNBNDFND-107)	37
DYNAMIC FLOOR FUND (ULIF-028-14/11/06-DYFLRFND-107)	21	KOTAK PENSION GILT FUND (ULIF-008-27/06/03-PNGLTFND-107)	38
KOTAK DYNAMIC BALANCED FUND (ULIF-009-27/06/03-DYBALFND-107)	22	KOTAK PENSION FLOATING RATE FUND (ULIF-022-07/12/04-PNFLTRFND-107)	39
KOTAK DYNAMIC BOND FUND (ULIF-015-15/04/04-DYBNDFND-107)	23	PENSION MONEY MARKET FUND II (ULIF-039-28/12/09-PNMNMKFND-107)	40
KOTAK DYNAMIC GILT FUND (ULIF-006-27/06/03-DYGLTFND-107)	24	KOTAK ADVANTAGE MULTIPLIER FUND II (ULIF-026-21/04/06-ADVMULFND2-107)	41
KOTAK DYNAMIC FLOATING RATE FUND (ULIF-020-07/12/04-DYFLTRFND-107)	25	DISCONTINUED POLICY FUND (ULIF-050-23/03/11-DISPOLFND-107)	42

GROUP FUNDS

Click on the Fund Name for details

KOTAK GROUP DYNAMIC FLOOR FUND (ULGF-015-07/01/10-DYFLRFND-107)	44	KOTAK GROUP SECURE CAPITAL FUND (ULGF-016-12/04/11-SECCAPFND-107)	50
KOTAK GROUP BALANCED FUND (ULGF-003-27/06/03-BALFND-107)	45	KOTAK GROUP SHORT TERM BOND FUND (ULGF-018-18/12/13-SHTRMBND-107)	51
KOTAK GROUP BOND FUND (ULGF-004-15/04/04-BNDFND-107)	46	KOTAK GROUP PRUDENT FUND (ULGF-019-04/07/17-KGPFFND-107)	52
KOTAK GROUP GILT FUND (ULGF-002-27/06/03-GLTFND-107)	47	ANNEXURE	53
KOTAK GROUP FLOATING RATE FUND (ULGF-005-07/12/04-FLTRFND-107)	48	DISCLAIMER	57
KOTAK GROUP MONEY MARKET FUND (ULGF-001-27/06/03-MNMKFND-107)	49		

kotak life

Survey Contents Survey Contents Survey Contents Survey Contents Survey Contents Survey Contents Survey Contents

Month Gone By - Markets

Month Gone By – Markets (period ended October 31, 2022)

Indian markets gained by 5.4% m-o-m as FIIs turned buyers again. Banks and Infra were the best performing sectors while FMCG was the laggard over the month. The INR continued to depreciate against the USD due to aggressive rate hikes in the US. INR depreciated by 1.7% m-o-m, reaching 82.7/USD in October. The 10y benchmark traded in a range of 7.4%-7.5% and eventually ending the month 5ps higher m-o-m at 7.5%. The 10y benchmark averaged 7.44% in October.

Inflation in US and UK remained elevated at 8.2% and 10.1% respectively in September, while EU registered 10% inflation in September. The US Fed undertook another 75bps rate hike on 2nd Nov'22 taking the fed fund rate range between 3.75-4% currently. This was the fourth consecutive 75bps rate hike and sixth rate increase in 2022. While the US economy did enter into a technical recession with two consecutive quarters of contraction in GDP growth, its labour market continues to remain tight with lowest unemployment in 50 years. As of 2nd Nov'22, the ratio of job vacancies to unemployed came in lower at 1.87x in Sep'22, higher than 1.65x in Aug'22 (which had seen a drop from 1.95x in Jul'22). Hence the Fed would continue to prioritize price stability.

On the domestic front, the RBI had raised rates by 50bps at its September meeting, with the repo rate now at 5.9%. GDP forecast had been revised downwards by 20bps to 7% for FY23 while the MPC retained its average FY23 headline inflation projection at 6.7%.

OPEC+ cut output by 2million barrels/day to support and put a floor on crude prices. Brent crude was up around 7.8% to around USD 94.8/bbl. Gold ended October slightly lower by 2% at USD 1,641/oz.

	1 Month	1 Year	5 Year (CAGR)
Nifty	5.4%	1.9%	11.8%
NSE Midcap 50	4.3%	2.1%	11.1%
Crisil Composite Bond Index	0.2%	1.4%	6.4%
Gold(USD/oz)	-1.6%	-8.4%	5.1%
Brent Crude(USD/bbl)	7.8%	12.4%	9.1%

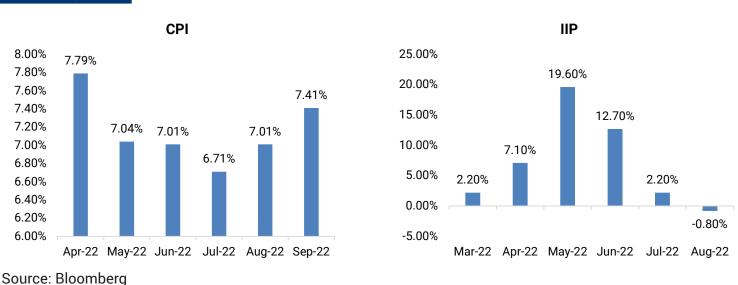
Source: Bloomberg

MARKET OUTLOOK



🖺 Market Outlook 🔓 Fund Performance 🗳 Contents 🗳 Individual Funds 🗳 Group Funds 🚮 🔇 🔪 🖂





MPC Minutes: The minutes of the September MPC meeting displayed differences in the tone of internal and external committee members. Although five members (except Dr Goyal) voted for a 50 bps hike, differing views emerged regarding future rate hikes. Internal MPC members Governor Das, Dr Patra and Dr Ranjan remained hawkish, and expressed the need to continue with aggressive rate actions, citing (1) the need to keep inflation expectations anchored, and (2) comfort provided by resilience in domestic growth. Governor Das and Dr Patra also highlighted the need to remain watchful for the second-order effects of inflation. On the other hand, Dr Goyal and Dr Varma were wary of the lagged impact of monetary tightening. Dr Goyal pointed to an absence of second-order effects of inflation from wages rising, reflecting slack in the labor market. Additionally, Dr Varma explicitly called for a pause in the next meeting.

CPI: September CPI inflation rose to 7.41% (August: 7%) led by rising food prices. Sequentially, headline inflation rose by 0.6% (August: 0.5% mom) led by food and beverages inflation (0.9% mom). The sequential pickup was largely due to vegetables, cereals, spices, meat and fish, and pulses. Meanwhile, fuel and light inflation moderated to 10.4% (August: 10.8%) but increased sharply by 0.4% mom (August: (-)0.4% mom). September core inflation (CPI excluding food, fuel, pan, and tobacco) increased by 9 bps to 6.26%. Sequentially, core inflation moderated to 0.32% (August: 0.46%). Clothing and footwear increased to 10.2% (August: 9.9%) followed by household goods and services at 7.68% (7.53%), while moderation was visible in recreation, and personal care and effects.

IIP: August IIP surprised on the downside, contracting by 0.8% (July 2.2%) while also declining sequentially by 2.3% (July: (-)2.9% mom). On a sectoral basis, only electricity production registered a positive growth of 1.4% while manufacturing activity fell by 0.7% (July: +3%), and mining activity fell by 3.9% ((-)3.3%). As per the use-based classification,



most categories registered positive growths (but slower than in July) led by capital goods increasing by 5%, and infrastructure and primary goods increasing by 1.7%, each. Only consumer goods declined in August.

kotak life

Trade: India's trade deficit at USD 25.7bn in September 2022 was marginally lower on a sequential basis but was about 14.4% higher than a year ago. India's merchandise exports at USD 35.4bn recorded growth of 4.8%, despite a sequential decline of 3.8% in September, reflecting the knock-on effects of slowing external demand. Non-oil exports contracted for the second consecutive month in September 2022. India's merchandise imports remained above USD 60bn for the fifth consecutive month in September 2022, however import growth moderated to 8.7% on a yoy basis and declined sequentially by 3.8%.

Fiscal deficit: The fiscal deficit stood at 37.3% of the Budget Estimates, as compared to 35% in the same period last year. In absolute terms, the fiscal deficit was at Rs 6.2tn at the end of September. The main contributors to the somewhat higher fiscal deficit were lower net tax revenues at 52.3% of BE vs 59.6% in the corresponding period previous year and non-tax revenues at 58.4% vs 66% in the same period last year. At the same time, total expenditure was marginally lower at 46.2% for the period vs 46.7% in the same period last year.

CY Ending	Net FII Flows (\$ Billion)	Net FII Debt (\$ Billion)	Net DII Flows (\$ Billion)
CY 16	3.2	(6.4)	5.4
CY 17	7.8	23.0	14.1
CY 18	(4.4)	(6.9)	15.9
CY 19	14.4	3.7	6.0
CY 20	23.0	(14.1)	(4.8)
CY21	3.8	3.1	12.7
CY22YTD	(22.4)	(1.0)	33.7

FLOWS

Source: Bloomberg

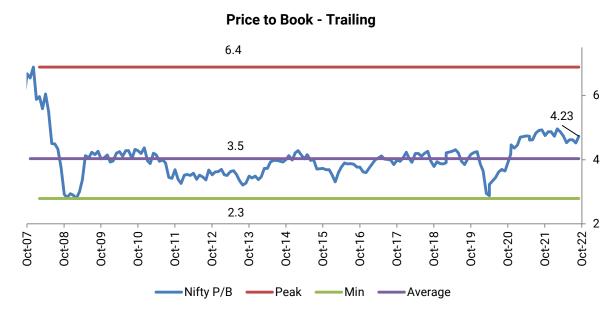
Deal flow dropped in October with 15 deals worth ~USD 655mn executed. Key deals included Zee Entertainment (USD 169mn) and Suzlon Energy (USD 147mn).

FIIs were net buyers in the month of October 2022 to the tune of USD 690mn and DIIs bought to the tune of USD 1.1bn.



🔓 Market Outlook 🔓 Fund Performance 🗳 Contents 🗳 Individual Funds 🗳 Group Funds 🚮 🔇 🔪 🖂

Equity Market Outlook



Source: NSE

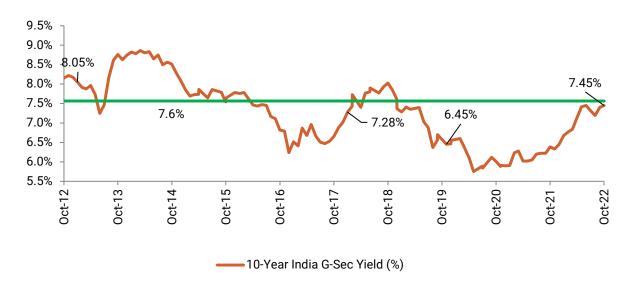
- Economic recovery: India's economic recovery appears relatively better than developed and major developing economies. However, The IMF sharply lowered India's economic growth forecast to 6.8% in its latest World Economic Outlook, compared to 7.4% it had estimated earlier in July, citing the impact of external headwinds and weaker than expected Q2 growth.
- Interest rate and Inflation: Rising inflation has been a concern across globe. India's CPI inflation accelerated to a 5 month high of 7.30% in September due to surging food prices, staying well above the RBI's upper tolerance band for ninth month. India's WPI inflation fell to an 18-month low in September to 10.7%. RBI has hiked repo rate by 50bps to 5.9% in recently concluded meeting in order to keep inflation under control. Continued rising inflation may pose risk on demand slowdown, although it is not visible as of now.
- GST collections: Gross collection in the month of October stood at Rs1.52tn. This is second highest monthly collection ever, next only to April 2022. GST collection for 7MFY23 grew in mid-double digits on three year CAGR basis as collection has been robust in recent months and running at a rate higher than the government budgeted. Robust collection does provide room to government to cut down GST rate in case of demand slowdown due to high inflation.
- Monsoon update: Rainfall at PAN India level is higher than normal level. However, uneven distribution of rains means several regions received deficient rainfall while others



🖺 Market Outlook 🔓 Fund Performance 🔓 Contents 🗳 Individual Funds 🗳 Group Funds 🚮 🔇 🔪 🖂

have seen normal-to-surplus overall showers during the season. Such erratic rainfall/ distribution lead to low crop yield and higher prices.

Debt Market Outlook



Source: Bloomberg

Yields stuck to a range of 10bps, in between 7.40-7.50%, for most of the month of October. Market optimism on yield trajectory came to an abrupt end as the index inclusion story faded this year too. Confirmation came in early into the month that India would not be considered for global bond index conclusion at this point in time.

Market found itself short of positive cues as another major development was OPEC+ cutting output by 2million barrels/day to support and put a floor on crude prices. It appears that the group is attempting to create a virtual floor for crude around USD 90/bbl.

The next relief trigger for markets would be the Fed shifting to a slower pace of tightening as it would be the first glimmer of hope for an eventual and much anticipated pivot. The market is also eagerly looking forward to the RBI taking its foot off the pedal but the actions of the RBI too are to an extent hinged on the actions of the Fed. Factors to watch out for would be global and domestic inflation conditions, crude prices, evolving domestic fiscal situation and geopolitical escalations.

FUND PERFORMANCE OF ULIP FUNDS



🔓 Market Outlook 🦉 Fund Performance 🦉 Contents 🔮 Individual Funds 🗳 Group Funds 🚮 🔇 🔪 🖂

Funds available with insurance plans launched on & post Sept. 1, 2010.

Returns As On 31st October 2022	Classic Opportunities Fund (AUM: ₹ 9,92,465.88 Lakhs)	Frontline Equity Fund (AUM: ₹ 1,61,896.43 Lakhs)	Dynamic Floor Fund II (AUM: ₹ 34,261.35 Lakhs)	Balanced Fund (AUM: ₹ 28,691.95 Lakhs)	Guarantee Fund (AUM: ₹527.77 Lakhs)	Kotak Dynamic Bond Fund (AUM: ₹ 1,60,329.70 Lakhs)	Kotak Dynamic Gilt Fund (AUM: ₹ 20,580.89 Lakhs)	Kotak Dynamic Floating Rate Fund (AUM: ₹ 2,200.31 Lakhs)	Money Market Fund (AUM: ₹ 60,254.58 Lakhs)	Discontinued Policy Fund (AUM: ₹ 60,503.67 Lakhs)
1 month	5.0	5.4	1.2	3.2	2.1	0.2	0.2	0.3	0.4	0.4
3 months	6.0	6.4	1.7	4.0	2.3	0.8	0.9	1.1	1.2	1.2
6 months	6.2	6.8	2.0	4.4	2.6	0.9	1.0	1.4	2.2	1.9
1 year	2.0	2.8	1.0	2.1	1.3	0.4	0.6	2.3	3.9	2.9
2 years	25.2	27.3	5.9	15.6	13.1	1.8	1.7	2.7	3.5	3.3
3 years	15.7	17.7	1.8	11.4	8.0	5.0	4.6	3.8	4.0	3.7
4 years	15.9	16.9	4.8	12.1	8.4	7.5	7.2	5.0	4.7	4.3
5 years	10.9	12.4	3.6	9.2	7.0	6.1	6.1	4.7	5.0	4.7
6 years	12.5	13.3	4.7	9.7	7.9	6.1	6.0	5.0	5.3	4.9
7 years	12.7	13.4	5.7	10.1	7.9	6.9	6.9	5.4	5.6	5.2
10 years	14.5	14.8	6.3	11.4	7.9	7.6	7.7	6.7	6.5	6.1
Inception	12.7	12.3	6.1	10.2	7.8	8.0	7.2	6.8	6.6	6.5

Funds available with insurance plans launched Prior to Sept. 1, 2010.

Returns As On 31st October 2022	Kotak Opportunities Fund (AUM: ₹ 1,02,638.61 Lakhs)	Kotak Aggressive Growth Fund (AUM: ₹ 28,867.23 Lakhs)	Kotak Dynamic Growth Fund (AUM: ₹ 6,395.68 Lakhs)	Dynamic Floor Fund (AUM:₹ 64,283.94 Lakhs)	Kotak Dynamic Balanced Fund (AUM: ₹ 1,829.67 Lakhs)
1 month	5.0	5.1	4.0	1.1	3.0
3 months	5.8	5.6	4.8	1.6	3.4
6 months	5.7	7.6	5.3	1.7	4.8
1 year	1.1	3.3	2.6	0.4	2.5
2 years	24.4	25.4	20.8	5.0	12.7
3 years	15.0	16.0	13.8	1.4	9.0
4 years	15.2	15.2	14.2	4.5	10.4
5 years	10.1	11.2	10.4	3.3	7.8
6 years	11.7	12.3	11.2	4.4	8.6
7 years	12.0	12.3	11.4	5.5	9.1
10 years	13.8	14.0	12.8	5.9	10.7
Inception	15.8	15.3	13.9	7.7	12.2

Returns As On 31st October 2022	Kotak Guaranteed Growth Fund (AUM: ₹ 31,769.95 Lakhs)	Kotak Guaranteed Balanced Fund (AUM: ₹ 3,153.42 Lakhs)	Pension Classic Opportunities Fund (AUM: ₹ 2,136.84 Lakhs)	Kotak Pension Opportunities Fund (AUM: ₹140.72 Lakhs)	Pension Frontline Equity Fund (AUM: ₹ 622.39 Lakhs)	Pension Guarantee Fund (AUM: ₹2,040.71 Lakhs)
1 month	1.2	1.0	5.3	4.6	5.1	2.4
3 months	1.8	1.5	6.5	5.3	6.5	2.6
6 months	2.2	1.8	9.4	7.1	8.6	2.9
1 year	1.6	1.5	6.6	3.0	6.6	1.1
2 years	5.8	5.2	21.4	19.5	23.3	13.1
3 years	-0.7	0.6	13.3	12.8	15.2	8.5
4 years	2.9	4.0	14.1	13.5	15.1	8.8
5 years	1.8	2.9	9.5	8.9	11.0	7.3
6 years	3.6	4.3	11.3	10.7	12.1	8.1
7 years	4.8	5.4	11.7	11.0	12.3	8.2
10 years	7.0	7.3	13.9	13.0	14.1	8.0
Inception	10.6	10.0	12.4	11.5	12.3	7.4

FUND PERFORMANCE OF ULIP FUNDS



🔓 Market Outlook 🔓 Fund Performance 🔓 Contents 🔓 Individual Funds 🔓 Group Funds 🚮 < 🔪 🖂

Funds available with insurance plans launched Prior to Sept. 1, 2010.

Returns As On 31st October 2022	Kotak Pension Growth Fund (AUM: ₹ 228.91 Lakhs)	Kotak Pension Floor Fund (AUM: ₹ 232.74 Lakhs)	Pension Floor Fund II (AUM: ₹ 874.93 Lakhs)	Kotak Pension Balanced Fund (AUM: ₹ 4,077.49 Lakhs)	Pension Balanced Fund II (AUM: ₹ 65.72 Lakhs)	Kotak Pension Bond Fund (AUM: ₹ 699.66 Lakhs)	Kotak Pension Gilt Fund (AUM: ₹ 182.05 Lakhs)	Kotak Pension Floating Rate Fund (AUM: ₹ 69.22 Lakhs)	Pension Money Market Fund II (AUM: ₹ 236.70 Lakhs)
1 month	0.9	1.0	0.9	1.0	2.5	0.3	0.4	0.3	0.5
3 months	1.6	2.6	1.9	1.4	3.4	0.9	1.2	0.9	1.2
6 months	2.2	3.5	2.7	1.7	4.5	1.0	1.7	0.9	2.2
1 year	2.6	5.1	3.7	1.4	4.6	1.4	2.2	1.9	3.6
2 years	4.9	7.1	6.1	4.0	11.3	2.6	3.0	2.5	3.0
3 years	-1.8	2.2	1.5	-0.1	9.3	5.5	5.0	3.6	3.5
4 years	2.1	5.0	4.7	3.5	10.3	7.8	7.5	5.0	4.3
5 years	1.3	3.7	3.5	2.4	7.8	6.4	6.3	4.7	4.7
6 years	3.0	4.7	4.7	3.8	8.6	6.4	6.2	5.0	5.1
7 years	4.3	5.8	5.7	5.0	9.1	7.1	7.1	5.4	5.4
10 years	6.6	6.2	6.3	7.0	10.7	7.7	7.8	6.7	6.3
Inception	7.9	5.9	6.0	9.9	9.5	8.1	7.4	6.8	6.5

FUND PERFORMANCE OF ULIP FUNDS



🖺 Market Outlook 🔓 Fund Performance 🔓 Contents 🔓 Individual Funds 🔓 Group Funds 🚮 < 🔪 🖂

KOTAK GROUP PLANS

Returns As On31st October 2022	Kotak Group Dynamic Floor Fund (AUM: ₹ 431.79 Lakhs)	Kotak Group Balanced Fund (AUM: ₹ 1,49,712.47 Lakhs)	Kotak Group Bond Fund (AUM: ₹ 2,47,690.55 Lakhs)	Kotak Group Gilt Fund (AUM: ₹11,756.93 Lakhs)	Kotak Group Floating Rate Fund (AUM: ₹ 10,265.23 Lakhs)	Kotak Group Money Market Fund (AUM:₹3.82 Lakhs)	Kotak Group Secure Capital Fund (AUM: ₹ 57,270.49 Lakhs)	Kotak Group Prudent Fund (AUM: ₹ 23,900.16 Lakhs)
1 month	0.7	3.1	0.3	0.2	0.4	-0.1	0.2	1.2
3 months	1.2	4.0	0.9	1.1	1.3	-0.2	0.8	1.8
6 months	1.5	4.6	1.1	1.2	1.6	0.1	1.1	2.4
1 year	1.8	2.4	0.9	1.1	2.8	0.6	0.6	1.4
2 years	3.5	16.2	2.3	2.0	3.2	5.9	2.1	6.3
3 years	1.2	12.6	5.6	5.0	4.2	9.0	5.4	7.3
4 years	4.2	13.2	8.0	7.5	5.5	7.3	7.8	n.a.
5 years	3.4	10.2	6.7	6.4	5.3	6.8	6.5	n.a.
6 years	4.3	10.7	6.7	6.3	5.5	6.4	6.5	n.a.
7 years	5.3	11.0	7.5	7.2	5.9	6.3	7.2	n.a.
10 years	6.1	12.1	8.1	7.9	7.2	n.a.	7.9	n.a.
Inception	5.8	12.9	8.6	7.5	7.2	6.8	8.3	8.9

KOTAK FIXED MATURITY PLANS

Returns As On 31st October 2022	Kotak Group Short Term Bond Fund (AUM: ₹ 45,508.59 Lakhs)
1 month	0.4
3 months	0.8
6 months	1.2
1 year	1.9
2 years	2.8
3 years	4.5
4 years	5.9
5 years	5.5
6 years	5.7
7 years	n.a.
10 years	n.a.
Inception	6.2

KOTAK PRIVILEDEGE ASSURANCE PLANS

Returns As On 31st October 2022	Kotak Advantage Multiplier Fund II (AUM: ₹ 0.43 Lakhs)
1 month	-0.2
3 months	-0.4
6 months	-0.5
1 year	-2.5
2 years	-1.0
3 years	0.4
4 years	2.0
5 years	1.8
6 years	2.0
7 years	2.2
10 years	3.2
Inception	4.1

Returns less than or equal to a year are absolute. Returns greater than a year are compounded annualised.

NO. OF FUNDS MANAGED BY FUND MANAGER								
Sr No.	Fund Manager	Equity	Debt	Balanced				
1	Manoj Bharadwaj	7	15	18				
2	Hemant Kanawala	5	NA	9				
3	Rohit Agarwal	2	NA	9				

Mr. Manoj Bharadwaj – Debt Fund Manager

Mr. Manoj Bharadwaj has over 18 years of experience in financial markets. Prior to joining Kotak Life in March 2022, he worked with ICICI Bank for over 15 years. Over the past decade, he was involved in trading various instruments in the fixed income space. At Kotak Life, his key responsibilities include management of fixed income portfolios in Unit Linked portfolios. He has completed his B.Com from Mumbai University and MMS in Finance from SIES College of Management Studies.

Mr. Hemant Kanawala – Head Equities

Mr. Kanawala has over 24 years of experience in capital markets, of which 19 years has been with Kotak Group. While in Kotak he has managed Funds in PMS, Offshore and Life Insurance

Mr. Kanawala has done PGDBM, IIM Lucknow (1995) and BE, Mumbai University (1993)

Mr. Rohit Agarwal – Equity Fund Manager

Mr. Rohit Agarwal has over 10 years of experience in capital markets, looks at the Unit Linked Equity funds at Kotak Life Insurance. Before joining Kotak in 2011, Mr. Agarwal was associated with JP Morgan for about 6 years. Rohit is a Bachelor of Commerce (2001) and has done PGDBM, Symbiosis Pune (2005).

PRODUCT - FUND MATRIX*



🖺 Market Outlook 🔓 Fund Performance 🔓 Contents 🔓 Individual Funds 🔓 Group Funds 🚮 < 🔪 🖂

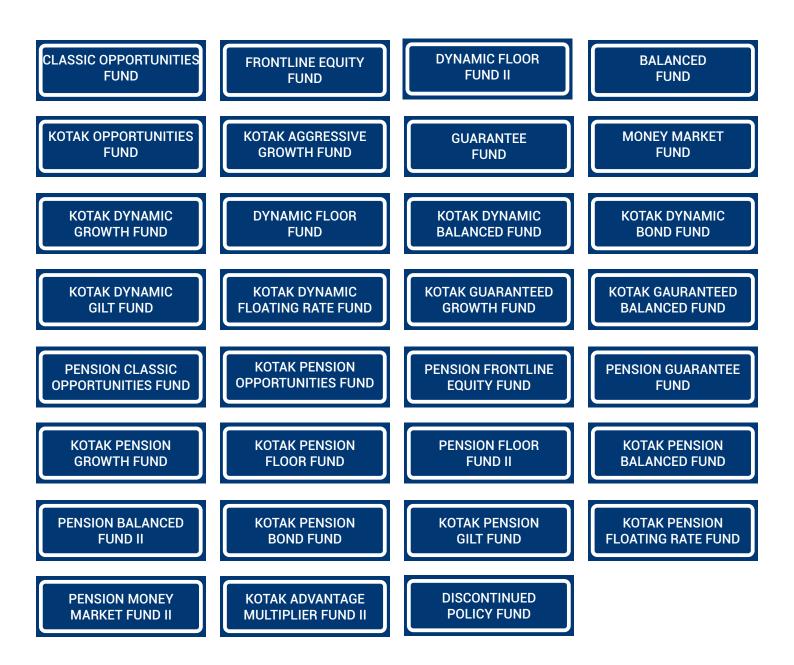
		Kotak Wealth Insurance	Kotak Ace Investment	Kotak Single Invest Advantage	Kotak Headstart Child Assure	Kotak Platinum	Kotak Invest Maxima
	Classic Opportunities Fund	\checkmark	\checkmark	\checkmark	✓	✓	\checkmark
	Frontline Equity Fund	\checkmark	\checkmark	\checkmark	✓	\checkmark	\checkmark
	Balanced Fund	\checkmark	\checkmark	×	✓	\checkmark	\checkmark
Funds	Dynamic Bond Fund	\checkmark	\checkmark	\checkmark	\checkmark	\checkmark	\checkmark
Fur	Dynamic Floating Rate Fund	\checkmark	\checkmark	×	✓	\checkmark	×
	Money Market Fund	\checkmark	\checkmark	\checkmark	\checkmark	\checkmark	\checkmark
	Dynamic Gilt Fund	\checkmark	\checkmark	\checkmark	✓	\checkmark	×
	Discontinued Policy Fund	\checkmark	\checkmark	\checkmark	✓	\checkmark	\checkmark

*currently active plans

INDIVIDUAL FUNDS



Survey Outlook Survey Fund Performance Contents Survey Individual Funds Survey Group Funds A Survey Survey



INDIVIDUAL FUND CLASSIC OPPORTUNITIES FUND

(ULIF-033-16/12/09-CLAOPPFND-107)

🖞 Market Outlook 🖞 Fund Performance 🧯 Contents 🖞 Individual Funds 🖞 Group Funds 🚮 🔇 🔪 🖂

Holdings Equity

ICICI Bank Ltd.

Infosys Ltd.

HDFC Bank Ltd.

Axis Bank Ltd.

Bharti Airtel Ltd.

I T C Ltd.

State Bank of India.

Larsen And Toubro Ltd.

Mahindra & Mahindra Ltd

Maruti Suzuki India Ltd

UltraTech Cement Ltd.

Hindustan Unilever Ltd

Titan Industries Ltd

SBI ETF Nifty Bank

S R F Ltd.

Others

ммі

NCA

Tata Consultancy Services Ltd.

SBI Life Insurance Company Ltd

Bajaj Finance Ltd

Kotak Banking ETF - Dividend Payout Option

Reliance Industries Ltd

Investment Objective

Aims to maximize opportunity for you through long-term capital growth, by holding a significant portion in a diversified and flexible mix of large / medium sized company equities

% to Fund

97.23

7.65

7.18

5.50

5.34

4.77

3.48

3 32

3.11

2.89

2.75

2.48

2.48

2.30

2.23 2.21

2.11

2.03

1.52

1.52

1.47

30.91

2.55

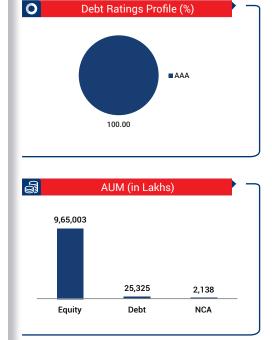
0.22

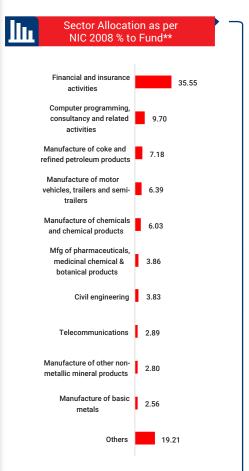
Portfolio

🛗 Date of Inception
16 th December 2009
👌 AUM (in Lakhs)
9,92,465.88
₹ NAV
46.4603
👭 Fund Manager
Fund Manager Equity : Hemant Kanawala
Equity : Hemant Kanawala
Equity : Hemant Kanawala
Equity : Hemant Kanawala Debt : Manoj Bharadwaj
Equity : Hemant Kanawala Debt : Manoj Bharadwaj Benchmark Details
Equity : Hemant Kanawala Debt : Manoj Bharadwaj Benchmark Details Equity - 100% (BSE 200)
Equity : Hemant Kanawala Debt : Manoj Bharadwaj Benchmark Details
Equity : Hemant Kanawala Debt : Manoj Bharadwaj Benchmark Details Equity - 100% (BSE 200)

 (\square) Asset Allocation Approved (%) Actual (%) Equity 75 - 100 97 Gsec / 00 - 25 0 Debt MMI / 00 - 25 3 Others

A F	Performance	Meter
	Classic Opportunities Fund (%)	Benchmark (%)
1 month	5.0	4.4
3 months	6.0	5.2
6 months	6.2	4.9
1 year	2.0	2.8
2 years	25.2	26.5
3 years	15.7	16.4
4 years	15.9	15.3
5 years	10.9	11.6
6 years	12.5	13.1
7 years	12.7	12.7
10 years	14.5	13.2
Inception	12.7	10.7
	ormance is not of future perfo	





**NIC 2008 - Industrial sector as defined under National Industrial Classification 2008.

kotak life

INDIVIDUAL FUND FRONTLINE EQUITY FUND

(ULIF-034-17/12/09-FRLEQUFND-107)

🚡 Market Outlook 🔓 Fund Performance 🔓 Contents 🔓 Individual Funds 🔓 Group Funds 🚮 🔇 🔪 🖂

Investment Objective

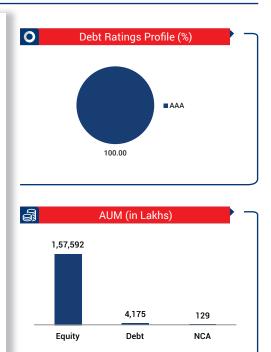
Aims for a high level of capital growth for you, by holding a significant portion in large sized company equities

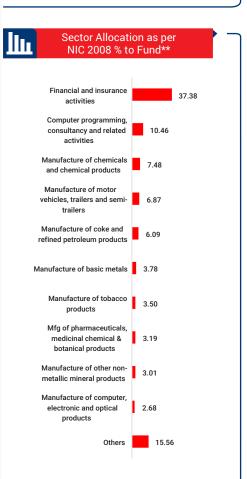
Date of Inception
17 th December 2009
👌 AUM (in Lakhs)
1,61,896.43
₹ NAV
44.4896
👭 Fund Manager
Equity : Rohit Agarwal
Debt : Manoj Bharadwaj
Benchmark Details
Equity - 100% (BSE 100)
Modified Duration
Debt & Money
Market Instruments : 0.003

\bigcirc	Asset Allocation		
	Approved (%)	Actual (%)	
Equity	60 - 100	97	
Gsec / Debt	00 - 40	0	
MMI / Others	00 - 40	3	

🔏 F	Performance Meter		
	Frontline Equity Fund (%)	Benchmark (%)	
1 month	5.4	4.7	
3 months	6.4	5.0	
6 months	6.8	4.7	
1 year	2.8	2.7	
2 years	27.3	25.3	
3 years	17.7	15.3	
4 years	16.9	14.6	
5 years	12.4	11.3	
6 years	13.3	12.8	
7 years	13.4	12.3	
10 years	14.8	12.6	
Inception	12.3	10.3	
	rmance is not of future perfo		

Portfolio				
Holdings	% to Fund			
Equity	97.34			
ICICI Bank Ltd.	7.89			
Infosys Ltd.	6.38			
Reliance Industries Ltd	6.09			
Axis Bank Ltd.	4.84			
State Bank of India.	3.87			
Maruti Suzuki India Ltd	3.54			
I T C Ltd.	3.50			
HDFC Bank Ltd.	3.07			
SBI ETF Nifty Bank	2.94			
Bajaj Finance Ltd	2.94			
Kotak Banking ETF - Dividend Payout Option	2.87			
ICICI Prudential Bank ETF Nifty Bank Index	2.68			
Larsen And Toubro Ltd.	2.56			
Hindustan Unilever Ltd	2.53			
Tata Consultancy Services Ltd.	2.41			
Mahindra & Mahindra Ltd	2.38			
UltraTech Cement Ltd.	2.12			
SBI Life Insurance Company Ltd.	1.89			
Venus Pipes and Tubes Ltd	1.72			
S R F Ltd.	1.69			
Others	29.42			
MMI	2.58			
NCA	0.08			





INDIVIDUAL FUND DYNAMIC FLOOR FUND II

(ULIF-035-17/12/09-DYFLRFND2-107)

🚡 Market Outlook 🔓 Fund Performance 🔓 Contents 🔓 Individual Funds 🔓 Group Funds 🚮 🔇 🔪 🖂

Investment Objective

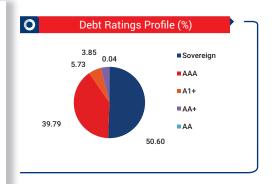
Aims to provide you with stable long-term inflation beating growth over medium to long-term and defend your capital against short-term capital shocks.

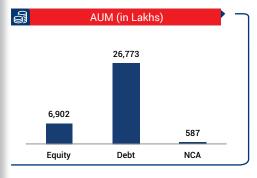
	Date of Ince	ption
17 th De	cember 2009	
5	AUM (in La	khs)
34,261	.35	
	NAV	
21.334	7	
Ł	Fund Mana	iger
Equity	5	
Debt :	Manoj Bha	radwaj
2	Benchmark [Detaile
	- 37.5% (Nifty);	Jetans
	62.5% (Crisil Co	mposite Boi
	Modified Du	ration
	Money t Instruments :	3.80
VIAIKE	i instruments .	3.80
	Asset Alloc	ation
	Approved (%)	Actual (%)
ruity	00 - 75	20

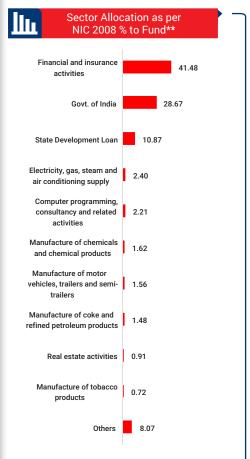
	Approved (%)	Actual (%)
Equity	00 - 75	20
Gsec / Debt	00 - 100	71
MMI / Others	00 - 40	9

.	A Performance Meter				
	Dynamic Floor Fund II (%)	Benchmark (%)			
1 month	1.2	2.2			
3 months	1.7	2.7			
6 months	2.0	2.9			
1 year	1.0	2.0			
2 years	5.9	10.7			
3 years	1.8	9.7			
4 years	4.8	10.8			
5 years	3.6	8.8			
6 years	4.7	9.3			
7 years	5.7	9.5			
10 years	6.3	9.9			
Inception	6.1	9.0			
	ormance is not of future perfo				

📄 Portfolio	
Holdings	% to Fund
Equity	20.15
ICICI Bank Ltd.	1.63
Infosys Ltd.	1.35
Reliance Industries Ltd	1.25
Axis Bank Ltd.	1.02
State Bank of India.	0.80
Maruti Suzuki India Ltd	0.75
I T C Ltd.	0.72
Bajaj Finance Ltd	0.61
Hindustan Unilever Ltd	0.60
Kotak Banking ETF - Dividend Payout Option	0.59
SBI ETF Nifty Bank	0.58
Mahindra & Mahindra Ltd	0.58
HDFC Bank Ltd.	0.56
Larsen And Toubro Ltd.	0.55
Tata Consultancy Services Ltd.	0.55
UltraTech Cement Ltd.	0.45
ICICI Prudential Bank ETF Nifty Bank Index	0.44
SBI Life Insurance Company Ltd.	0.42
Bharti Airtel Ltd.	0.40
S R F Ltd.	0.40
Others	5.95
G-Sec	45.02
7.26% GOI - 22.08.2032	7.67
7.10% GOI - 18.04.2029	5.62
6.54% GOI - 17.01.2032	3.74
7.38% GOI - 20.06.2027	3.68
1.44% INFLATION INDEX GS 2023	3.02
8.54% BEC - 15.11.2028	2.54
7.54% GOI - 23.05.2036	1.78
8.64% MP SDL - 03.09.2033	1.47
6.24% MH SDL - 11.08.2026	1.37
6.79% GOI - 15.05.2027	0.88
Others	13.25
Corporate Debt	26.37
8.56% REC - 29.11.2028	2.32
7.25% HDFC - 17.06.2030	1.52
8.55% HDFC - 27.03.2029	1.51
7.85% PFC - 03.04.2028	1.50
7.38% Cholamandalam Invest and Fin co Ltd - 31.07.2024	1.32
7.34% NHB - 07.08.2025	0.93
7.05% Embassy Office Parks REIT - 18.10.2026	0.91
5.25% Cholamandalam Invest and Fin co ltd - 21.02.2024	0.91
7.09% HDB Financial services Ltd - 17.04.2023	0.82
9.39% LIC Housing Finance - 23.08.2024 - P - 26.08.15	0.78
Others	13.85
MMI	6.75
NCA	1.71







INDIVIDUAL FUND BALANCED FUND

(ULIF-037-21/12/09-BALKFND-107)

📱 Market Outlook 🔓 Fund Performance 📲 Contents 🖺 Individual Funds 🔓 Group Funds 🚮 🔇 🔪 🖂

Investment Objective

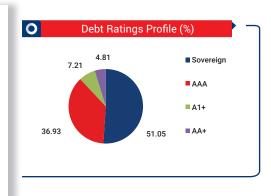
Aims for moderate growth for you by holding a diversified mix of equities and fixed interest instruments.

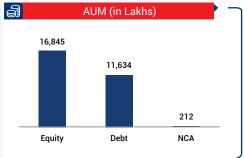
	Date of Inception
21 st Dec	ember 2009
ě	AUM (in Lakhs)
28,691.9	95
₹	NAV
34.7004	
Ήr	Fund Manager
Equity : Debt :	Rohit Agarwal Manoj Bharadwaj
ন্ত	Benchmark Details
	60% (BSE 100); 0% (Crisil Composite Bond)
\odot	Modified Duration
Debt & I Market	Money Instruments : 3.72
	Asset Allocation


G	Asset Allocation	
	Approved (%)	Actual (%)
Equity	30 - 60	59
Gsec / Debt	20 - 70	32
MMI / Others	00 - 40	9

F F	Performance Meter	
	Balanced Fund (%)	Benchmark (%)
1 month	3.2	2.9
3 months	4.0	3.5
6 months	4.4	3.5
1 year	2.1	2.6
2 years	15.6	16.1
3 years	11.4	12.0
4 years	12.1	12.3
5 years	9.2	9.8
6 years	9.7	10.7
7 years	10.1	10.6
10 years	11.4	11.0
Inception	10.2	9.6

Portfolio	
Holdings	% to Fund
Equity	58.71
ICICI Bank Ltd.	4.75
Infosys Ltd.	3.87
Reliance Industries Ltd	3.74
Axis Bank Ltd.	2.95
State Bank of India.	2.24
Maruti Suzuki India Ltd	2.19
I T C Ltd.	2.09
Bajaj Finance Ltd	1.78
Hindustan Unilever Ltd	1.68
Larsen And Toubro Ltd.	1.58
HDFC Bank Ltd.	1.57
Tata Consultancy Services Ltd.	1.55
SBI ETF Nifty Bank	1.55
Kotak Banking ETF - Dividend Payout Option	1.55
Mahindra & Mahindra Ltd	1.52
UltraTech Cement Ltd.	1.29
SBI Life Insurance Company Ltd.	1.19
ICICI Prudential Bank ETF Nifty Bank Index	1.19
Bharti Airtel Ltd.	
S B F Ltd.	1.11
Others G-Sec	18.31 23.07
7.26% GOI - 22.08.2032	7.36
7.10% GOI - 18.04.2029	2.36
7.38% GOI - 20.06.2027	1.55
6.54% GOI - 17.01.2032	1.41
6.24% MH SDL - 11.08.2026	0.94
7.54% GOI - 23.05.2036	0.90
6.42% NABARD - 25.11.2030	0.88
8.64% MP SDL - 03.09.2033	0.66
8.54% REC - 15.11.2028	0.58
6.45% REC - 07.01.2031	0.49
Others	5.95
Corporate Debt	8.66
7.38% Cholamandalam Invest and Fin co Ltd - 31.07.2024	0.89
7.34% NHB - 07.08.2025	0.59
7.05% Embassy Office Parks REIT - 18.10.2026	0.54
6.25% Cholamandalam Invest and Fin co ltd - 21.02.2024	0.54
5.65% Bajaj Finance Ltd - 10.05.2024	0.54
8.56% REC - 29.11.2028	0.51
7.09% HDB Financial services Ltd - 17.04.2023	0.45
5.78% HDFC - 25.11.2025	0.40
7.40% Muthoot Finance Ltd - 05.01.2024	0.38
7.85% PFC - 03.04.2028	0.35
Others	3.46
MMI	8.81
NCA	0.74







INDIVIDUAL FUND KOTAK OPPORTUNITIES FUND

(ULIF-029-02/10/08-OPPFND-107)

🚡 Market Outlook 🔓 Fund Performance 🔓 Contents 🔓 Individual Funds 🔓 Group Funds 🚮 🔇 🔪 🖂

Investment Objective

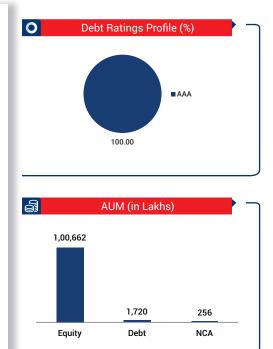
Aims to maximize opportunity for long term capital growth, by holding a significant portion in a diversified and flexible mix of large/medium sized company equities.

🛗 Date of Inception 🗖)
02 nd October 2008	J
者 🛛 AUM (in Lakhs)	Ì
1,02,638.61	J
₹ NAV ¬	1
79.1864	J
😃 Fund Manager 🦳	١
Equity : Hemant Kanawala	
Debt : Manoj Bharadwaj	J
	J
Debt : Manoj Bharadwaj)
Benchmark Details)
Benchmark Details Equity - 100% (BSE 200)	
Benchmark Details)

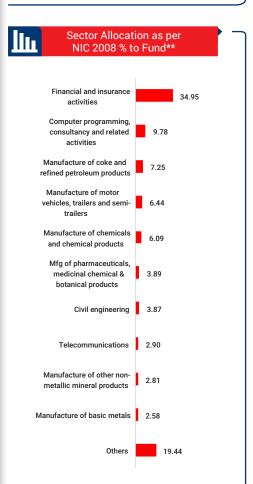
C	Asset Allocation	
	Approved (%)	Actual (%)
Equity	75 - 100	98
Gsec / Debt	00 - 25	0
MMI / Others	00 - 25	2

F F	Performance Meter		
	Opportunities Fund (%)	Benchmark (%)	
1 month	5.0	4.4	
3 months	5.8	5.2	
6 months	5.7	4.9	
1 year	1.1	2.8	
2 years	24.4	26.5	
3 years	15.0	16.4	
4 years	15.2	15.3	
5 years	10.1	11.6	
6 years	11.7	13.1	
7 years	12.0	12.7	
10 years	13.8	13.2	
Inception	15.8	11.9	
	rmance is not of future perfo		

🗐 Portfolio		
Holdings	% to Fund	
Equity	98.07	
ICICI Bank Ltd.	7.65	
Reliance Industries Ltd	7.25	
Infosys Ltd.	5.53	
HDFC Bank Ltd.	5.42	
State Bank of India.	4.77	
Axis Bank Ltd.	3.55	
Larsen And Toubro Ltd.	3.36	
Kotak Banking ETF - Dividend Payout Option	3.13	
Bharti Airtel Ltd.	2.90	
Mahindra & Mahindra Ltd	2.76	
Maruti Suzuki India Ltd	2.50	
I T C Ltd.	2.48	
UltraTech Cement Ltd.	2.31	
Bajaj Finance Ltd	2.24	
Tata Consultancy Services Ltd.	2.20	
Hindustan Unilever Ltd	2.12	
SBI Life Insurance Company Ltd.	2.03	
S R F Ltd.	1.55	
Titan Industries Ltd	1.53	
SBI ETF Nifty Bank	1.50	
Others	31.30	
MMI	1.68	
NCA	0.25	



kotak life



INDIVIDUAL FUND KOTAK AGGRESSIVE GROWTH FUND

(ULIF-018-13/09/04-AGRGWTFND-107)

🚡 Market Outlook 🔓 Fund Performance 🗳 Contents 🔓 Individual Funds 🗳 Group Funds 🚮 < 🔪 🖂

kotak life

Investment Objective

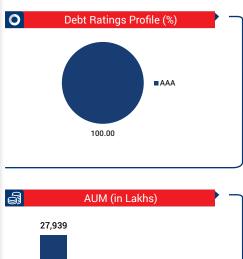
Aims for a high level of capital growth by holding a significant portion in large sized company equities.

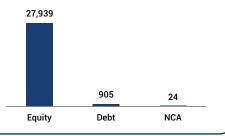
🛗 Date of Inception
13 th September 2004
🥇 🛛 AUM (in Lakhs)
28,867.23
₹ NAV
132.5831
😃 🛛 Fund Manager
Equity : Rohit Agarwal
Equity : Rohit Agarwal Debt : Manoj Bharadwaj
Equity : Rohit Agarwal
Equity : Rohit Agarwal Debt : Manoj Bharadwaj
Equity : Rohit Agarwal Debt : Manoj Bharadwaj
Equity : Rohit Agarwal Debt : Manoj Bharadwaj Benchmark Details Equity - 100% (BSE 100)
Equity : Rohit Agarwal Debt : Manoj Bharadwaj


œ	Asset Allocation	
	Approved (%)	Actual (%)
Equity	60 - 100	97
Gsec / Debt	00 - 40	0
MMI / Others	00 - 40	3

.	Performance	Meter
	Aggressive Growth Fund (%)	Benchmark (%)
1 month	5.1	4.7
3 months	5.6	5.0
6 months	7.6	4.7
1 year	3.3	2.7
2 years	25.4	25.3
3 years	16.0	15.3
4 years	15.2	14.6
5 years	11.2	11.3
6 years	12.3	12.8
7 years	12.3	12.3
10 years	14.0	12.6
Inception	15.3	13.2
	ormance is not of future perfo	

📋 Portfolio		
Holdings	% to Fund	
Equity	96.78	
ICICI Bank Ltd.	8.01	
Reliance Industries Ltd	6.92	
Infosys Ltd.	6.49	
Axis Bank Ltd.	4.73	
Kotak Banking ETF - Dividend Payout Option	4.18	
State Bank of India.	3.81	
I T C Ltd.	3.57	
Maruti Suzuki India Ltd	3.55	
ICICI Prudential Bank ETF Nifty Bank Index	3.10	
SBI ETF Nifty Bank	3.10	
Bajaj Finance Ltd	2.92	
Hindustan Unilever Ltd	2.91	
Larsen And Toubro Ltd.	2.89	
Mahindra & Mahindra Ltd	2.76	
HDFC Bank Ltd.	2.55	
UltraTech Cement Ltd.	2.41	
Tata Consultancy Services Ltd.	2.23	
Bharti Airtel Ltd.	2.14	
Titan Industries Ltd	2.10	
SBI Life Insurance Company Ltd.	1.90	
Others	24.50	
ММІ	3.14	
NCA	0.08	







INDIVIDUAL FUND

GUARANTEE FUND

(ULIF-048-05/02/10-GRTFND-107)

🚡 Market Outlook 🔓 Fund Performance 🔓 Contents 🔓 Individual Funds 🔓 Group Funds 🚮 🔇 🔪 🖂

Investment Objective

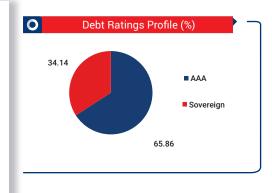
Aims to provide stable, long-term inflation beating growth over medium to long-term and defend capital against short-term capital shocks

**	Date of Inception	-
05 th Febr	uary 2010	
٢	AUM (in Lakhs)	
527.77		
₹	NAV	
25.9296		
		_
ᄱ	Fund Manager	_
Equity :	Hemant Kanawala	
Debt :	Manoj Bharadwaj	_
নাম ন		
	Benchmark Details	
	7.5% (Nifty); .5% (Crisil Composite Bond)	
		-
	Modified Duration	_
Debt & N		
Market I	nstruments : 1.63	
G	Asset Allocation	_

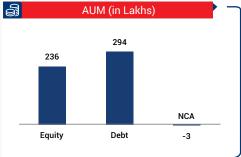
G	Asset Allocation		
	Approved (%)	Actual (%)	
Equity	00 - 75	45	
Gsec / Debt	00 - 100	39	
MMI / Others	00 - 100	16	

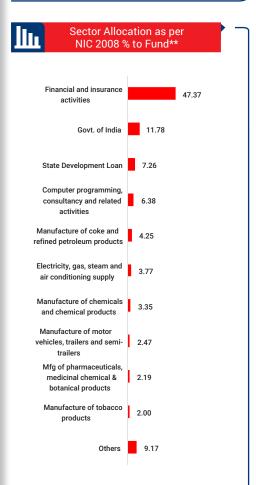
Performance Meter		
hmark %)		
.2		
.7		
.9		
.0		
).7		
.7		
).8		
.8		
.3		
.5		
.9		
.3		

🗐 Portfolio	
Holdings	% to Fund
Equity	44.74
Reliance Industries Ltd	4.08
Infosys Ltd.	3.19
HDFC Bank Ltd.	3.17
ICICI Bank Ltd.	3.05
Housing Development Finance Corp. Ltd.	2.15
I T C Ltd.	2.00
Tata Consultancy Services Ltd.	1.86
Larsen And Toubro Ltd.	1.72
Hindustan Unilever Ltd	1.62
Bharti Airtel Ltd.	1.53
Axis Bank Ltd.	1.15
State Bank of India.	1.06
Maruti Suzuki India Ltd	1.01
Asian Paints Ltd	1.00
Mahindra & Mahindra Ltd	0.99
Bajaj Finance Ltd	0.91
Sun Pharmaceuticals Ltd	0.89
Titan Industries Ltd	0.73
National Thermal Power Corporation Ltd	0.67
Power Grid Corporation of India Ltd	0.63
Others	11.34
G-Sec	19.05
1.44% INFLATION INDEX GS 2023	8.97
9.72% PN SDL - 28.08.2023	0.80
8.90% KA SDL - 19.12.2022	0.67
8.30% Fertilizer Co GOI - 07.12.23	0.62
8.58% GJ SDL - 23.01.2023	0.30
8.72% TN SDL -19.09.2026	0.30
8.84% PN SDL - 11.06.2024	0.29
6.65% Fertilizer Co GOI - 29.01.23	0.28
7.04% GJ SDL - 07.08.2026	0.28
9.87% PN SDL - 14.08.2023	0.27
Others	6.28
Corporate Debt	19.70
7.85% PFC - 03.04.2028	5.73
9.30% PGC - 28.06.2024	2.43
9.39% LIC Housing Finance - 23.08.2024 - P - 26.08.15	1.94
9.24% LIC Housing Finance - 30.09.2024	1.93
8.57% REC - 21.12.2024	1.93
7.95% REC - 12.03.2027	1.92
7.63% PFC - 14.08.2026	1.89
7.83% LIC Housing Finance - 25.09.2026 P 26.11.2020	1.87
8.49% NTPC - 25.03.2025	0.05
5.50% Britannia Industries Ltd - 03.06.2024	0.01
ММІ	17.05
NCA	-0.54



kotak life





INDIVIDUAL FUND

MONEY MARKET FUND

(ULIF-041-05/01/10-MNMKKFND-107)

1

🖺 Market Outlook 🔓 Fund Performance 🔓 Contents 🗳 Individual Funds 🔓 Group Funds 🚮 🔍 🔪 🖂



Investment Objective

ns to protect your capital and not have downside risks

	Date of Ince	ption 🔁 🗖	ך 🛄	Portfolio		O Debt Rati	ngs Profile (%)
05 th Janu	uary 2010		Holdings MMI		% to Fund 99.99	3.73	
~			NCA		0.01	0.70	Sovereig
2	AUM (in La	khs))			38.46	
60,254.5	8)				■ A1+
₹	NAV	- •	1 I				57.81 AAA
22.7649			J				
			·				
	Fund Mana	ger 🕨 –]			AUM	(in Lakhs)
Debt :	Manoj Bha	radwaj	J				(III Lakiis)
			·			60,251	
	Benchmark E)etails)				
Equity - (Debt - 10	0% (NA); 10% (CRISIL Li	quid)	J				
🕘 Debt & N	Modified Dui	ation]			Debt	4
	nstruments :	0.43	J				NCA
9	Asset Alloca]			Sector All NIC 2008	ocation as per 3 % to Fund**
	Approved (%)	Actual (%)					
/MI / Others	100	100					
)				
1 -	Performance	Meter	1				
	enormance					Govt. of India	
	Money Market	Benchmark					5/
		Benchmark (%)					5,
month	Money Market Fund	Benchmark (%) 0.5					5
	Money Market Fund (%)	(%)					5.
month 8 months	Money Market Fund (%) 0.4	(%) 0.5					5/
month months months	Money Market Fund (%) 0.4 1.2	(%) 0.5 1.5				Financial and insurance	
month months months year	Money Market Fund (%) 0.4 1.2 2.2	(%) 0.5 1.5 2.6				Financial and insurance activities	
month	Noney Market Fund (%) 0.4 1.2 2.2 3.9	(%) 0.5 1.5 2.6 4.6					
month months months months year 2 years	Noney Market Fund (%) 0.4 1.2 2.2 3.9 3.5	(%) 0.5 1.5 2.6 4.6 4.1					
month months months year years	Money Market Fund (%) 0.4 1.2 2.2 3.9 3.5 4.0	(%) 0.5 1.5 2.6 4.6 4.1 4.4					
months months year years years years	Noney Market Fund (%) 0.4 1.2 2.2 3.9 3.5 4.0 4.7	(%) 0.5 1.5 2.6 4.6 4.1 4.4 5.1					
I month B months i months year 2 years 3 years 4 years	Money Market Fund (%) 0.4 1.2 2.2 3.9 3.5 4.0 4.7 5.0	(%) 0.5 1.5 2.6 4.6 4.1 4.4 5.1 5.5					
I month B months 5 months year 2 years 3 years 4 years 5 years 5 years	Honey Market Fund (%) 0.4 1.2 2.2 3.9 3.5 4.0 4.7 5.0 5.3	(%) 0.5 1.5 2.6 4.6 4.1 4.4 5.1 5.5 5.7					42.19
month months year years years years years years	Noney Market Fund (%) 0.4 1.2 2.2 3.9 3.5 4.0 4.7 5.0 5.3 5.6	(%) 0.5 1.5 2.6 4.6 4.1 4.4 5.1 5.5 5.7 6.0				activities	42.19

INDIVIDUAL FUND KOTAK DYNAMIC GROWTH FUND

(ULIF-012-27/06/03-DYGWTFND-107)

🖫 Market Outlook 🔓 Fund Performance 🗳 Contents 🗳 Individual Funds 🗳 Group Funds 🚮 < 🔪 🖂

Investment Objective

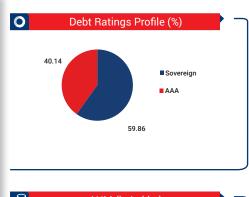
Aims for a high level of capital growth by holding a significant portion in large sized company equities.

	Date of Incept	tion
7 th Jui	ne 2003	
	AUM (in Lak	ns)
395.6	8	
	NAV	
24.58	57	
	Fund Manag	
quity : ebt :	Rohit Agarw Manoj Bhara	
	-	-
	Benchmark De	etails
	80% (BSE 100); 0% (Crisil Compo	osite Bon
		2010 2011
)	Modified Dura	ition
	Money	
		3.76
Market	Instruments :	0.10
Aarket	Asset Allocat	

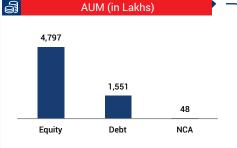
\bigcirc		
	Approved (%)	Actual (%)
Equity	40 - 80	75
Gsec / Debt	20 - 60	22
MMI / Others	00 - 40	3


	Kotak Dynamic Growth Fund (%)	Benchmark (%)
1 month	4.0	3.8
3 months	4.8	4.3
6 months	5.3	4.1
1 year	2.6	2.7
2 years	20.8	20.7
3 years	13.8	13.8
4 years	14.2	13.6
5 years	10.4	10.6
6 years	11.2	11.8
7 years	11.4	11.5
10 years	12.8	11.9
Inception	13.9	13.0

📄 Portfolio	
Holdings	% to Fund
Equity	75.00
CICI Bank Ltd.	6.05
nfosys Ltd.	4.94
Reliance Industries Ltd	4.64
Axis Bank Ltd.	3.76
State Bank of India.	2.96
Maruti Suzuki India Ltd	2.83
I T C Ltd.	2.66
HDFC Bank Ltd.	2.27
Bajaj Finance Ltd	2.26
SBI ETF Nifty Bank	2.17
Hindustan Unilever Ltd	2.16
Mahindra & Mahindra Ltd	2.10
Larsen And Toubro Ltd.	2.00
Tata Consultancy Services Ltd.	1.99
CICI Prudential Bank ETF Nifty Bank Index	1.69
JltraTech Cement Ltd.	1.63
SBI Life Insurance Company Ltd.	1.58
Bharti Airtel Ltd.	1.54
S R F Ltd.	1.29
P I Industries Ltd	1.18
Others	23.32
3-Sec	15.17
7.59% GOI - 11.01.2026	1.58
5.67% GOI - 15.12.2035	1.46
7.38% GOI - 20.06.2027	1.41
7.16% GOI - 20.09.2050	1.34
5.74% GOI - 15.11.2026	0.93
8.17% GOI - 01.12.2044	0.91
5.79% GOI - 15.05.2027	0.82
5.65% Fertilizer Co GOI - 29.01.23	0.78
3.30% GOI - 02.07.2040	0.67
3.70% REC - 28.09.2028	0.66
Others	4.62
Corporate Debt	7.04
7.20% HDFC - 13.04.2023	5.75
8.56% REC - 29.11.2028	0.49
8.65% PFC - 28.12.2024	0.48
9.02% REC - 19.11.2022	0.31
MMI	2.03
NCA	0.75



kotak life





INDIVIDUAL FUND DYNAMIC FLOOR FUND

(ULIF-028-14/11/06-DYFLRFND-107)

🖞 Market Outlook 🔓 Fund Performance 🗳 Contents 🗳 Individual Funds 🗳 Group Funds 🚮 🔇 🔪 🖂

Investment Objective

Aims to provide you with stable long-term inflation beating growth over medium to long-term and defend your capital against short-term capital shocks.

% to Fund

19.18

1.55

1.28

1.22

0.97

0.76

0.70 0.68 0.61

0.58 0.55 0.55

0.53 0.53 0.52

0.42

0.42

0.41 0.40 0.38

0.35

5 78 41.33

7.72

7.23 4.24

3.23 1.94

1.87

1.52

1.42

1.11

0.95 10.09

25.92 2.12

1.88

1 78

1.69

1.57

1 30 1.01

0.93 0.91

0.73 12.01 11.92 1.64

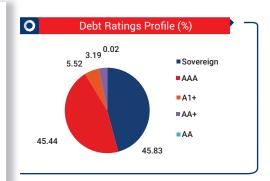
Portfolio

Date of Inception	- •	
14 th November 2006		
者 🛛 AUM (in Lakhs)	- <	
64,283.94		
	_	
₹ NAV		
32.5684		
😃 Fund Manager		
Equity : Rohit Agarwal Debt : Manoi Bharadwai		
Debt : Manoj Bharadwaj		
Benchmark Details	- •	
Equity - 37.5% (Nifty);		
Debt - 62.5% (Crisil Composite E	Bond)	
Modified Duration		
Debt & Money Market Instruments : 3.82		
Asset Allocation	- •	
Approved (%) Actual (%)	

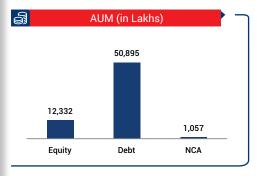
	Approved (%)	Actual (%)
Equity	00 - 75	19
Gsec / Debt	00 - 100	67
MMI / Others	00 - 40	14

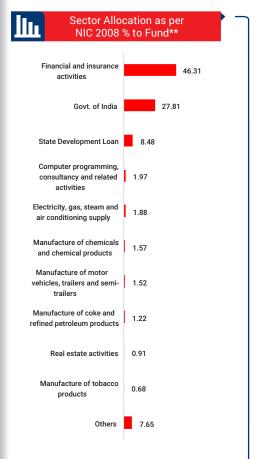
🔏 F	Performance Meter		
	Dynamic Floor Fund (%)	Benchmark (%)	
1 month	1.1	2.2	
3 months	1.6	2.7	
6 months	1.7	2.9	
1 year	0.4	2.0	
2 years	5.0	10.7	
3 years	1.4	9.7	
4 years	4.5	10.8	
5 years	3.3	8.8	
6 years	4.4	9.3	
7 years	5.5	9.5	
10 years	5.9	9.9	
Inception	7.7	9.0	
Past performance is not necessarily indicative of future performance			

H	oldings
Ec	quity
IC	ICI Bank Ltd.
In	fosys Ltd.
Re	eliance Industries Ltd
A	kis Bank Ltd.
St	ate Bank of India.
М	aruti Suzuki India Ltd
11	C Ltd.
М	ahindra & Mahindra Ltd
Ва	ajaj Finance Ltd
SI	BI ETF Nifty Bank
K	otak Banking ETF - Dividend Payout Option
н	DFC Bank Ltd.
Н	industan Unilever Ltd
La	arsen And Toubro Ltd.
U	traTech Cement Ltd.
IC	ICI Prudential Bank ETF Nifty Bank Index
	ata Consultancy Services Ltd.
	BI Life Insurance Company Ltd.
	narti Airtel Ltd.
	tan Industries Ltd
01	thers
G	Sec
7.	26% GOI - 22.08.2032
7.	10% GOI - 18.04.2029
7.	38% GOI - 20.06.2027
6.	54% GOI - 17.01.2032
8.	54% REC - 15.11.2028
7.	54% GOI - 23.05.2036
1.	44% INFLATION INDEX GS 2023
8.	64% MP SDL - 03.09.2033
6.	99% UP SDL - 27.10.2031
6.	45% REC - 07.01.2031
01	thers
_	orporate Debt
6.	99% IRFC - 04.06.2041
5.	78% HDFC - 25.11.2025
8.	56% REC - 29.11.2028
8.	55% HDFC - 27.03.2029
	25% Cholamandalam Invest and Fin co ltd - 1.02.2024
7.	85% PFC - 03.04.2028
5.	65% Bajaj Finance Ltd - 10.05.2024
	34% NHB - 07.08.2025
-	05% Embassy Office Parks REIT - 18.10.2026
	09% HDB Financial services Ltd - 17.04.2023
	thers
	MI
	CA



kotak life





INDIVIDUAL FUND KOTAK DYNAMIC BALANCED FUND

(ULIF-009-27/06/03-DYBALFND-107)

🖫 Market Outlook 🔓 Fund Performance 🗳 Contents 🔓 Individual Funds 🗳 Group Funds 🚮 < 🔪 🖂

kotak life

Investment Objective

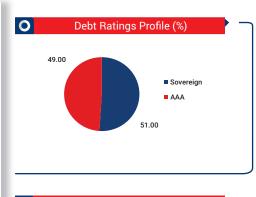
Aims for moderate growth by holding a diversified mix of equities and fixed interest instruments.

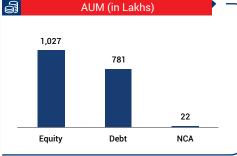
	Date of Inception
27 th June	2003
₹.	ALINA (in Lakha)
₹)	AUM (in Lakhs)
1,829.67	
₹	NAV
92.5168	
R	Fund Manager
Equity :	Hemant Kanawala
Debt :	Manoj Bharadwaj
Ē E	Benchmark Details
Equity - 6	50% (BSE 100);
Debt - 40	% (Crisil Composite Bond)
	Modified Duration
	lonev
Debt & N	nstruments: 1.37

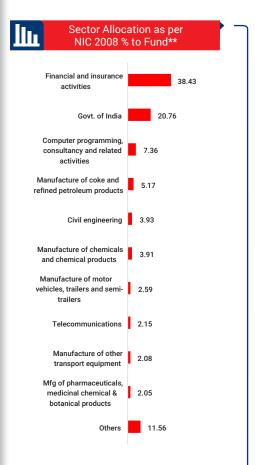
C	Asset Allocation		
	Approved (%)	Actual (%)	
Equity	30 - 60	56	
Gsec / Debt	20 - 70	31	
MMI / Others	00 - 40	13	

Performance Meter		
	Dynamic Balanced Fund (%)	Benchmark (%)
1 month	3.0	2.9
3 months	3.4	3.5
6 months	4.8	3.5
1 year	2.5	2.6
2 years	12.7	16.1
3 years	9.0	12.0
4 years	10.4	12.3
5 years	7.8	9.8
6 years	8.6	10.7
7 years	9.1	10.6
10 years	10.7	11.0
Inception	12.2	11.6
Past performance is not necessarily indicative of future performance		

Portfolio	
Holdings	% to Fund
Equity	56.14
ICICI Bank Ltd.	4.85
Reliance Industries Ltd	4.48
Infosys Ltd.	4.18
HDFC Bank Ltd.	4.02
Larsen And Toubro Ltd.	3.48
SBI ETF Nifty Bank	3.26
Tata Consultancy Services Ltd.	2.36
Bharti Airtel Ltd.	2.15
I T C Ltd.	1.96
Asian Paints Ltd	1.86
Kotak Banking ETF - Dividend Payout Option	1.83
Hindustan Unilever Ltd	1.82
	-
UltraTech Cement Ltd.	1.46
	1.33
Mahindra & Mahindra Ltd	1.31
Maruti Suzuki India Ltd	1.28
Housing Development Finance Corp. Ltd.	1.26
Axis Bank Ltd.	1.25
Bajaj Finance Ltd	1.09
Sun Pharmaceuticals Ltd	1.08
Others	9.82
G-Sec	21.76
6.18% GOI - 04.11.2024	18.80
1.44% INFLATION INDEX GS 2023	1.07
5.67% GOI - 17.12.2050	0.28
8.30% Fertilizer Co GOI - 07.12.23	0.11
6.97% GOI - 06.09.2026	0.10
8.72% TN SDL -19.09.2026	0.06
6.65% Fertilizer Co GOI - 29.01.23	0.05
8.44% RJ SDL - 27.06.2028	0.05
9.72% PN SDL - 28.08.2023	0.05
9.39% GJ SDL - 20.11.2023	0.04
Others	1.16
Corporate Debt	8.88
7.20% HDFC - 13.04.2023	4.35
8.56% REC - 29.11.2028	1.15
7.85% PFC - 03.04.2028	1.10
9.39% LIC Housing Finance - 23.08.2024 - P - 26.08.15	0.56
8.57% REC - 21.12.2024	0.56
10.08% IOT Utkal Energy Services Limited - 20.03.2026	0.35
10.08% IOT Utkal Energy Services Limited - 20.03.2025	0.28
10.08% IOT Utkal Energy Services Limited - 20.03.2024	0.28
10.08% IOT Utkal Energy Services Limited - 20.03.2023	0.14
10.08% IOT Utkal Energy Services Limited - 20.03.2027	0.12
MMI	12.02
NCA	1.19







INDIVIDUAL FUND

(ULIF-015-15/04/04-DYBNDFND-107)

🖺 Market Outlook 🔓 Fund Performance 🔓 Contents 🔓 Individual Funds 🔓 Group Funds 🚮 🔇 🔪 🖂

Investment Objective

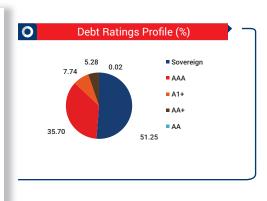
Aims to preserve capital and minimize downside risk, with investment in debt and government instruments.

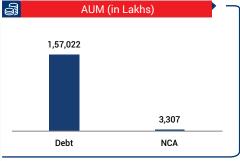
Date of Inception
15 th April 2004
AUM (in Lakhs)
1,60,329.70
₹ NAV
41.9379
Eund Manager
Fund Manager Debt : Manoj Bharadwaj
Debt : Manoj Bharadwaj
Debt : Manoj Bharadwaj Debt : Manoj Bharadwaj Image: Debt - 100% (Crisil Composite Bond)

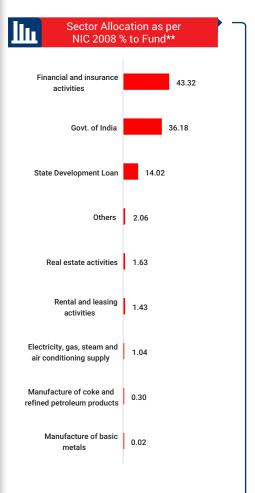
G	Asset Allocation	
	Approved (%)	Actual (%)
Gsec	00 - 75	56
Debt	25 - 100	30
MMI / Others	00 - 40	14

Performance Meter		
	Dynamic Bond Fund (%)	Benchmark (%)
1 month	0.2	0.2
3 months	0.8	1.2
6 months	0.9	1.2
1 year	0.4	1.4
2 years	1.8	2.6
3 years	5.0	5.7
4 years	7.5	7.6
5 years	6.1	6.4
6 years	6.1	6.5
7 years	6.9	7.2
10 years	7.6	7.8
Inception	8.0	6.7
Past performance is not necessarily indicative of future performance		

📄 Portfolio	
Holdings	% to Fund
G-Sec	55.56
7.26% GOI - 22.08.2032	9.98
6.54% GOI - 17.01.2032	6.94
7.38% GOI - 20.06.2027	6.51
7.10% GOI - 18.04.2029	4.97
6.24% MH SDL - 11.08.2026	2.76
7.54% GOI - 23.05.2036	2.40
8.54% REC - 15.11.2028	1.95
8.64% MP SDL - 03.09.2033	1.65
6.45% REC - 07.01.2031	1.65
7.08% MP SDL - 09.03.2029	1.31
Others	15.42
Corporate Debt	30.37
7.38% Cholamandalam Invest and Fin co Ltd - 31.07.2024	2.27
5.78% HDFC - 25.11.2025	1.80
8.55% HDFC - 27.03.2029	1.68
7.05% Embassy Office Parks REIT - 18.10.2026	1.63
7.34% NHB - 07.08.2025	1.61
8.56% REC - 29.11.2028	1.55
6.25% Cholamandalam Invest and Fin co ltd - 21.02.2024	1.46
5.65% Bajaj Finance Ltd - 10.05.2024	1.41
7.09% HDB Financial services Ltd - 17.04.2023	1.41
5.10% Sundaram Finance - 01.12.2023	1.39
Others	14.17
MMI	12.00
NCA	2.06









INDIVIDUAL FUND KOTAK DYNAMIC GILT FUND

(ULIF-006-27/06/03-DYGLTFND-107)

🖺 Market Outlook 🔓 Fund Performance 🔓 Contents 🔓 Individual Funds 🔓 Group Funds 🚮 🔇 🔪 🖂

Investment Objective

Aims to preserve your capital and minimize your downside risk, with investment in debt and government instruments.

🛗 Date of Inception	ר ו
27 th June 2003	
AUM (in Lakhs)	ך 🕇
20,580.89	
₹ NAV	ך
38.4905	
Hund Manager	ך 🕇
Debt : Manoj Bharadwaj	
Benchmark Details	
Debt - 100% (IBEX)	

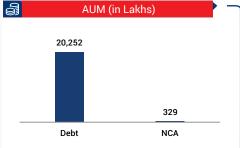
	Modified Duration		
Debt	& Money		
Mark	et Instruments :	4.44	

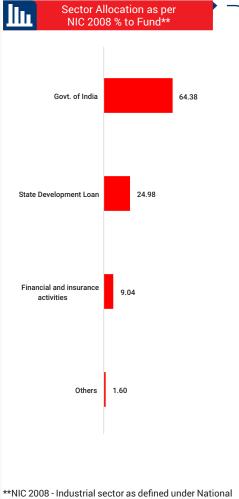
C	Asset Allocation		
	Approved (%)	Actual (%)	
Gsec	80 - 100	89	
MMI / Others	00 - 40	11	

Performance Meter		
	Dynamic Gilt Fund (%)	Benchmark (%)
1 month	0.2	0.3
3 months	0.9	1.1
6 months	1.0	1.5
1 year	0.6	1.3
2 years	1.7	2.4
3 years	4.6	5.3
4 years	7.2	7.4
5 years	6.1	6.7
6 years	6.0	6.6
7 years	6.9	7.4
10 years	7.7	8.1
Inception	7.2	7.4
Past performance is not necessarily indicative of future performance		

Portfolio	
Holdings	% to Fund
G-Sec	89.37
7.38% GOI - 20.06.2027	14.20
7.10% GOI - 18.04.2029	13.19
7.26% GOI - 22.08.2032	8.30
6.54% GOI - 17.01.2032	5.77
7.17% GOI - 08.01.2028	4.24
7.08% MP SDL - 09.03.2029	3.67
6.24% MH SDL - 11.08.2026	3.56
6.84% GOI - 19.12.2022	3.16
7.54% GOI - 23.05.2036	2.40
GOI FRB - 22.09.2033	2.39
Others	28.48
MMI	9.04
NCA	1.60







INDIVIDUAL FUND KOTAK DYNAMIC FLOATING RATE FUND

(ULIF-020-07/12/04-DYFLTRFND-107)

🖺 Market Outlook 🔓 Fund Performance 🔓 Contents 🔓 Individual Funds 🔓 Group Funds 🚮 🔇 🔪 🖂



Investment Objective

Aims to preserve capital and minimize downside risk, with investment in debt and government instruments.

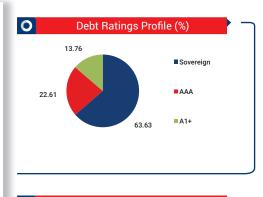
		_
	Date of Inception	ר '
07 th Dece	ember 2004	J
Č	AUM (in Lakhs)	ר 🖊
2,200.31		J
₹	NAV	ר 🖊
32.3678		J
ж	Fund Manager	ר 🗖
Debt :	Manoj Bharadwaj	
<u>ସ</u> ିତ	Benchmark Details	
Dobt - 10	0% (CRISIL Liquid)	-
		_
e	Modified Duration	

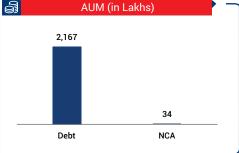
\bigcirc	Modified Dura	tion
Debt	& Money	
Mark	et Instruments :	0.43

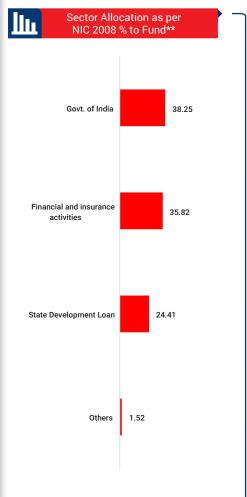
C	Asset Allocation		
	Approved (%)	Actual (%)	
Gsec	00 - 75	27	
Debt	25 - 100	36	
MMI / Others	00 - 40	37	

Performance Meter		
	Dynamic Floating Rate Fund (%)	Benchmark (%)
1 month	0.3	0.5
3 months	1.1	1.5
6 months	1.4	2.6
1 year	2.3	4.6
2 years	2.7	4.1
3 years	3.8	4.4
4 years	5.0	5.1
5 years	4.7	5.5
6 years	5.0	5.7
7 years	5.4	6.0
10 years	6.7	6.8
Inception	6.8	6.7
Past performance is not necessarily indicative of future performance		

Portfolio	
Holdings	% to Fund
G-Sec	26.82
9.37% MAH SDL - 04.12.2023	10.88
7.20% MH SDL -09.08.2027	3.12
8.84% PN SDL - 11.06.2024	2.38
8.51% PN SDL - 10.04.2023	2.06
8.92% RJ SDL - 21.11.2022	1.73
9.65% TN SDL - 12.03.2024	1.70
8.30% Fertilizer Co GOI - 07.12.23	1.52
6.13% GOI - 04.06.2028	0.89
8.68% GJ SDL - 06.02.2023	0.80
8.14% TN SDL - 27.05.2025	0.67
Others	1.07
Corporate Debt	35.84
GOI FRB - 07.11.2024	29.48
GOI FRB - 22.09.2033	6.35
MMI	35.82
NCA	1.52







INDIVIDUAL FUND KOTAK GUARANTEED GROWTH FUND

(ULIF-013-27/06/03-GRTGWTFND-107)

🚡 Market Outlook 🔓 Fund Performance 🔓 Contents 🔓 Individual Funds 🔓 Group Funds 🚮 < 🔪 🖂

Investment Objective

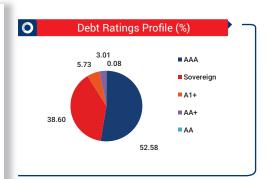
Aims for a high level of capital growth by holding a significant portion in large sized company equities.

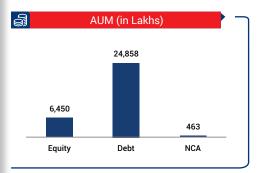
!!!	Date of Inception	on 🕨 –
27 th June		
₹	AUM (in Lakhs	5)
31,769.95	5	
₹	NAV	-
69.8560		
<u></u>	Fund Manage	r 🔁 –
Equity : Debt :	Rohit Agarwal Manoj Bharady	waj
<u>Ф</u> В	enchmark Deta	ails 🔁 🗖
	0% (BSE 100); % (Crisil Compos	ite Bond)
	/odified Durati	on -
Debt & M Market In	oney struments :	2.96
G	Asset Allocatio	on 💦

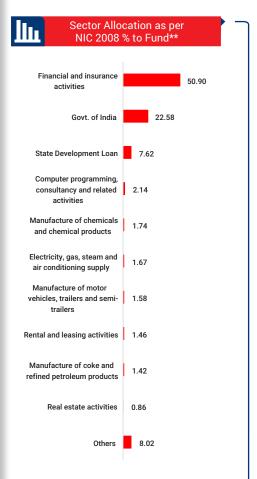
Asset Allocation			
	Approved (%)	Actual (%)	
Equity	00 - 80	20	
Gsec / Debt	20 - 60	59	
MMI / Others	00 - 40	21	

Performance Meter		
	Guaranteed Growth Fund (%)	Benchmark (%)
1 month	1.2	2.0
3 months	1.8	2.8
6 months	2.2	2.8
1 year	1.6	2.3
2 years	5.8	11.5
3 years	-0.7	10.1
4 years	2.9	10.9
5 years	1.8	8.8
6 years	3.6	9.4
7 years	4.8	9.6
10 years	7.0	10.1
Inception	10.6	10.9
Past performance is not necessarily indicative of future performance		

Dortfolio	0/ A : E
Holdings	% to Fun 20.30
ICICI Bank Ltd.	1.63
Infosys Ltd.	1.32
Reliance Industries Ltd	1.27
Axis Bank Ltd.	1.08
State Bank of India.	0.81
Maruti Suzuki India Ltd	0.80
ITCLtd.	0.72
Kotak Banking ETF - Dividend Payout Option	0.60
SBI ETF Nifty Bank	0.59
Larsen And Toubro Ltd.	0.56
Hindustan Unilever Ltd	0.56
Mahindra & Mahindra Ltd	0.55
Bajaj Finance Ltd	0.55
HDFC Bank Ltd.	0.53
SBI Life Insurance Company Ltd.	0.50
UltraTech Cement Ltd.	0.45
ICICI Prudential Bank ETF Nifty Bank Index	0.43
Tata Consultancy Services Ltd.	0.43
S R F Ltd.	0.40
Bharti Airtel Ltd.	0.39
Others	6.13
G-Sec	36.37
1.44% INFLATION INDEX GS 2023	4.41
7.26% GOI - 22.08.2032	4.39
6.54% GOI - 17.01.2032	3.02
7.38% GOI - 20.06.2027	3.01
7.10% GOI - 18.04.2029	1.97
6.85% NABARD - 21.03.2031	1.84
8.54% REC - 15.11.2028	1.65
7.88% GOI - 19.03.2030	1.55
7.54% GOI - 23.05.2036	1.45
6.24% MH SDL - 11.08.2026	1.24
Others	11.85
Corporate Debt	22.70
8.56% REC - 29.11.2028	1.81
8.55% HDFC - 27.03.2029 7.38% Cholamandalam Invest and Fin co Ltd -	1.70
31.07.2024	1.24
7.85% PFC - 03.04.2028	1.17
5.65% Bajaj Finance Ltd - 10.05.2024	0.91
7.05% Embassy Office Parks REIT - 18.10.2026	0.86
7.25% HDFC - 17.06.2030	0.78
7.50% Sundaram Finance - 07.11.2022	0.76
5.78% HDFC - 25.11.2025	0.75
7.34% NHB - 07.08.2025	0.75
Others	11.97
MMI	19.17







INDIVIDUAL FUND KOTAK GUARANTEED BALANCED FUND

(ULIF-010-27/06/03-GRTBALFND-107)

🖫 Market Outlook 🔓 Fund Performance 🗳 Contents 🔓 Individual Funds 🗳 Group Funds 🚮 < 🔪 🖂



Investment Objective

Aims for moderate growth by holding a diversified mix of equities and fixed interest instruments.

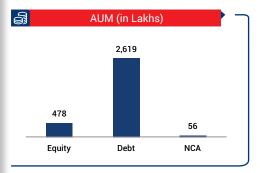
	Date of Ince	ption
27 th Ju	ne 2003	
2	AUM (in La	khs)
3,153.4	2	
-	NAV	
٦		
63.068	7	
Щ	Fund Mana	ager
Equity Debt :	: Rohit Agar Manoj Bha	
ন্ট	Benchmark I	Details
, ,	- 30% (BSE 100)	
Debt - 7	70% (Crisil Com	posite Bond)
\bigcirc	Markenton	
	Modified Du	ration
	Money Instruments :	3.24
G	Asset Alloc	ation
	Approved (%)	Actual (%)


<u> </u>		
	Approved (%)	Actual (%)
Equity	00 - 60	15
Gsec / Debt	20 - 70	67
MMI / Others	00 - 40	18

Performance Meter		
	Guaranteed Balanced Fund (%)	Benchmark (%)
1 month	1.0	1.6
3 months	1.5	2.4
6 months	1.8	2.4
1 year	1.5	2.2
2 years	5.2	9.3
3 years	0.6	9.0
4 years	4.0	10.1
5 years	2.9	8.3
6 years	4.3	8.8
7 years	5.4	9.1
10 years	7.3	9.6
Inception	10.0	9.9
Past performance is not necessarily indicative of future performance		

Holdings % to Fund Equity 15.16 ICICI Bank Ltd. 1.23 Infosys Ltd. 1.02 Reliance Industries Ltd 0.94 Axis Bank Ltd. 0.77 Maruti Suzuki India Ltd 0.56 State Bank of India. 0.56 I T C Ltd. 0.54 Bajaj Finance Ltd 0.44 Kotak Banking ETF - Dividend Payout Option 0.43 HIndustan Unilever Ltd 0.43 Hindustan Unilever Ltd 0.41 UltraTech Cement Ltd. 0.33 SBI Life Insurance Company Ltd. 0.31 S F Ltd. 0.26 Others 4.64 Gese 35.79 7.26% GOI - 22.08.2032 7.78 8.54% REC - 15.11.2028 3.32 1.44% INFLATION INDEX GS 2023 1.98 7.38% GOI - 20.06.2027 1.44 7.54% GOI - 17.01.2032 1.02 6.54% REC - 15.11.2028 2.33 8.54% REC - 15.11.2028 3.32 1.44% INFLATION INDEX GS 2023 1.98	Portfolio	
Equity 15.16 ICICI Bank Ltd. 1.23 Infosys Ltd. 1.02 Reliance Industries Ltd 0.94 Axis Bank Ltd. 0.77 Maruti Suzuki India Ltd 0.56 State Bank of India. 0.56 I T C Ltd. 0.54 Bajaj Finance Ltd 0.44 SBI ETF Nifty Bank 0.44 Kotak Banking ETF - Dividend Payout Option 0.43 HIDEC Bank Ltd. 0.43 Hindustan Unilever Ltd 0.43 Larsen And Toubro Ltd. 0.41 UltraTech Cement Ltd. 0.33 ICICI Prudential Bank ETF Nifty Bank Index 0.33 SBI Life Insurance Company Ltd. 0.31 S F Ltd. 0.26 Others 4.64 G-See 35.79 7.26% GOI - 22.08.2032 7.78 8.54% REC - 15.11.2028 3.32 1.44% INFLATION INDEX GS 2023 1.98 7.38% GOI - 23.05.2036 1.32 7.10% GOI - 18.04.2029 1.20 6.45% REC - 07.01.2031 1.48	Holdings	% to Fund
Infosys Ltd.1.02Reliance Industries Ltd0.94Axis Bank Ltd.0.77Maruti Suzuki India Ltd0.56State Bank of India.0.56I T C Ltd.0.54Bajaj Finance Ltd0.44SBI ETF Nifty Bank0.44Kotak Banking ETF - Dividend Payout Option0.43HDFC Bank Ltd.0.41UltraTech Cement Ltd.0.33ICICI Prudential Bank ETF Nifty Bank Index0.33SBI Life Insurance Company Ltd.0.33SBI Life Insurance Company Ltd.0.31S R F Ltd.0.26Others4.64G-Sec35.797.26% GOI - 22.08.20327.788.54% REC - 15.11.20283.321.44% INFLATION INDEX GS 20231.017.38% GOI - 20.06.20271.447.38% GOI - 20.06.20271.447.45% GOI - 17.01.20321.028.64% MP SDL - 03.09.20331.01Others31.407.25% HDFC - 17.06.20302.718.55% HDFC - 27.03.20292.307.65% OFT - 27.03.20292.307.65% OFT - 03.04.20281.927.09% HDB Financial services Ltd - 17.04.20231.5610.08% IOT Utkal Energy Services Limited -1.260.03.20251.411.259.39% LIC Housing Finance - 23.08.2024 - P -0.9726.08.150.9726.08.15	Equity	15.16
Reliance Industries Ltd 0.94 Axis Bank Ltd. 0.77 Maruti Suzuki India Ltd 0.56 State Bank of India. 0.56 IT C Ltd. 0.54 Bajaj Finance Ltd 0.46 Mahindra & Mahindra Ltd 0.43 SBI ETF Nifty Bank 0.44 Kotak Banking ETF - Dividend Payout Option 0.43 Hindustan Unilever Ltd 0.42 Larsen And Toubro Ltd. 0.31 ICICI Prudential Bank ETF Nifty Bank Index 0.33 SI Life Insurance Company Ltd. 0.31 ST ata Consultancy Services Ltd. 0.26 Others 4.64 Gese 35.79 7.26% GOI - 22.08.2032 7.78 8.54% REC - 15.11.2028 3.32 1.44% INFLATION INDEX GS 2023 1.98 7.43% NABARD - 31.01.2030 1.58 6.45% REC - 07.01.2031 1.44 7.38% GOI - 22.08.2032 1.01 0.54% GOI - 17.06.2030 2.71 8.54% REC - 15.11.2028 3.32 7.14% GOI - 17.06.2030 2.71	ICICI Bank Ltd.	1.23
Axis Bank Ltd. 0.77 Maruti Suzuki India Ltd 0.56 State Bank of India. 0.56 I T C Ltd. 0.54 Bajaj Finance Ltd 0.46 Mahindra & Mahindra Ltd 0.43 SBI ETF Nifty Bank 0.43 Kotak Banking ETF - Dividend Payout Option 0.43 Hindustan Unilever Ltd 0.42 Larsen And Toubro Ltd. 0.31 ICI CI Prudential Bank ETF Nifty Bank Index 0.33 ISI Life Insurance Company Ltd. 0.33 SBI Life Insurance Company Ltd. 0.31 S R F Ltd. 0.26 Others 4.64 Gese 3.579 7.26% GOI - 22.08.2032 7.78 8.54% REC - 15.11.2028 3.32 1.44% INFLATION INDEX GS 2023 1.98 7.43% NABARD - 31.01.2030 1.58 6.45% REC - 07.01.2031 1.44 7.38% GOI - 22.08.2032 1.01 0.01 0.01 0.54% GOI - 17.06.2030 2.71 8.54% REC - 07.01.2031 1.41 0.030 <t< td=""><td>Infosys Ltd.</td><td>1.02</td></t<>	Infosys Ltd.	1.02
Maruti Suzuki India Ltd 0.56 State Bank of India. 0.56 I T C Ltd. 0.54 Bajaj Finance Ltd 0.46 Mahindra & Mahindra Ltd 0.44 SBI ETF Nifty Bank 0.44 Kotak Banking ETF - Dividend Payout Option 0.43 HIDFC Bank Ltd. 0.43 Hindustan Unilever Ltd 0.41 UltraTech Cement Ltd. 0.33 ICICI Prudential Bank ETF Nifty Bank Index 0.33 SBI Life Insurance Company Ltd. 0.31 S F Ltd. 0.26 Others 4.64 G-Sec 35.79 7.26% GOI - 22.08.2032 7.78 8.54% REC - 15.11.2028 3.32 1.44% INFLATION INDEX GS 2023 1.98 7.43% NABARD - 31.01.2030 1.58 6.45% REC - 07.01.2031 1.44 7.38% GOI - 20.06.2027 1.44 7.38% GOI - 17.01.2032 1.00 6.45% REC - 29.11.2028 2.33 8.56% REC - 29.11.2028 2.33 8.55% HDFC - 17.06.2030 2.71 8.56% REC - 2	Reliance Industries Ltd	0.94
State Bank of India. 0.56 I T C Ltd. 0.54 Bajaj Finance Ltd 0.46 Mahindra & Mahindra Ltd 0.44 SBI ETF Nifty Bank 0.44 Kotak Banking ETF - Dividend Payout Option 0.43 HIDFC Bank Ltd. 0.43 Hindustan Unilever Ltd 0.42 Larsen And Toubro Ltd. 0.41 UltraTech Cement Ltd. 0.33 SIE IFF Instry Bank Index 0.33 SBI Life Insurance Company Ltd. 0.31 S R F Ltd. 0.26 Others 4.64 G-Sec 35.79 7.26% GOI - 22.08.2032 7.78 8.54% REC - 15.11.2028 3.32 1.44% INFLATION INDEX GS 2023 1.98 7.43% NABARD - 31.01.2030 1.58 6.45% REC - 07.01.2031 1.44 7.38% GOI - 20.06.2027 1.44 7.38% GOI - 17.01.2032 1.01 Others 31.40 7.25% HDFC - 17.06.2030 2.71 8.56% REC - 29.11.2028 2.33 8.55% HDFC - 17.06.2030 2.7	Axis Bank Ltd.	0.77
I C Ltd. 0.54 Bajaj Finance Ltd 0.46 Mahindra & Mahindra Ltd 0.44 SBI ETF Nifty Bank 0.44 Kotak Banking ETF - Dividend Payout Option 0.43 HDFC Bank Ltd. 0.43 Hindustan Unilever Ltd 0.41 UltraTech Cement Ltd. 0.33 ICICI Prudential Bank ETF Nifty Bank Index 0.33 SBI Life Insurance Company Ltd. 0.31 S R F Ltd. 0.26 Others 4.64 G-Sec 35.79 7.26% GOI - 22.08.2032 7.78 8.54% REC - 15.11.2028 3.32 1.44% INFLATION INDEX GS 2023 1.98 7.43% NABARD - 31.01.2030 1.58 6.45% REC - 07.01.2031 1.44 7.38% GOI - 22.06.2027 1.44 7.10% GOI - 18.04.2029 1.02 6.54% GOI - 27.03.2023 1.01 0thers 31.40 7.25% HDFC - 17.06.2030 2.71 8.56% REC - 29.11.2028 2.33 8.55% HDFC - 27.03.2029 2.30 7.85% OFFC - 03.04.2028 1.92 7.95% HDF FC - 17.06.2030	Maruti Suzuki India Ltd	0.56
Bajaj Finance Ltd 0.46 Mahindra & Mahindra Ltd 0.44 SBI ETF Nifty Bank 0.43 HDFC Bank Ltd. 0.43 Hindustan Unilever Ltd 0.42 Larsen And Toubro Ltd. 0.41 UltraTech Cement Ltd. 0.33 ICICI Prudential Bank ETF Nifty Bank Index 0.33 SBI Life Insurance Company Ltd. 0.31 S R F Ltd. 0.26 Others 4.64 G-Sec 35.79 7.26% GOI - 22.08.2032 7.78 8.54% REC - 15.11.2028 3.32 1.44% INFLATION INDEX GS 2023 1.98 7.43% NABARD - 31.01.2030 1.58 6.45% REC - 07.01.2031 1.44 7.38% GOI - 22.06.2027 1.44 7.38% GOI - 17.01.2032 1.02 8.64% MP SDL - 03.09.2033 1.01 Others 31.40 7.25% HDFC - 17.06.2030 2.71 8.56% REC - 29.11.2028 2.33 8.55% HDFC - 27.03.2029 2.30 7.85% OFFC - 03.04.2028 1.92 7.09% HDB Financial services	State Bank of India.	0.56
Bajaj Finance Ltd 0.46 Mahindra & Mahindra Ltd 0.44 SBI ETF Nifty Bank 0.43 HDFC Bank Ltd. 0.43 Hindustan Unilever Ltd 0.42 Larsen And Toubro Ltd. 0.41 UltraTech Cement Ltd. 0.33 ICICI Prudential Bank ETF Nifty Bank Index 0.33 SBI Life Insurance Company Ltd. 0.31 S R F Ltd. 0.26 Others 4.64 G-Sec 35.79 7.26% GOI - 22.08.2032 7.78 8.54% REC - 15.11.2028 3.32 1.44% INFLATION INDEX GS 2023 1.98 7.43% NABARD - 31.01.2030 1.58 6.45% REC - 07.01.2031 1.44 7.38% GOI - 22.06.2027 1.44 7.38% GOI - 17.01.2032 1.02 8.64% MP SDL - 03.09.2033 1.01 Others 31.40 7.25% HDFC - 17.06.2030 2.71 8.56% REC - 29.11.2028 2.33 8.55% HDFC - 27.03.2029 2.30 7.85% OFFC - 03.04.2028 1.92 7.09% HDB Financial services	I T C Ltd.	0.54
Mahindra & Mahindra Ltd 0.44 SBI ETF Nifty Bank 0.44 Kotak Banking ETF - Dividend Payout Option 0.43 HDFC Bank Ltd. 0.43 Hindustan Unilever Ltd 0.42 Larsen And Toubro Ltd. 0.41 UltraTech Cement Ltd. 0.33 ICICI Prudential Bank ETF Nifty Bank Index 0.33 SBI Life Insurance Company Ltd. 0.31 S R F Ltd. 0.26 Others 4.64 G-Sec 35.79 7.26% GOI - 22.08.2032 7.78 8.54% REC - 15.11.2028 3.32 1.44% INFLATION INDEX GS 2023 1.98 7.43% NABARD - 31.01.2030 1.58 6.45% REC - 07.01.2031 1.48 7.38% GOI - 22.06.2027 1.44 7.54% GOI - 17.01.2032 1.02 8.64% MP SDL - 03.09.2033 1.01 Others 31.40 7.25% HDFC - 17.06.2030 2.71 8.56% REC - 29.11.2028 2.33 8.55% HDFC - 27.03.2029 2.30 7.85% PFC - 03.04.2028 1.92 <td< td=""><td></td><td></td></td<>		
SBI ETF Nifty Bank 0.44 Kotak Banking ETF - Dividend Payout Option 0.43 HDFC Bank Ltd. 0.43 Hindustan Unilever Ltd 0.42 Larsen And Toubro Ltd. 0.41 UltraTech Cement Ltd. 0.33 ICICI Prudential Bank ETF Nifty Bank Index 0.33 SBI Life Insurance Company Ltd. 0.31 Tata Consultancy Services Ltd. 0.26 Others 4.64 G-Sec 35.79 7.26% GOI - 22.08.2032 7.78 8.54% REC - 15.11.2028 3.32 1.44% INFLATION INDEX GS 2023 1.98 7.43% NABARD - 31.01.2030 1.58 6.45% REC - 07.01.2031 1.48 7.38% GOI - 20.06.2027 1.44 7.54% GOI - 17.01.2032 1.01 00thers 1.01 0thers 1.01 0thers 1.01 0thers 1.02 8.64% MP SDL - 03.09.2033 1.01 0thers 31.40 7.25% HDFC - 17.06.2030 2.71 8.56% REC - 29.11.2028 2.33 </td <td></td> <td>0.44</td>		0.44
Kotak Banking ETF - Dividend Payout Option 0.43 HDFC Bank Ltd. 0.43 Hindustan Unilever Ltd 0.42 Larsen And Toubro Ltd. 0.41 UltraTech Cement Ltd. 0.33 ICICI Prudential Bank ETF Nifty Bank Index 0.33 SBI Life Insurance Company Ltd. 0.31 Tata Consultancy Services Ltd. 0.32 Bharti Airtel Ltd. 0.31 S R F Ltd. 0.26 Others 4.64 G-Sec 35.79 7.26% GOI - 22.08.2032 7.78 8.54% REC - 15.11.2028 3.32 1.44% INFLATION INDEX GS 2023 1.98 7.43% NABARD - 31.01.2030 1.58 6.45% REC - 07.01.2031 1.44 7.38% GOI - 20.06.2027 1.44 7.38% GOI - 17.01.2032 1.02 8.64% MP SDL - 03.09.2033 1.01 Others 31.40 7.25% HDFC - 17.06.2030 2.71 8.56% REC - 29.11.2028 2.33 8.55% HDFC - 27.03.2029 2.30 7.85% PFC - 03.04.2028 1.92		-
HDFC Bank Ltd. 0.43 Hindustan Unilever Ltd 0.42 Larsen And Toubro Ltd. 0.41 UltraTech Cement Ltd. 0.33 ICICI Prudential Bank ETF Nifty Bank Index 0.33 SBI Life Insurance Company Ltd. 0.32 Bharti Airtel Ltd. 0.31 S R F Ltd. 0.26 Others 4.64 G-Sec 35.79 7.26% GOI - 22.08.2032 7.78 8.54% REC - 15.11.2028 3.32 1.44% INFLATION INDEX GS 2023 1.98 7.43% NABARD - 31.01.2030 1.58 6.45% REC - 07.01.2031 1.44 7.54% GOI - 23.05.2036 1.32 7.10% GOI - 18.04.2029 1.20 6.54% REC - 17.01.2032 1.02 8.64% MP SDL - 03.09.2033 1.01 Others 31.40 7.25% HDFC - 17.06.2030 2.71 8.55% HDFC - 27.03.2029 2.30 7.85% PFC - 03.04.2028 1.92 7.09% HDB Financial services Ltd - 17.04.2023 1.59 10.08% IOT Utkal Energy Services Limited - 20.03.2024 1.26 <td></td> <td></td>		
Hindustan Unilever Ltd 0.42 Larsen And Toubro Ltd. 0.41 UltraTech Cement Ltd. 0.33 ICICI Prudential Bank ETF Nifty Bank Index 0.33 SBI Life Insurance Company Ltd. 0.33 Tata Consultancy Services Ltd. 0.31 S R F Ltd. 0.26 Others 4.64 G-Sec 35.79 7.26% GOI - 22.08.2032 7.78 8.54% REC - 15.11.2028 3.32 1.44% INFLATION INDEX GS 2023 1.98 7.43% NABARD - 31.01.2030 1.58 6.45% REC - 07.01.2031 1.44 7.38% GOI - 22.05.2036 1.32 7.10% GOI - 18.04.2029 1.20 6.54% GOI - 17.01.2032 1.02 8.64% MP SDL - 03.09.2033 1.01 Others 31.40 7.25% HDFC - 17.06.2030 2.71 8.55% HDFC - 27.03.2029 2.30 7.85% PFC - 03.04.2028 1.92 7.09% HDB Financial services Limited - 2.0.03.2024 1.56 10.08% IOT Utkal Energy Services Limited - 2.0.03.2025 1.26 7.38% Cholamandalam Invest		
Larsen And Toubro Ltd. 0.41 UltraTech Cement Ltd. 0.33 ICICI Prudential Bank ETF Nifty Bank Index 0.33 SBI Life Insurance Company Ltd. 0.33 Tata Consultancy Services Ltd. 0.32 Bharti Airtel Ltd. 0.31 S R F Ltd. 0.26 Others 4.64 G-Sec 35.79 7.26% GOI - 22.08.2032 7.78 8.54% REC - 15.11.2028 3.32 1.44% INFLATION INDEX GS 2023 1.98 7.43% NABARD - 31.01.2030 1.58 6.45% REC - 07.01.2031 1.44 7.38% GOI - 20.06.2027 1.44 7.38% GOI - 20.06.2027 1.44 7.54% GOI - 17.01.2032 1.02 8.64% MP SDL - 03.09.2033 1.01 Others 31.40 7.25% HDFC - 17.06.2030 2.71 8.56% REC - 29.11.2028 2.33 8.55% HDFC - 27.03.2029 2.30 7.85% PFC - 03.04.2028 1.92 7.09% HDB Financial services Limited - 20.03.2024 1.56 10.08% IOT Utkal Energy Services Limited - 20.03.2025		
UltraTech Cement Ltd. 0.33 ICICI Prudential Bank ETF Nifty Bank Index 0.33 SBI Life Insurance Company Ltd. 0.33 Tata Consultancy Services Ltd. 0.32 Bharti Airtel Ltd. 0.31 S R F Ltd. 0.26 Others 4.64 G-Sec 35.79 7.26% GOI - 22.08.2032 7.78 8.54% REC - 15.11.2028 3.32 1.44% INFLATION INDEX GS 2023 1.98 7.43% NABARD - 31.01.2030 1.58 6.45% REC - 07.01.2031 1.44 7.38% GOI - 20.06.2027 1.44 7.38% GOI - 23.05.2036 1.32 7.10% GOI - 18.04.2029 1.02 8.64% MP SDL - 03.09.2033 1.01 Others 13.64 Corporate Debt 31.40 7.25% HDFC - 17.06.2030 2.71 8.56% REC - 29.11.2028 2.33 8.55% HDFC - 27.03.2029 2.30 7.85% PFC - 03.04.2028 1.92 7.09% HDB Financial services Limited - 1.56 10.08% IOT Utkal Energy Services Limited - 1.26 <td></td> <td>-</td>		-
ICICI Prudential Bank ETF Nifty Bank Index 0.33 SBI Life Insurance Company Ltd. 0.33 Tata Consultancy Services Ltd. 0.32 Bharti Airtel Ltd. 0.31 S R F Ltd. 0.26 Others 4.64 G-Sec 35.79 7.26% GOI - 22.08.2032 7.78 8.54% REC - 15.11.2028 3.32 1.44% INFLATION INDEX GS 2023 1.98 7.43% NABARD - 31.01.2030 1.58 6.45% REC - 07.01.2031 1.44 7.38% GOI - 20.06.2027 1.44 7.38% GOI - 20.06.2027 1.44 7.54% GOI - 18.04.2029 1.02 8.64% MP SDL - 03.09.2033 1.01 Others 13.64 Corporate Debt 31.40 7.25% HDFC - 17.06.2030 2.71 8.55% HDFC - 27.03.2029 2.30 7.85% PFC - 03.04.2028 1.92 7.09% HDB Financial services Ltd - 17.04.2023 1.59 10.08% IOT Utkal Energy Services Limited - 1.26 7.38% Cholamandalam Invest and Fin co Ltd - 1.25 9.39% LIC Housing Finance - 23.08.2024 - P - 0.97 20.08.15		
SBI Life Insurance Company Ltd. 0.33 Tata Consultancy Services Ltd. 0.32 Bharti Airtel Ltd. 0.31 S R F Ltd. 0.26 Others 4.64 G-Sec 35.79 7.26% GOI - 22.08.2032 7.78 8.54% REC - 15.11.2028 3.32 1.44% INFLATION INDEX GS 2023 1.98 7.43% NABARD - 31.01.2030 1.58 6.45% REC - 07.01.2031 1.44 7.54% GOI - 23.05.2036 1.32 7.10% GOI - 18.04.2029 1.20 6.54% GOI - 17.01.2032 1.02 8.64% MP SDL - 03.09.2033 1.01 Others 13.64 Corporate Debt 31.40 7.25% HDFC - 17.06.2030 2.71 8.56% REC - 29.11.2028 2.33 8.55% HDFC - 27.03.2029 2.30 7.85% PFC - 03.04.2028 1.92 7.09% HDB Financial services Limited - 1.56 10.08% IOT Utkal Energy Services Limited - 1.26 7.38% Cholamandalam Invest and Fin co Ltd - 1.25 9.39% LIC Housing Finance - 23.08.2024 - P - <t< td=""><td></td><td></td></t<>		
Tata Consultancy Services Ltd. 0.32 Bharti Airtel Ltd. 0.31 S R F Ltd. 0.26 Others 4.64 G-Sec 35.79 7.26% GOI - 22.08.2032 7.78 8.54% REC - 15.11.2028 3.32 1.44% INFLATION INDEX GS 2023 1.98 7.43% NABARD - 31.01.2030 1.58 6.45% REC - 07.01.2031 1.44 7.54% GOI - 23.05.2036 1.32 7.10% GOI - 18.04.2029 1.20 6.54% GOI - 17.01.2032 1.02 8.64% MP SDL - 03.09.2033 1.01 Others 13.64 Corporate Debt 31.40 7.25% HDFC - 17.06.2030 2.71 8.56% REC - 29.11.2028 2.33 8.55% HDFC - 27.03.2029 2.30 7.85% PFC - 03.04.2028 1.92 7.09% HDB Financial services Limited - 1.56 10.08% IOT Utkal Energy Services Limited - 1.26 7.38% Cholamandalam Invest and Fin co Ltd - 1.25 9.39% LIC Housing Finance - 23.08.2024 - P - 0.97 20.81.5 0.97		
Bharti Airtel Ltd. 0.31 S R F Ltd. 0.26 Others 4.64 G-Sec 35.79 7.26% GOI - 22.08.2032 7.78 8.54% REC - 15.11.2028 3.32 1.44% INFLATION INDEX GS 2023 1.98 7.43% NABARD - 31.01.2030 1.58 6.45% REC - 07.01.2031 1.44 7.38% GOI - 20.06.2027 1.44 7.54% GOI - 23.05.2036 1.32 7.10% GOI - 18.04.2029 1.02 8.64% MP SDL - 03.09.2033 1.01 Others 13.64 Corporate Debt 31.40 7.25% HDFC - 17.06.2030 2.71 8.56% REC - 29.11.2028 2.33 8.55% HDFC - 27.03.2029 2.30 7.85% PFC - 03.04.2028 1.92 7.09% HDB Financial services Limited - 20.03.2024 1.56 10.08% IOT Utkal Energy Services Limited - 20.03.2025 1.26 7.38% Cholamandalam Invest and Fin co Ltd - 31.07.2024 1.25 9.39% LIC Housing Finance - 23.08.2024 - P - 26.08.15 0.97 Others 14.12		
S R F Ltd. 0.26 Others 4.64 G-Sec 35.79 7.26% GOI - 22.08.2032 7.78 8.54% REC - 15.11.2028 3.32 1.44% INFLATION INDEX GS 2023 1.98 7.43% NABARD - 31.01.2030 1.58 6.45% REC - 07.01.2031 1.44 7.38% GOI - 20.06.2027 1.44 7.54% GOI - 23.05.2036 1.32 7.10% GOI - 18.04.2029 1.02 8.64% MP SDL - 03.09.2033 1.01 Others 13.64 Corporate Debt 31.40 7.25% HDFC - 17.06.2030 2.71 8.55% HDFC - 27.03.2029 2.30 7.85% PFC - 03.04.2028 1.92 7.09% HDB Financial services Limited - 1.56 10.08% IOT Utkal Energy Services Limited - 1.56 10.08% IOT Utkal Energy Services Limited - 1.26 7.38% Cholamandalam Invest and Fin co Ltd - 1.25 9.39% LIC Housing Finance - 23.08.2024 - P - 0.97 Others 14.12	· · · · · · · · · · · · · · · · · · ·	
Others 4.64 G-Sec 35.79 7.26% GOI - 22.08.2032 7.78 8.54% REC - 15.11.2028 3.32 1.44% INFLATION INDEX GS 2023 1.98 7.43% NABARD - 31.01.2030 1.58 6.45% REC - 07.01.2031 1.44 7.38% GOI - 20.06.2027 1.44 7.54% GOI - 23.05.2036 1.32 7.10% GOI - 18.04.2029 1.02 8.64% MP SDL - 03.09.2033 1.01 Others 13.64 Corporate Debt 31.40 7.25% HDFC - 17.06.2030 2.71 8.55% HDFC - 27.03.2029 2.30 7.85% PFC - 03.04.2028 1.92 7.09% HDB Financial services Ltd - 17.04.2023 1.59 10.08% IOT Utkal Energy Services Limited - 1.56 10.08% IOT Utkal Energy Services Limited - 1.26 7.38% Cholamandalam Invest and Fin co Ltd - 1.25 9.39% LIC Housing Finance - 23.08.2024 - P - 0.97 0thers 14.12		
G-Sec 35.79 7.26% GOI - 22.08.2032 7.78 8.54% REC - 15.11.2028 3.32 1.44% INFLATION INDEX GS 2023 1.98 7.43% NABARD - 31.01.2030 1.58 6.45% REC - 07.01.2031 1.48 7.38% GOI - 20.06.2027 1.44 7.54% GOI - 23.05.2036 1.32 7.10% GOI - 18.04.2029 1.02 8.64% MP SDL - 03.09.2033 1.01 Others 13.64 Corporate Debt 31.40 7.25% HDFC - 17.06.2030 2.71 8.56% REC - 29.11.2028 2.33 8.55% HDFC - 27.03.2029 2.30 7.85% PFC - 03.04.2028 1.92 7.09% HDB Financial services Ltd - 17.04.2023 1.59 10.08% IOT Utkal Energy Services Limited - 1.56 10.08% IOT Utkal Energy Services Limited - 1.26 7.38% Cholamandalam Invest and Fin co Ltd - 1.26 7.38% Cholamandalam Invest and Fin co Ltd - 1.25 9.39% LIC Housing Finance - 23.08.2024 - P - 0.97 Others 14.12		
7.26% GOI - 22.08.2032 7.78 8.54% REC - 15.11.2028 3.32 1.44% INFLATION INDEX GS 2023 1.98 7.43% NABARD - 31.01.2030 1.58 6.45% REC - 07.01.2031 1.48 7.38% GOI - 20.06.2027 1.44 7.54% GOI - 23.05.2036 1.32 7.10% GOI - 18.04.2029 1.02 8.64% MP SDL - 03.09.2033 1.01 Others 13.64 Corporate Debt 31.40 7.25% HDFC - 17.06.2030 2.71 8.56% REC - 29.11.2028 2.33 8.55% HDFC - 27.03.2029 2.30 7.85% PFC - 03.04.2028 1.92 7.09% HDB Financial services Ltd - 17.04.2023 1.59 10.08% IOT Utkal Energy Services Limited - 1.56 10.08% IOT Utkal Energy Services Limited - 1.26 7.38% Cholamandalam Invest and Fin co Ltd - 1.26 7.38% Cholamandalam Invest and Fin co Ltd - 1.25 9.39% LIC Housing Finance - 23.08.2024 - P - 0.97 Others 14.12		
8.54% REC - 15.11.2028 3.32 1.44% INFLATION INDEX GS 2023 1.98 7.43% NABARD - 31.01.2030 1.58 6.45% REC - 07.01.2031 1.48 7.38% GOI - 20.06.2027 1.44 7.54% GOI - 23.05.2036 1.32 7.10% GOI - 18.04.2029 1.20 6.54% GOI - 17.01.2032 1.02 8.64% MP SDL - 03.09.2033 1.01 Others 13.64 Corporate Debt 31.40 7.25% HDFC - 17.06.2030 2.71 8.56% REC - 29.11.2028 2.33 8.55% HDFC - 27.03.2029 2.30 7.85% PFC - 03.04.2028 1.92 7.09% HDB Financial services Limited - 1.56 10.08% IOT Utkal Energy Services Limited - 1.56 10.08% IOT Utkal Energy Services Limited - 1.26 7.38% Cholamandalam Invest and Fin co Ltd - 1.25 9.39% LIC Housing Finance - 23.08.2024 - P - 0.97 Others 14.12		
1.44% INFLATION INDEX GS 2023 1.98 7.43% NABARD - 31.01.2030 1.58 6.45% REC - 07.01.2031 1.48 7.38% GOI - 20.06.2027 1.44 7.54% GOI - 23.05.2036 1.32 7.10% GOI - 18.04.2029 1.20 6.54% GOI - 17.01.2032 1.02 8.64% MP SDL - 03.09.2033 1.01 Others 13.64 Corporate Debt 31.40 7.25% HDFC - 17.06.2030 2.71 8.56% REC - 29.11.2028 2.33 8.55% HDFC - 27.03.2029 2.30 7.85% PFC - 03.04.2028 1.92 7.09% HDB Financial services Limited - 1.56 10.08% IOT Utkal Energy Services Limited - 1.26 7.38% Cholamandalam Invest and Fin co Ltd - 1.26 7.38% Cholamandalam Invest and Fin co Ltd - 1.25 9.39% LIC Housing Finance - 23.08.2024 - P - 0.97 Others 14.12		
7.43% NABARD - 31.01.2030 1.58 6.45% REC - 07.01.2031 1.48 7.38% GOI - 20.06.2027 1.44 7.54% GOI - 23.05.2036 1.32 7.10% GOI - 18.04.2029 1.20 6.54% GOI - 17.01.2032 1.02 8.64% MP SDL - 03.09.2033 1.01 Others 13.64 Corporate Debt 31.40 7.25% HDFC - 17.06.2030 2.71 8.55% HDFC - 27.03.2029 2.30 7.85% PFC - 03.04.2028 1.92 7.09% HDB Financial services Ltd - 17.04.2023 1.59 10.08% IOT Utkal Energy Services Limited - 1.41 10.08% IOT Utkal Energy Services Limited - 1.26 7.38% Cholamandalam Invest and Fin co Ltd - 1.25 9.39% LIC Housing Finance - 23.08.2024 - P - 0.97 Others 14.12		
6.45% REC - 07.01.2031 1.48 7.38% GOI - 20.06.2027 1.44 7.54% GOI - 23.05.2036 1.32 7.10% GOI - 18.04.2029 1.20 6.54% GOI - 17.01.2032 1.02 8.64% MP SDL - 03.09.2033 1.01 Others 13.64 Corporate Debt 31.40 7.25% HDFC - 17.06.2030 2.71 8.56% REC - 29.11.2028 2.33 8.55% HDFC - 27.03.2029 2.30 7.85% PFC - 03.04.2028 1.92 7.09% HDB Financial services Ltd - 17.04.2023 1.59 10.08% IOT Utkal Energy Services Limited - 1.56 10.08% IOT Utkal Energy Services Limited - 1.26 7.38% Cholamandalam Invest and Fin co Ltd - 1.25 9.39% LIC Housing Finance - 23.08.2024 - P - 0.97 Others 14.12		
7.38% GOI - 20.06.2027 1.44 7.54% GOI - 23.05.2036 1.32 7.10% GOI - 18.04.2029 1.20 6.54% GOI - 17.01.2032 1.02 8.64% MP SDL - 03.09.2033 1.01 Others 13.64 Corporate Debt 31.40 7.25% HDFC - 17.06.2030 2.71 8.56% REC - 29.11.2028 2.33 8.55% HDFC - 27.03.2029 2.30 7.85% PFC - 03.04.2028 1.92 7.09% HDB Financial services Ltd - 17.04.2023 1.59 10.08% IOT Utkal Energy Services Limited - 1.56 10.08% IOT Utkal Energy Services Limited - 1.26 7.38% Cholamandalam Invest and Fin co Ltd - 1.25 9.39% LIC Housing Finance - 23.08.2024 - P - 0.97 Others 14.12		1.58
7.54% GOI - 23.05.2036 1.32 7.10% GOI - 18.04.2029 1.20 6.54% GOI - 17.01.2032 1.02 8.64% MP SDL - 03.09.2033 1.01 Others 13.64 Corporate Debt 31.40 7.25% HDFC - 17.06.2030 2.71 8.56% REC - 29.11.2028 2.33 8.55% HDFC - 17.03.2029 2.30 7.85% PFC - 03.04.2028 1.92 7.09% HDB Financial services Limited - 1.56 10.08% IOT Utkal Energy Services Limited - 1.56 10.08% IOT Utkal Energy Services Limited - 1.26 7.38% Cholamandalam Invest and Fin co Ltd - 1.25 9.39% LIC Housing Finance - 23.08.2024 - P - 0.97 20.08.15 0.97	6.45% REC - 07.01.2031	1.48
7.10% GOI - 18.04.2029 1.20 6.54% GOI - 17.01.2032 1.02 8.64% MP SDL - 03.09.2033 1.01 Others 13.64 Corporate Debt 31.40 7.25% HDFC - 17.06.2030 2.71 8.56% REC - 29.11.2028 2.33 8.55% HDFC - 27.03.2029 2.30 7.85% PFC - 03.04.2028 1.92 7.09% HDB Financial services Ltd - 17.04.2023 1.59 10.08% IOT Utkal Energy Services Limited - 1.56 10.08% IOT Utkal Energy Services Limited - 1.26 7.38% Cholamandalam Invest and Fin co Ltd - 1.25 9.39% LIC Housing Finance - 23.08.2024 - P - 0.97 Others 14.12	7.38% GOI - 20.06.2027	1.44
6.54% GOI - 17.01.2032 1.02 8.64% MP SDL - 03.09.2033 1.01 Others 13.64 Corporate Debt 31.40 7.25% HDFC - 17.06.2030 2.71 8.56% REC - 29.11.2028 2.33 8.55% HDFC - 27.03.2029 2.30 7.85% PFC - 03.04.2028 1.92 7.09% HDB Financial services Ltd - 17.04.2023 1.59 10.08% IOT Utkal Energy Services Limited - 1.56 10.08% IOT Utkal Energy Services Limited - 1.41 10.08% IOT Utkal Energy Services Limited - 1.26 7.38% Cholamandalam Invest and Fin co Ltd - 1.25 9.39% LIC Housing Finance - 23.08.2024 - P - 0.97 Others 14.12	7.54% GOI - 23.05.2036	1.32
8.64% MP SDL - 03.09.2033 1.01 Others 13.64 Corporate Debt 31.40 7.25% HDFC - 17.06.2030 2.71 8.56% REC - 29.11.2028 2.33 8.55% HDFC - 27.03.2029 2.30 7.85% PFC - 03.04.2028 1.92 7.09% HDB Financial services Ltd - 17.04.2023 1.59 10.08% IOT Utkal Energy Services Limited - 1.56 10.08% IOT Utkal Energy Services Limited - 1.41 10.08% IOT Utkal Energy Services Limited - 1.26 7.38% Cholamandalam Invest and Fin co Ltd - 1.25 9.39% LIC Housing Finance - 23.08.2024 - P - 0.97 Others 14.12	7.10% GOI - 18.04.2029	1.20
Others 13.64 Corporate Debt 31.40 Corporate Debt 31.40 7.25% HDFC - 17.06.2030 2.71 8.56% REC - 29.11.2028 2.33 8.55% HDFC - 27.03.2029 2.30 7.85% PFC - 03.04.2028 1.92 7.09% HDB Financial services Ltd - 17.04.2023 1.59 10.08% IOT Utkal Energy Services Limited - 1.56 10.08% IOT Utkal Energy Services Limited - 1.41 10.08% IOT Utkal Energy Services Limited - 1.26 7.38% Cholamandalam Invest and Fin co Ltd - 1.25 9.39% LIC Housing Finance - 23.08.2024 - P - 0.97 Others 14.12	6.54% GOI - 17.01.2032	1.02
Corporate Debt 31.40 7.25% HDFC - 17.06.2030 2.71 8.56% REC - 29.11.2028 2.33 8.55% HDFC - 27.03.2029 2.30 7.85% PFC - 03.04.2028 1.92 7.09% HDB Financial services Ltd - 17.04.2023 1.59 10.08% IOT Utkal Energy Services Limited - 1.56 10.08% IOT Utkal Energy Services Limited - 1.41 10.08% IOT Utkal Energy Services Limited - 1.26 7.38% Cholamandalam Invest and Fin co Ltd - 1.25 9.39% LIC Housing Finance - 23.08.2024 - P - 0.97 26.08.15 14.12	8.64% MP SDL - 03.09.2033	1.01
7.25% HDFC - 17.06.2030 2.71 8.56% REC - 29.11.2028 2.33 8.55% HDFC - 27.03.2029 2.30 7.85% PFC - 03.04.2028 1.92 7.09% HDB Financial services Ltd - 17.04.2023 1.59 10.08% IOT Utkal Energy Services Limited - 1.56 10.08% IOT Utkal Energy Services Limited - 1.41 10.08% IOT Utkal Energy Services Limited - 1.26 7.38% Cholamandalam Invest and Fin co Ltd - 1.25 9.39% LIC Housing Finance - 23.08.2024 - P - 0.97 Others 14.12	Others	13.64
8.56% REC - 29.11.2028 2.33 8.55% HDFC - 27.03.2029 2.30 7.85% PFC - 03.04.2028 1.92 7.09% HDB Financial services Ltd - 17.04.2023 1.59 10.08% IOT Utkal Energy Services Limited - 1.56 10.08% IOT Utkal Energy Services Limited - 1.41 10.08% IOT Utkal Energy Services Limited - 1.26 7.38% Cholamandalam Invest and Fin co Ltd - 1.25 9.39% LIC Housing Finance - 23.08.2024 - P - 0.97 26.08.15 14.12	•	31.40
8.55% HDFC - 27.03.2029 2.30 7.85% PFC - 03.04.2028 1.92 7.09% HDB Financial services Ltd - 17.04.2023 1.59 10.08% IOT Utkal Energy Services Limited - 1.56 10.08% IOT Utkal Energy Services Limited - 1.41 10.08% IOT Utkal Energy Services Limited - 1.26 7.38% Cholamandalam Invest and Fin co Ltd - 1.25 9.39% LIC Housing Finance - 23.08.2024 - P - 0.97 Others 14.12	7.25% HDFC - 17.06.2030	2.71
7.85% PFC - 03.04.2028 1.92 7.09% HDB Financial services Ltd - 17.04.2023 1.59 10.08% IOT Utkal Energy Services Limited - 1.56 10.08% IOT Utkal Energy Services Limited - 1.41 20.03.2024 1.41 10.08% IOT Utkal Energy Services Limited - 1.41 10.08% IOT Utkal Energy Services Limited - 1.26 7.38% Cholamandalam Invest and Fin co Ltd - 1.25 9.39% LIC Housing Finance - 23.08.2024 - P - 0.97 Others 14.12	8.56% REC - 29.11.2028	2.33
7.09% HDB Financial services Ltd - 17.04.2023 1.59 10.08% IOT Utkal Energy Services Limited - 1.56 10.08% IOT Utkal Energy Services Limited - 1.41 10.08% IOT Utkal Energy Services Limited - 1.41 10.08% IOT Utkal Energy Services Limited - 1.26 7.38% Cholamandalam Invest and Fin co Ltd - 1.25 9.39% LIC Housing Finance - 23.08.2024 - P - 0.97 Others 14.12	8.55% HDFC - 27.03.2029	2.30
10.08% IOT Utkal Energy Services Limited - 1.56 20.03.2024 1.41 10.08% IOT Utkal Energy Services Limited - 1.41 10.08% IOT Utkal Energy Services Limited - 1.26 7.38% Cholamandalam Invest and Fin co Ltd - 1.25 9.39% LIC Housing Finance - 23.08.2024 - P - 0.97 Others 14.12	7.85% PFC - 03.04.2028	1.92
20.03.2024 1.56 10.08% IOT Utkal Energy Services Limited - 1.41 20.03.2026 1.26 10.08% IOT Utkal Energy Services Limited - 1.26 7.38% Cholamandalam Invest and Fin co Ltd - 1.25 9.39% LIC Housing Finance - 23.08.2024 - P - 0.97 26.08.15 14.12	7.09% HDB Financial services Ltd - 17.04.2023	1.59
20.03.2026 1.41 10.08% IOT Utkal Energy Services Limited - 1.26 7.38% Cholamandalam Invest and Fin co Ltd - 1.25 9.39% LIC Housing Finance - 23.08.2024 - P - 0.97 26.08.15 14.12	10.08% IOT Utkal Energy Services Limited - 20.03.2024	1.56
20.03.2025 1.26 7.38% Cholamandalam Invest and Fin co Ltd - 31.07.2024 1.25 9.39% LIC Housing Finance - 23.08.2024 - P - 26.08.15 0.97 Others 14.12	10.08% IOT Utkal Energy Services Limited - 20.03.2026	1.41
31.07.2024 1.25 9.39% LIC Housing Finance - 23.08.2024 - P - 0.97 26.08.15 14.12	10.08% IOT Utkal Energy Services Limited - 20.03.2025	1.26
26.08.15 0.97 Others 14.12	7.38% Cholamandalam Invest and Fin co Ltd - 31.07.2024	1.25
	9.39% LIC Housing Finance - 23.08.2024 - P - 26.08.15	0.97
MMI 15.88	Others	14.12
10.00	MMI	15.88







INDIVIDUAL FUND PENSION CLASSIC OPPORTUNITIES FUND

(ULIF-042-07/01/10-PNCLAOPFND-107)

🖺 Market Outlook 🔓 Fund Performance 🔓 Contents 🔓 Individual Funds 🔓 Group Funds 🚮 < 🔪 🖂

kotak life

Investment Objective

Aims to maximize opportunity for long term capital growth by holding significant portions in a diversified and flexible mix of large/medium sized stocks.

**	Date of Inception	ר 📘
07 th Janu	uary 2010	
Č	AUM (in Lakhs)	ר 🖊
2,136.84		J
₹	NAV	ר 🖊
44.8354		J
The second	Fund Manager	ר 🕨
Equity : Debt :	Hemant Kanawala Manoj Bharadwaj	J
শুন্দু	Benchmark Details	ך 📘
Equity - 1	00% (BSE 200)	J
	Modified Duration	ר 🚺
Debt & N	lonev	

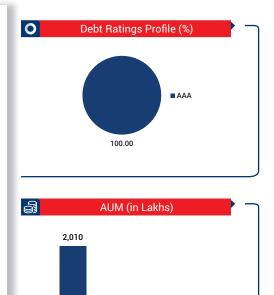
Asset AllocationApproved (%)Actual (%)Equity75 - 10094Gsec /
Debt00 - 250MMI /
Others00 - 256

0.01

Market Instruments :

Performance Meter		
	Pension Classic Opportunities Fund (%)	Benchmark (%)
1 month	5.3	4.4
3 months	6.5	5.2
6 months	9.4	4.9
1 year	6.6	2.8
2 years	21.4	26.5
3 years	13.3	16.4
4 years	14.1	15.3
5 years	9.5	11.6
6 years	11.3	13.1
7 years	11.7	12.7
10 years	13.9	13.2
Inception	12.4	10.4
Past performance is not necessarily indicative of future performance		

🛑 Portfolio	
Holdings	% to Fund
Equity	94.07
ICICI Bank Ltd.	8.35
Reliance Industries Ltd	7.80
Infosys Ltd.	5.96
I T C Ltd.	5.90
SBI ETF Nifty Bank	5.64
HDFC Bank Ltd.	5.40
Larsen And Toubro Ltd.	5.14
Tata Consultancy Services Ltd.	4.79
Hindustan Unilever Ltd	4.07
Bharti Airtel Ltd.	3.92
Housing Development Finance Corp. Ltd.	3.77
ICICI Prudential Bank ETF Nifty Bank Index	3.37
Maruti Suzuki India Ltd	2.92
Kotak Banking ETF - Dividend Payout Option	2.80
Mahindra & Mahindra Ltd	2.78
Bajaj Finance Ltd	2.64
Axis Bank Ltd.	2.26
Titan Industries Ltd	2.20
UltraTech Cement Ltd.	1.87
Sun Pharmaceuticals Ltd	1.81
Others	10.66
Corporate Debt	0.01
5.50% Britannia Industries Ltd - 03.06.2024	0.01
ММІ	5.62
NCA	0.30




120

Debt

Equity

6

NCA



INDIVIDUAL FUND KOTAK PENSION OPPORTUNITIES FUND


(ULIF-032-17/07/09-PNOPPFND-107)

🚡 Market Outlook 🔓 Fund Performance 🔓 Contents 🔓 Individual Funds 🔓 Group Funds 🚮 🔇 🔪 🖂

kotak life

Investment Objective

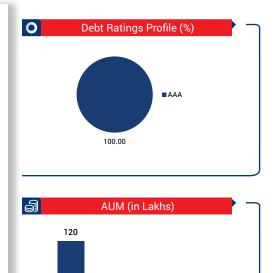
Aims to maximize opportunity for long term capital growth by holding significant portions in a diversified and flexible mix of large/medium sized stocks



G	Asset Allocation		
	Approved (%)	Actual (%)	
Equity	75 - 100	85	
Gsec / Debt	00 - 25	0	
MMI / Others	00 - 25	15	

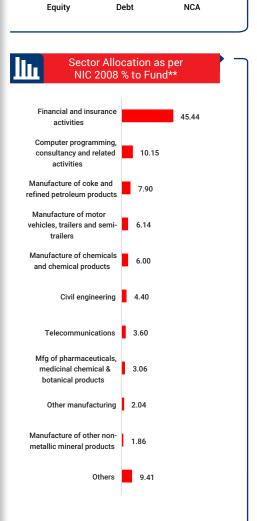
Performance Meter		
	Pension Opportunities Fund (%)	Benchmark (%)
1 month	4.6	4.4
3 months	5.3	5.2
6 months	7.1	4.9
1 year	3.0	2.8
2 years	19.5	26.5
3 years	12.8	16.4
4 years	13.5	15.3
5 years	8.9	11.6
6 years	10.7	13.1
7 years	11.0	12.7
10 years	13.0	13.2
Inception	11.5	11.5
Past performance is not necessarily indicative of future performance		

Portfolio	
Holdings	% to Fund
Equity	85.08
Reliance Industries Ltd	7.27
ICICI Bank Ltd.	6.99
Infosys Ltd.	5.37
SBI ETF Nifty Bank	5.29
HDFC Bank Ltd.	4.72
Larsen And Toubro Ltd.	4.40
Housing Development Finance Corp. Ltd.	3.77
Bharti Airtel Ltd.	3.60
Hindustan Unilever Ltd	3.59
Mahindra & Mahindra Ltd	3.16
Tata Consultancy Services Ltd.	3.11
Maruti Suzuki India Ltd	2.98
Axis Bank Ltd.	2.41
Asian Paints Ltd	2.41
State Bank of India.	2.20
Bajaj Finance Ltd	2.13
ICICI Prudential Bank ETF Nifty Bank Index	2.08
Titan Industries Ltd	2.04
UltraTech Cement Ltd.	1.86
National Thermal Power Corporation Ltd	1.72
Others	13.98
Corporate Debt	0.01
5.50% Britannia Industries Ltd - 03.06.2024	0.01
MMI	14.21
NCA	0.70



20

1



INDIVIDUAL FUND PENSION FRONTLINE EQUITY FUND

(ULIF-044-11/01/10-PNFRLEQFND-107)

🚡 Market Outlook 🔓 Fund Performance 🔓 Contents 🔓 Individual Funds 🔓 Group Funds 🚮 < 🔪 🖂

Investment Objective

Aims for a high level of capital growth by holding a significant portion in large sized company equities.

Date of Inception
11th January 2010
AUM (in Lakhs)
622.39
₹ NAV
44.1472
😃 Fund Manager
Equity : Hemant Kanawala Debt : Manoj Bharadwaj
Benchmark Details
Equity - 100% (BSE 100)
Modified Duration

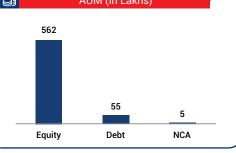
Debt & Money	
Market Instruments :	0.004


C	Asset Allocation	
	Approved (%)	Actual (%)
Equity	60 - 100	90
Gsec / Debt	00 - 40	0
MMI / Others	00 - 40	10

Performance Meter		
	Pension Frontline Equity Fund (%)	Benchmark (%)
1 month	5.1	4.7
3 months	6.5	5.0
6 months	8.6	4.7
1 year	6.6	2.7
2 years	23.3	25.3
3 years	15.2	15.3
4 years	15.1	14.6
5 years	11.0	11.3
6 years	12.1	12.8
7 years	12.3	12.3
10 years	14.1	12.6
Inception	12.3	10.0
Past performance is not necessarily indicative of future performance		

Portfolio	
Holdings	% to Fund
Equity	90.33
Reliance Industries Ltd	7.63
ICICI Bank Ltd.	7.31
Infosys Ltd.	5.69
Larsen And Toubro Ltd.	5.22
SBI ETF Nifty Bank	4.76
HDFC Bank Ltd.	4.44
Axis Bank Ltd.	4.27
I T C Ltd.	3.71
Titan Industries Ltd	3.49
Tata Consultancy Services Ltd.	3.30
Hindustan Unilever Ltd	3.20
Bharti Airtel Ltd.	3.12
Bajaj Finance Ltd	2.80
Mahindra & Mahindra Ltd	2.63
Asian Paints Ltd	2.44
Eicher Motors Ltd.	2.31
Cipla Ltd.	2.30
ICICI Prudential Bank ETF Nifty Bank Index	2.25
Kotak Banking ETF - Dividend Payout Option	2.23
Sun Pharmaceuticals Ltd	2.08
Others	15.14
Corporate Debt	0.01
5.50% Britannia Industries Ltd - 03.06.2024	0.01
MMI	8.84
NCA	0.83







INDIVIDUAL FUND PENSION GUARANTEE FUND

(ULIF-038-21/12/09-PNGRTFND-107)

🚡 Market Outlook 🔓 Fund Performance 🔓 Contents 🔓 Individual Funds 🔓 Group Funds 🚮 🔇 🔪 🖂

Investment Objective

Aims to provide stable, long-term inflation beating growth over medium to long-term and defend capital against short-term capital shocks

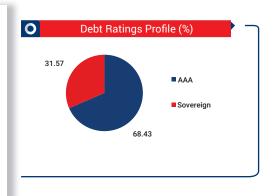
🛗 🛛 Date of	Inception
21 st December 20	009
AUM (in Lakhs)
2,040.71	
₹	IAV 🛃
25.1282	
😃 🛛 Fund M	Manager
=	nt Kanawala j Bharadwaj
🕂 Benchm	ark Details
Equity - 37.5% (N	
Debt - 62.5% (Cris	sil Composite Bond)
Modifie	d Duration
Debt & Money Market Instrume	nts: 1.36
Asset /	Allocation

Asset Allocation			
	Approved (%)	Actual (%)	
Equity	00 - 75	51	
Gsec / Debt	00 - 100	26	
MMI / Others	00 - 100	23	

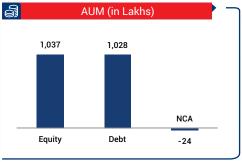
Performance Meter		
	Pension Guarantee Fund (%)	Benchmark (%)
1 month	2.4	2.2
3 months	2.6	2.7
6 months	2.9	2.9
1 year	1.1	2.0
2 years	13.1	10.7
3 years	8.5	9.7
4 years	8.8	10.8
5 years	7.3	8.8
6 years	8.1	9.3
7 years	8.2	9.5
10 years	8.0	9.9
Inception	7.4	9.1


Past performance is not necessaril indicative of future performance

🗐 Portfolio	
Holdings	% to Fund
Equity	50.80
Reliance Industries Ltd	4.64
Infosys Ltd.	3.62
HDFC Bank Ltd.	3.59
ICICI Bank Ltd.	3.45
Housing Development Finance Corp. Ltd.	2.44
I T C Ltd.	2.27
Tata Consultancy Services Ltd.	2.10
Larsen And Toubro Ltd.	1.95
Hindustan Unilever Ltd	1.83
Bharti Airtel Ltd.	1.73
Axis Bank Ltd.	1.31
State Bank of India.	1.20
Maruti Suzuki India Ltd	1.16
Asian Paints Ltd	1.13
Mahindra & Mahindra Ltd	1.12
Bajaj Finance Ltd	1.04
Sun Pharmaceuticals Ltd	1.01
Titan Industries Ltd	0.83
National Thermal Power Corporation Ltd	0.75
Power Grid Corporation of India Ltd	0.71
Others	12.90
G-Sec	16.90
1.44% INFLATION INDEX GS 2023	6.48
7.54% GOI - 23.05.2036	0.98
9.72% PN SDL - 28.08.2023	0.63
8.90% KA SDL - 19.12.2022	0.54
8.09% REC - 21.03.2028	0.50
8.06% REC - 27.03.2028	0.50
8.30% Fertilizer Co GOI - 07.12.23	0.47
8.13% GOI - 22.06.2045	0.41
6.67% GOI - 17.12.2050	0.30
8.58% GJ SDL - 23.01.2023	0.24
Others	5.84
Corporate Debt	8.96
8.57% REC - 21.12.2024	1.00
8.83% EXIM- 09.01.2023	0.98
7.83% LIC Housing Finance - 25.09.2026 P	
26.11.2020	0.96
8.95% PFC - 10.10.2028	0.52
8.63% REC - 25.08.2028	0.51
9.34% REC - 25.08.2024	0.50
8.13% PGC - 25.04.2029	0.50
7.95% REC - 12.03.2027	0.50
8.52% LIC Housing Finance - 03.03.2025	0.49
8.50% LIC Housing Finance - 29.08.2025	0.49
Others	2.49
MMI	24.50
NCA	-1.16



kotak life





INDIVIDUAL FUND KOTAK PENSION GROWTH FUND

(ULIF-030-07/01/09-PNGWTFND-107)

🚡 Market Outlook 🔓 Fund Performance 🔓 Contents 🔓 Individual Funds 🔓 Group Funds 🚮 🔇 🔪 🖂

Holdings

Investment Objective

Aims for a high level of capital growth by holding a significant portion in large sized company equities.

% to Fund

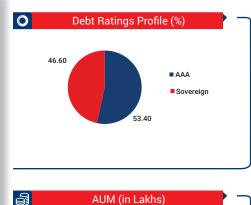
Portfolio

	Date of Inception
07 th Janu	ary 2009
	AUM (in Lakhs)
228.91	
	NAV
28.7292	
Ł	Fund Manager
Equity : Debt :	Hemant Kanawala Manoj Bharadwaj
B	enchmark Details
Equity - 4	0% (BSE 100);
	% (Crisil Composite Bond)
	Modified Duration
Debt & M Market Ir	oney Istruments : 1.62

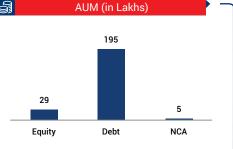
Ċ	Asset Allocation		
	Approved (%)	Actual (%)	
Equity	00 - 80	13	
Gsec / Debt	20 - 60	55	
MMI / Others	00 - 40	32	

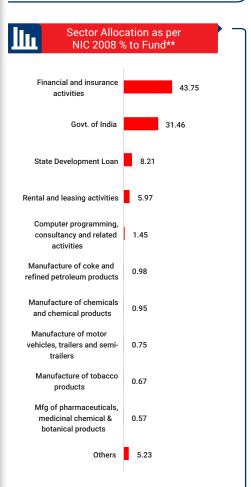
Performance Meter		
	Pension Growth Fund (%)	Benchmark (%)
1 month	0.9	2.0
3 months	1.6	2.8
6 months	2.2	2.8
1 year	2.6	2.3
2 years	4.9	11.5
3 years	-1.8	10.1
4 years	2.1	10.9
5 years	1.3	8.8
6 years	3.0	9.4
7 years	4.3	9.6
10 years	6.6	10.1
Inception	7.9	10.6
Past performance is not necessarily indicative of future performance		

Equity	12.75
Reliance Industries Ltd	0.94
Infosys Ltd.	0.73
I T C Ltd.	0.67
SBI ETF Nifty Bank	0.64
Housing Development Finance Corp. Ltd.	0.62
ICICI Bank Ltd.	0.56
Larsen And Toubro Ltd.	0.53
HDFC Bank Ltd.	0.52
Hindustan Unilever Ltd	0.46
ICICI Prudential Bank ETF Nifty Bank Index	0.46
Bharti Airtel Ltd.	0.44
Tata Consultancy Services Ltd.	0.42
Mahindra & Mahindra Ltd	0.34
Kotak Banking ETF - Dividend Payout Option	0.33
Axis Bank Ltd.	0.31
State Bank of India.	0.31
Sun Pharmaceuticals Ltd	0.30
Maruti Suzuki India Ltd	0.29
Asian Paints Ltd	0.27
Bajaj Finance Ltd	0.22
Others	3.41
G-Sec	39.67
6.79% GOI - 15.05.2027	17.06
1.44% INFLATION INDEX GS 2023	9.91
8.30% Fertilizer Co GOI - 07.12.23	0.85
9.72% PN SDL - 28.08.2023	0.62
9.39% GJ SDL - 20.11.2023	0.55
8.13% GOI - 22.06.2045	0.48
8.72% TN SDL -19.09.2026	0.44
6.65% Fertilizer Co GOI - 29.01.23	0.41
9.69% PN SDL - 12.02.2024	0.40
8.44% RJ SDL - 27.06.2028	0.36
Others	8.59
Corporate Debt	14.89
9.39% LIC Housing Finance - 23.08.2024 - P - 26.08.15	4.47
8.57% REC - 21.12.2024	4.45
10.08% IOT Utkal Energy Services Limited - 20.03.2025	4.10
10.08% IOT Utkal Energy Services Limited - 20.03.2027	1.87
MMI NCA	30.58 2.11



kotak life





INDIVIDUAL FUND KOTAK PENSION FLOOR FUND

(ULIF-031-13/07/09-PNFLRFND-107)

🖺 Market Outlook 🔓 Fund Performance 🔓 Contents 🔓 Individual Funds 🔓 Group Funds 🚮 🔇 🔪 🖂

Investment Objective

Aims to provide stable, long-term inflation beating growth over medium to long-term and defend capital against short-term capital shocks.

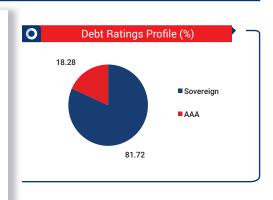
	Date of Inception	
13 th July	2009	
2	AUM (in Lakhs)	
232.74	(
-		
₹.	NAV	
21.3138		
U.	Fund Manager	
Equity : Debt :	Hemant Kanawala Manoj Bharadwaj	
ia) e	enchmark Details	
	7.5% (Nifty); .5% (Crisil Composite	Bond
2001 02		Dona)
	Modified Duration	
Debt & M	,	2.00

🕒 Asset Allocation			
	Approved (%)	Actual (%)	
Equity	00 - 75	15	
Gsec / Debt	00 - 100	76	
MMI / Others	00 - 40	9	

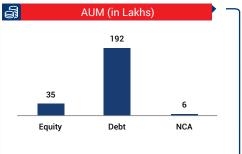
A F	Performance Meter	
	Pension Floor Fund (%)	Benchmark (%)
1 month	1.0	2.2
3 months	2.6	2.7
6 months	3.5	2.9
1 year	5.1	2.0
2 years	7.1	10.7
3 years	2.2	9.7
4 years	5.0	10.8
5 years	3.7	8.8
6 years	4.7	9.3
7 years	5.8	9.5
10 years	6.2	9.9
Inception	5.9	9.5

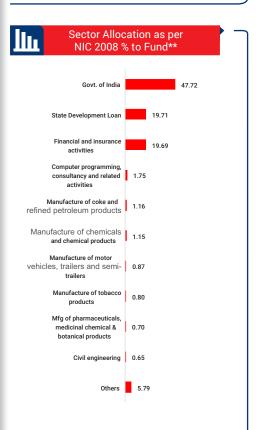
Past performance is not necessarily indicative of future performance

Portfolio		
Holdings	% to Fund	
Equity	14.95	
Reliance Industries Ltd	1.11	
Infosys Ltd.	0.92	
I T C Ltd.	0.80	
SBI ETF Nifty Bank	0.76	
ICICI Bank Ltd.	0.72	
Housing Development Finance Corp. Ltd.	0.66	
Larsen And Toubro Ltd.	0.65	
HDFC Bank Ltd.	0.62	
Tata Consultancy Services Ltd.	0.55	
Hindustan Unilever Ltd	0.55	
ICICI Prudential Bank ETF Nifty Bank Index	0.54	
Bharti Airtel Ltd.	0.52	
Axis Bank Ltd.	0.38	
Mahindra & Mahindra Ltd	0.38	
State Bank of India.	0.37	
Sun Pharmaceuticals Ltd	0.36	
Asian Paints Ltd	0.33	
Maruti Suzuki India Ltd	0.33	
Bajaj Finance Ltd	0.28	
Titan Industries Ltd	0.26	
Others	3.86	
G-Sec	67.44	
1.44% INFLATION INDEX GS 2023	36.79	
8.13% GOI - 22.06.2045	1.26	
8.72% TN SDL -19.09.2026	1.14	
9.50% MAH SDL - 18.12.2023	1.08	
6.65% Fertilizer Co GOI - 29.01.23	1.05	
8.44% RJ SDL - 27.06.2028	0.94	
7.40% GOI 2035 - 09.09.35	0.94	
9.29% PN SDL - 09.10.2023	0.89	
8.17% GOI - 01.12.2044	0.86	
9.87% PN SDL - 14.08.2023	0.82	
Others	21.68	
Corporate Debt	8.64	
7.49% IRFC - 30.05.2027	4.28	
7.83% LIC Housing Finance - 25.09.2026 P 26.11.2020	4.23	
8.49% NTPC - 25.03.2025	0.12	
MMI	6.44	
NCA	2.53	



kotak life





INDIVIDUAL FUND PENSION FLOOR FUND II

(ULIF-043-08/01/10-PNFLRKFND2-107)

📱 Market Outlook 🔓 Fund Performance 📲 Contents 🖺 Individual Funds 🔓 Group Funds 🚮 🔇 🔪 🖂

Investment Objective

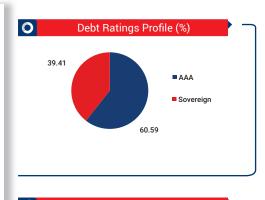
Aims to provide stable, long-term inflation beating growth over medium to long-term and defend capital against short-term capital shocks.

1	Date of Inception
08 th Janu	ary 2010
₹	AUM (in Lakhs)
874.93	
₹	NAV
21.1943	
u	Fund Manager
Equity : Debt :	Hemant Kanawala Manoj Bharadwaj
<mark>Р</mark> В	enchmark Details
	7.5% (Nifty); 5% (Crisil Composite Bond
) N	Aodified Duration
Debt & M Market In	oney Istruments : 1.45

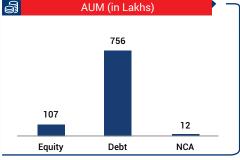
œ	Asset Allocation	
	Approved (%)	Actual (%)
Equity	00 - 75	12
Gsec / Debt	00 - 100	57
MMI / Others	00 - 40	31

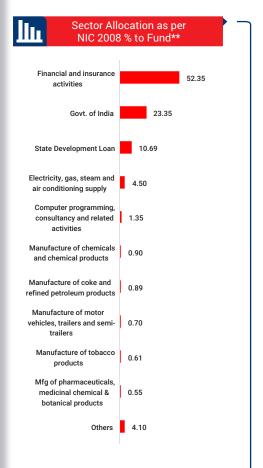
A F	Performance Meter	
	Pension Floor Fund II (%)	Benchmark (%)
1 month	0.9	2.2
3 months	1.9	2.7
6 months	2.7	2.9
1 year	3.7	2.0
2 years	6.1	10.7
3 years	1.5	9.7
4 years	4.7	10.8
5 years	3.5	8.8
6 years	4.7	9.3
7 years	5.7	9.5
10 years	6.3	9.9
Inception	6.0	8.9
	ormance is not of future perfo	

📄 Portfolio	
Holdings	% to Fund
Equity	12.21
Reliance Industries Ltd	0.85
ICICI Bank Ltd.	0.72
Infosys Ltd.	0.71
I T C Ltd.	0.61
SBI ETF Nifty Bank	0.58
Housing Development Finance Corp. Ltd.	0.56
Larsen And Toubro Ltd.	0.49
Hindustan Unilever Ltd	0.43
HDFC Bank Ltd.	0.42
Tata Consultancy Services Ltd.	0.42
ICICI Prudential Bank ETF Nifty Bank Index	0.42
Bharti Airtel Ltd.	0.40
Kotak Banking ETF - Dividend Payout Option	0.33
Mahindra & Mahindra Ltd	0.29
Axis Bank Ltd.	0.29
Maruti Suzuki India Ltd	0.28
State Bank of India.	0.28
Sun Pharmaceuticals Ltd	0.28
Asian Paints Ltd	0.27
Bajaj Finance Ltd	0.24
Others	3.34
G-Sec	36.38
1.44% INFLATION INDEX GS 2023	16.68
7.54% GOI - 23.05.2036	2.29
9.72% PN SDL - 28.08.2023	1.42
8.09% REC - 21.03.2028	1.17
8.06% REC - 27.03.2028	1.16
8.30% Fertilizer Co GOI - 07.12.23	0.95
8.58% GJ SDL - 23.01.2023	0.55
8.72% TN SDL -19.09.2026	0.47
6.65% Fertilizer Co GOI - 29.01.23	0.44
9.50% MAH SDL - 18.12.2023	0.44
Others	10.82
Corporate Debt	20.29
7.85% PFC - 03.04.2028	3.46
8.57% REC - 21.12.2024	2.33
8.83% EXIM- 09.01.2023	2.30
9.30% PGC - 28.06.2024	1.47
9.25% PGC - 26.12.2023	1.46
9.34% REC - 25.08.2024	1.18
8.13% PGC - 25.04.2029	1.16
8.50% LIC Housing Finance - 29.08.2025	1.15
8.40% HDFC - 23.01.2025	1.15
	1.15
8.47% LIC Housing Finance - 15.06.2026 P 15.07.19	
	3.49



kotak life





INDIVIDUAL FUND KOTAK PENSION BALANCED FUND

(ULIF-011-27/06/03-PNBALFND-107)

🚡 Market Outlook 🔓 Fund Performance 🔓 Contents 🔓 Individual Funds 🔓 Group Funds 🚮 < 🔉 🖂

Investment Objective

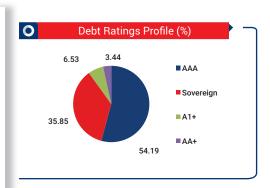
Aims for moderate growth by holding a diversified mix of equities and fixed interest instruments.

🛗 Da	ite of Incept	ion 🕨 –
27 th June 2	003	
A S	UM (in Lakh	is)
4,077.49		
_		
<u>र</u>	NAV	
62.4013		
😃 F	und Manage	er 🔰 –
Equity .	Hemant Kana Manoj Bharao	
🗘 Ber	nchmark De	tails -
	% (BSE 100); (Crisil Compo	site Bond)
🕘 Mo	odified Durat	tion
Debt & Mor Market Inst		3.17

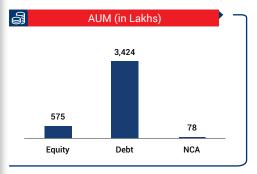
G	Asset Allocation	
	Approved (%)	Actual (%)
Equity	00 - 60	14
Gsec / Debt	20 - 70	66
MMI / Others	00 - 40	20

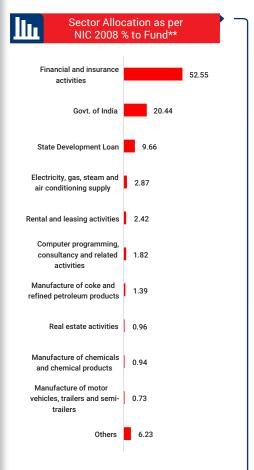
Performance Meter		
	Pension Balanced Fund (%)	Benchmark (%)
1 month	1.0	1.6
3 months	1.4	2.4
6 months	1.7	2.4
1 year	1.4	2.2
2 years	4.0	9.3
3 years	-0.1	9.0
4 years	3.5	10.1
5 years	2.4	8.3
6 years	3.8	8.8
7 years	5.0	9.1
10 years	7.0	9.6
Inception	9.9	9.9
	rmance is not of future perfo	

Portfolio	
Holdings	% to Fund
Equity	14.10
Reliance Industries Ltd	1.11
Infosys Ltd.	0.92
ICICI Bank Ltd.	0.86
SBI ETF Nifty Bank	0.70
T C Ltd.	0.63
Housing Development Finance Corp. Ltd.	0.62
ICICI Prudential Bank ETF Nifty Bank Index	0.62
HDFC Bank Ltd.	0.61
Larsen And Toubro Ltd.	0.54
Tata Consultancy Services Ltd.	0.53
Kotak Banking ETF - Dividend Payout Option	0.47
Hindustan Unilever Ltd	0.45
Bharti Airtel Ltd.	0.44
Mahindra & Mahindra Ltd	0.30
Maruti Suzuki India Ltd	0.29
Axis Bank Ltd.	0.29
Asian Paints Ltd	0.28
Sun Pharmaceuticals Ltd	0.27
State Bank of India.	0.25
Bajaj Finance Ltd	0.24
Others	3.68
G-Sec	35.78
7.26% GOI - 22.08.2032	7.20
7.38% GOI - 20.06.2027	2.53
7.10% GOI - 18.04.2029	2.52
8.54% REC - 15.11.2028	2.31
7.54% GOI - 23.05.2036	2.28
6.24% MH SDL - 11.08.2026	1.36
6.45% REC - 07.01.2031	1.15
6.54% GOI - 17.01.2032	1.04
7.05% AP SDL 01.09.2035	0.92
8.64% MP SDL - 03.09.2033	0.91
Others	13.56
Corporate Debt	29.96
8.56% REC - 29.11.2028	1.80
8.55% HDFC - 27.03.2029	1.78
7.25% HDFC - 17.06.2030	1.63
7.38% Cholamandalam Invest and Fin co Ltd - 31.07.2024	1.21
9.39% LIC Housing Finance - 23.08.2024 - P - 26.08.15	1.00
7.85% PFC - 03.04.2028	0.99
7.34% NHB - 07.08.2025	0.98
7.05% Embassy Office Parks REIT - 18.10.2026	0.96
6.25% Cholamandalam Invest and Fin co ltd - 21.02.2024	0.96
10.08% IOT Utkal Energy Services Limited - 20.03.2025	0.95
Others	17.72
MMI	18.24
NCA	1.91



kotak life





INDIVIDUAL FUND PENSION BALANCED FUND II

(ULIF-046-24/01/10-PNBALFND2-107)

🚡 Market Outlook 🔓 Fund Performance 🖺 Contents 🔓 Individual Funds 🔓 Group Funds 🚮 🔇 🔪 🖂

Investment Objective

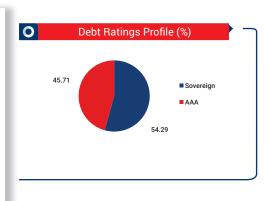
Aims for moderate growth by holding a diversified mix of equities and fixed interest instruments.

	Date of Inceptio	n 📩
24 th Janu	iary 2010	
A	AUM (in Lakhs	
65.72		/
3	NAV	
31.9224		
<u>.</u>	Fund Manager	•
Equity : Debt :	Hemant Kanaw Manoj Bharadv	
E E	Benchmark Deta	ils 💦
	0% (BSE 100);	
Debt - 40	% (Crisil Composi	te Bond)
E)	Modified Duration	on 🕨
Debt & N Market I	loney struments :	1 16

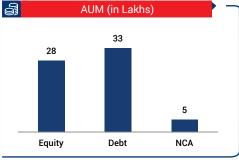
Ċ	Asset Allocation	
	Approved (%)	Actual (%)
Equity	30 - 60	43
Gsec / Debt	20 - 70	27
MMI / Others	00 - 40	30

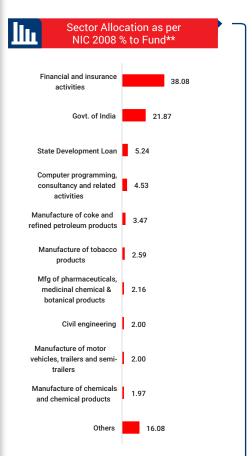
Performance Meter		
	Pension Balanced Fund II (%)	Benchmark (%)
1 month	2.5	2.9
3 months	3.4	3.5
6 months	4.5	3.5
1 year	4.6	2.6
2 years	11.3	16.1
3 years	9.3	12.0
4 years	10.3	12.3
5 years	7.8	9.8
6 years	8.6	10.7
7 years	9.1	10.6
10 years	10.7	11.0
Inception	9.5	9.6
Past performance is not necessarily indicative of future performance		

(i) Portfolio	
Holdings	% to Fund
Equity	42.53
Reliance Industries Ltd	3.22
ICICI Bank Ltd.	3.14
I T C Ltd.	2.59
SBI ETF Nifty Bank	2.54
Infosys Ltd.	2.43
HDFC Bank Ltd.	2.23
Kotak Banking ETF - Dividend Payout Option	2.20
Larsen And Toubro Ltd.	2.00
Axis Bank Ltd.	1.65
Tata Consultancy Services Ltd.	1.65
Titan Industries Ltd	1.60
Bharti Airtel Ltd.	1.51
Asian Paints Ltd	1.13
UltraTech Cement Ltd.	1.12
Maruti Suzuki India Ltd	1.01
ICICI Prudential Bank ETF Nifty Bank Index	0.96
Cipla Ltd.	0.89
Bajaj Finance Ltd	0.87
Hindalco Industries Ltd.	0.85
Housing Development Finance Corp. Ltd.	0.83
Others	8.10
G-Sec	27.11
5.63% GOI - 12.04.2026	13.00
1.44% INFLATION INDEX GS 2023	6.41
8.30% Fertilizer Co GOI - 07.12.23	0.55
9.72% PN SDL - 28.08.2023	0.33
9.39% GJ SDL - 20.11.2023	0.31
8.72% TN SDL -19.09.2026	0.27
6.65% Fertilizer Co GOI - 29.01.23	0.26
8.84% PN SDL - 11.06.2024	0.25
9.69% PN SDL - 12.02.2024	0.23
7.40% GOI 2035 - 09.09.35	0.23
Others	5.27
Corporate Debt	0.01
5.50% Britannia Industries Ltd - 03.06.2024	0.005
MMI	22.82
NCA	7.54



kotak life





**NIC 2008 - Industrial sector as defined under National Industrial Classification 2008.

MONTHLY UPDATE NOVEMBER 2022 | (based on last business day)

INDIVIDUAL FUND KOTAK PENSION BOND FUND

(ULIF-017-15/04/04-PNBNDFND-107)

🖺 Market Outlook 🔓 Fund Performance 🔓 Contents 🔓 Individual Funds 🔓 Group Funds 🚮 🔍 🔪 🖂

Investment Objective

Aims to preserve capital and minimize downside risk, with investment in debt and government instruments.

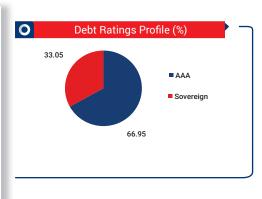
🛗 Date of Inception
15 th April 2004
AUM (in Lakhs)
699.66
₹ NAV
42.6209
😃 Fund Manager
Debt : Manoj Bharadwaj
Benchmark Details
Equity - 0% (NA); Debt - 100% (Crisil Composite Bond)
Modified Duration
Debt & Money Market Instruments : 2.51

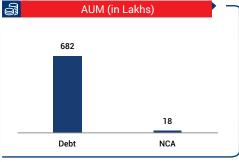
\bigcirc	Asset Allocation	
	Approved (%)	Actual (%)
Gsec	00 - 75	43
Debt	25 - 100	36
MMI / Others	00 - 40	21

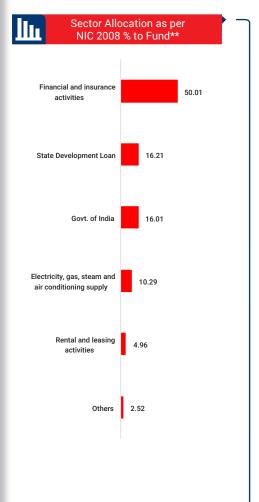
Performance Meter		
	Pension Bond Fund (%)	Benchmark (%)
1 month	0.3	0.2
3 months	0.9	1.2
6 months	1.0	1.2
1 year	1.4	1.4
2 years	2.6	2.6
3 years	5.5	5.7
4 years	7.8	7.6
5 years	6.4	6.4
6 years	6.4	6.5
7 years	7.1	7.2
10 years	7.7	7.8
Inception	8.1	6.7

Past performance is not necessari indicative of future performance

🗐 Portfolio	
Holdings	% to Fund
G-Sec	42.52
1.44% INFLATION INDEX GS 2023	5.47
8.80% REC - 22.01.2029	3.00
8.06% REC - 27.03.2028	2.91
8.30% Fertilizer Co GOI - 07.12.23	1.90
8.29% NABARD - 24.01.2029	1.48
8.09% REC - 21.03.2028	1.47
8.01% REC - 24.03.2028	1.44
7.54% GOI - 23.05.2036	1.43
9.39% GJ SDL - 20.11.2023	0.92
9.50% MAH SDL - 18.12.2023	0.90
Others	21.60
Corporate Debt	35.67
10.08% IOT Utkal Energy Services Limited - 20.03.2027	2.76
9.33% IRFC - 10.05.2026	1.51
8.90% PFC - 18.03.2028	1.50
8.63% REC - 25.08.2028	1.49
9.35% PGC - 29.08.2025	1.49
8.54% NHPC - 26.11.2028	1.49
8.78% NHPC - 11.02.2026	1.48
8.13% PGC - 25.04.2031	1.47
8.15% EXIM- 21.01.2030	1.46
9.47% LIC Housing Finance - 23.08.2024	1.46
Others	19.56
ММІ	19.29
NCA	2.52







**NIC 2008 - Industrial sector as defined under National Industrial Classification 2008.

kotak life

INDIVIDUAL FUND KOTAK PENSION GILT FUND

(ULIF-008-27/06/03-PNGLTFND-107)

🖺 Market Outlook 🔓 Fund Performance 🔓 Contents 🔓 Individual Funds 🔓 Group Funds 🚮 🔇 🔪 🖂

Investment Objective

Aims to preserve your capital and minimize your downside risk, with investment in debt and government instruments.

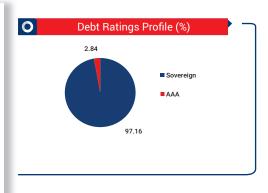
Date of Inception
27 th June 2003
AUM (in Lakhs)
182.05
ר NAV
39.6220
😃 Fund Manager
Debt : Manoj Bharadwaj
Benchmark Details
Equity - 0% (NA); Debt - 100% (IBEX)

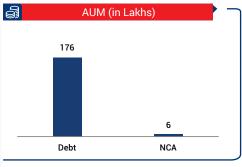
	Modified Durat	tion	
Debt	& Money		
Mark	et Instruments :	2.82	

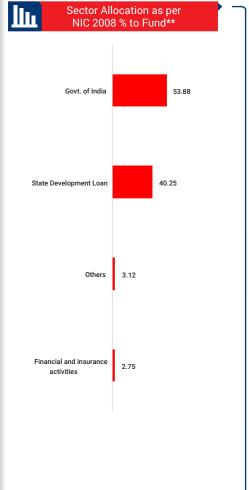
G	Asset Allocation	
	Approved (%)	Actual (%)
Gsec	80 - 100	94
MMI / Others	00 - 40	6

Performance Meter		
	Pension Gilt Fund (%)	Benchmark (%)
1 month	0.4	0.3
3 months	1.2	1.1
6 months	1.7	1.5
1 year	2.2	1.3
2 years	3.0	2.4
3 years	5.0	5.3
4 years	7.5	7.4
5 years	6.3	6.7
6 years	6.2	6.6
7 years	7.1	7.4
10 years	7.8	8.1
Inception	7.4	7.4
Past performance is not necessarily indicative of future performance		

🗐 Portfolio	
Holdings	% to Fund
G-Sec	94.13
7.38% GOI - 20.06.2027	16.48
1.44% INFLATION INDEX GS 2023	9.08
7.71% GJ SDL - 01.03.2027	6.30
7.38% MP SDL - 14.09.2026	6.23
6.65% Fertilizer Co GOI - 29.01.23	6.11
5.22% GOI - 15.06.2025	4.36
9.25% RJ SDL - 09.10.2023	4.26
7.00% GOI Fertilizer Bond - 10.12.22	3.93
7.63% GOI - 17.06.2059	3.55
8.90% KA SDL - 19.12.2022	3.18
Others	30.66
MMI	2.75
NCA	3.12







**NIC 2008 - Industrial sector as defined under National Industrial Classification 2008.

kotak life

INDIVIDUAL FUND KOTAK PENSION FLOATING RATE FUND

(ULIF-022-07/12/04-PNFLTRFND-107)

🚡 Market Outlook 🔓 Fund Performance 🗳 Contents 🔓 Individual Funds 🗳 Group Funds 🚮 < 🔪 🖂



Investment Objective

Aims to preserve capital and minimize downside risk, with investment in debt and government instruments.

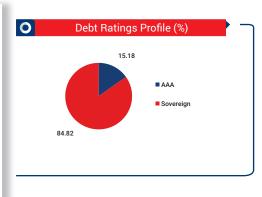
	Date of Inception	ר
07 th Dec	ember 2004	
ě	AUM (in Lakhs)	ר (
69.22		
₹	NAV	ר 🕇
32.4477		
भा	Fund Manager	ך 🛑
Debt :	Manoj Bharadwaj	J
বাহ	Benchmark Details	
Equity -	0% (NA); 00% (CRISIL Liquid)	
	Modified Duration	

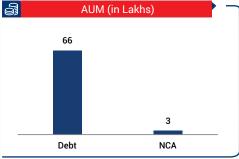
1		Modified Du	ration
	De	ebt & Money	
	M	arket Instruments :	0.51

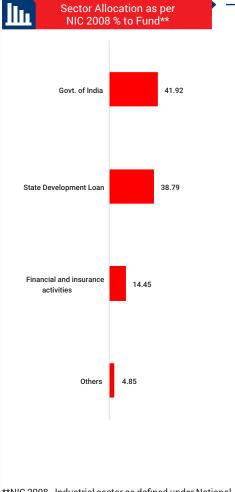
C	Asset Allocation		
	Approved (%)	Actual (%)	
Gsec	00 - 75	44	
Debt	25 - 100	37	
MMI / Others	00 - 40	19	

1	Performance	Meter
	Pension Floating Rate Fund (%)	Benchmark (%)
1 month	0.3	0.5
3 months	0.9	1.5
6 months	0.9	2.6
1 year	1.9	4.6
2 years	2.5	4.1
3 years	3.6	4.4
4 years	5.0	5.1
5 years	4.7	5.5
6 years	5.0	5.7
7 years	5.4	6.0
10 years	6.7	6.8
Inception	6.8	6.7
Past perfo	6.8 ormance is not of future perfo	necessar

📄 Portfolio	
Holdings	% to Fund
G-Sec	43.50
9.37% MAH SDL - 04.12.2023	20.17
8.84% PN SDL - 11.06.2024	5.59
8.90% MH SDL -19.12.2022	2.90
8.92% RJ SDL - 21.11.2022	2.89
8.51% PN SDL - 10.04.2023	2.85
6.13% GOI - 04.06.2028	2.44
8.30% Fertilizer Co GOI - 07.12.23	2.19
9.25% HR SDL 09.10.2023	2.09
9.65% TN SDL - 12.03.2024	1.19
8.14% TN SDL - 27.05.2025	0.69
Others	0.50
Corporate Debt	37.20
GOI FRB - 07.11.2024	37.20
MMI	14.45
NCA	4.85







INDIVIDUAL FUND PENSION MONEY MARKET FUND II

(ULIF-039-28/12/09-PNMNMKFND-107)

🖺 Market Outlook 🔓 Fund Performance 🔓 Contents 🗳 Individual Funds 🗳 Group Funds 🦷 🗲 🗩 🖂



Investment Objective

Aims to protect your capital and not have downside risks

	Dote of les	ntion		Portfolio			Dobt Dati	
	Date of Ince	ption	Holdings	Portiolio	% to Fund	0	Dept Ratil	ngs Profile (
Dec	cember 2009		MMI		99.28			
	ALIM (ip.L.c		NCA		0.72			
	AUM (in La	iktis)						
5.70								■ AA
	NAV		_					
2.4682							100.00	
2.4002	<u> </u>							
	Fund Mana	ager						
							AUM	(in Lakhs)
ebt :	Manoj Bha	nauwaj					22F	
	Danaharan	Dataila	_				235	
- autitu	Benchmark	Details						
	0% (NA); 00% (CRISIL L	iquid)	J					
			_					
	Modified Du	ration	ר ר					
	Money Instruments :	0.003					Debt	1
		0.000						
è	Asset Alloc	ation	ר				Sector All	ocation as p
						lin –	NIC 2008	3 % to Fund
	Approved (%)	Actual (%)						
	Approved (%)							
11 /	Approved (%)	100						
VII /								
MI /								
VII / hers	100	100				Financial and		
vII / hers	100 Performance	100				Financial		
MI / hers	100 Performance Pension Money	100 • Meter Benchmark				Financial and insurance		
MI / hers	100 Performance Pension	100				Financial and insurance		
Al / ners	100 Performance Pension Money Market	100 • Meter Benchmark				Financial and insurance		
MI / hers	100 Performance Pension Money Market Fund II (%) 0.5	100 Meter Benchmark (%)				Financial and insurance		
MI / hers	100 Performance Pension Money Market Fund II (%) 0.5 1.2	100 Meter Benchmark (%) 0.5 1.5				Financial and insurance		
MI / hers	100 Performance Pension Money Market Fund II (%) 0.5 1.2 2.2	100 Meter Benchmark (%) 0.5 1.5 2.6				Financial and insurance		
MI / hers	100 Performance Pension Money Market Fund II (%) 0.5 5 1.2 5 2.2 3.6	100 Meter Benchmark (%) 0.5 1.5 2.6 4.6				Financial and insurance		
MI / hers	100 Performance Pension Money Market Fund II (%) 0.5 1.2 2.2	100 Meter Benchmark (%) 0.5 1.5 2.6				Financial and insurance activities		
MI / hers	100 Performance Pension Money Market Fund II (%) 0.5 5 1.2 5 2.2 3.6	100 Meter Benchmark (%) 0.5 1.5 2.6 4.6				Financial and insurance		
In a second seco	100 Performance Pension Money Market Fund II (%) 0.5 1.2 2.2 3.6 3.0	100 Meter Benchmark (%) 0.5 1.5 2.6 4.6 4.1				Financial and insurance activities		
Al / hers	100 Performance Pension Market Fund II (%) 0.5 1.2 2.2 3.6 3.0 3.5	100 Meter Benchmark (%) 0.5 1.5 2.6 4.6 4.1 4.4				Financial and insurance activities		
All / ners	100 Performance Pension Money Market Fund II (%) 0.5 1.2 2.2 3.6 3.0 3.5 4.3 4.7	100 Meter Benchmark (%) 0.5 1.5 2.6 4.6 4.1 4.4 5.1 5.5				Financial and insurance activities		
All / hers	100 Performance Pension Money Market Fund II (%) 0.5 1.2 2.2 3.6 3.0 3.5 4.3 4.7 5.1	100 Meter Benchmark (%) 0.5 1.5 2.6 4.6 4.1 4.4 5.1 5.5 5.7				Financial and insurance activities		
Al / hers	100 Performance Pension Money Market Fund II (%) 0.5 1.2 2.2 3.6 3.0 3.5 4.3 4.3 4.7 5.1 5.4	100 Meter Benchmark (%) 0.5 1.5 2.6 4.6 4.1 4.4 5.1 5.5 5.7 6.0				Financial and insurance activities		
onth onths ears ears ears ears ears ears	100 Performance Pension Money Market Fund II (%) 0.5 1.2 2.2 3.6 3.0 3.5 4.3 4.7 5.1	100 Meter Benchmark (%) 0.5 1.5 2.6 4.6 4.1 4.4 5.1 5.5 5.7				Financial and insurance activities		

INDIVIDUAL FUND KOTAK ADVANTAGE MULTIPLIER FUND II

(ULIF-026-21/04/06-ADVMULFND2-107)



🖺 Market Outlook 🔓 Fund Performance 🔓 Contents 🔓 Individual Funds 🔮 Group Funds 🚮 🔇 🔪 🖂

Investment Objective

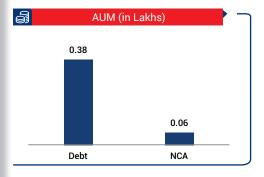
Aims for a high level of capital growth by holding a significant portion in equities. May experience high levels of shorter term volatility (downside risk).

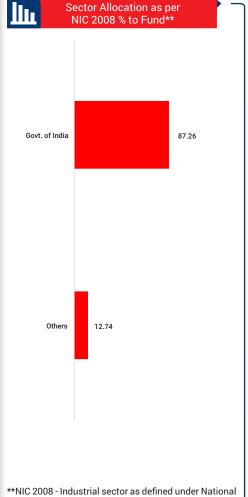
	Date of Ince	ption
21 st Ap	ril 2006	
v		
₹	AUM (in La	khs)
0.43		
₹	NAV	
19.292	9	
R	Fund Mana	aer —
Equity :		
Debt :	Manoj Bha	
P	Benchmark [Details
Equity -	- 50% (Nifty);	
Equity -		
Equity - Debt - 5	- 50% (Nifty); 50% (Crisil Com	posite Bond
Equity - Debt - 5	50% (Nifty); 50% (Crisil Com Modified Du	posite Bond
Equity - Debt - 5	50% (Nifty); 50% (Crisil Com Modified Du	posite Bond
Equity - Debt - 5 Debt & Market	50% (Nifty); 50% (Crisil Com Modified Du Money Instruments :	posite Bond ration 3.82
Equity - Debt - 5	50% (Nifty); 50% (Crisil Com Modified Du Money Instruments : Asset Alloc	ration 3.82
Debt - 5	50% (Nifty); 50% (Crisil Com Modified Du Money Instruments :	posite Bond ration 3.82
Equity - Debt - 5 Debt & Market	50% (Nifty); 50% (Crisil Com Modified Du Money Instruments : Asset Alloc	ration 3.82
Equity - Debt - 5 Debt & Market	50% (Nifty); 50% (Crisil Com Modified Du Money Instruments : Asset Alloc Approved (%)	ration 3.82 ation Actual (%)
Equity - Debt - 5	50% (Nifty); 50% (Crisil Com Modified Du Money Instruments : Asset Alloc Approved (%)	ration 3.82 ation Actual (%)
Equity - Debt - 5 Debt & Market	50% (Nifty); 50% (Crisil Com Modified Du Money Instruments : Asset Alloc Approved (%) 00 - 100	ation Actual (%)

Performance Meter					
	Kotak Advantage Multiplier Fund II (%)	Benchmark (%)			
1 month	-0.2	2.8			
3 months	-0.4	3.1			
6 months	-0.5	3.4			
1 year	-2.5	2.1			
2 years	-1.0	13.4			
3 years	0.4	10.9			
4 years	2.0	11.7			
5 years	1.8	9.5			
6 years	2.0	10.2			
7 years	2.2	10.1			
10 years	3.2	10.5			
Inception	4.1	9.4			
Past performance is not necessarily indicative of future performance					

	Portfolio	
Holdings		% to Fund
G-Sec		87.26
7.17% GOI - 08.01.2028		79.63
9.20% GOI - 30.09.2030		7.63
MMI		0.00
NCA		12.74







INDIVIDUAL FUND DISCONTINUED POLICY FUND

(ULIF-050-23/03/11-DISPOLFND-107)

🚡 Market Outlook 🔓 Fund Performance 🔓 Contents 🔓 Individual Funds 🔓 Group Funds 🚮 🔇 🔪 🖂

Investment Objective

Aims to provide secure returns to policies in the discontinued state, by investing in low-risk debt instruments.

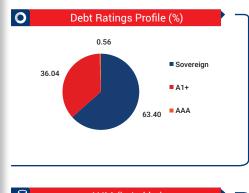
·	Date of Inception	-
23 rd Ma	arch 2011	
ě	AUM (in Lakhs)	ך 🛑
60,503	.67	
₹	NAV	ך 🛑
20.769	9	
Ж	Fund Manager	ך 🛑
Debt :	Manoj Bharadwaj	
513	Benchmark Details	
Debt - 1	00% (CRISIL Liquid)	

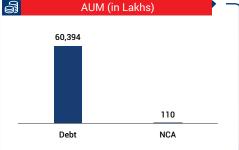
	Modified Dura	tion	Þ
Debt	& Money		
Mark	et Instruments :	0.36	

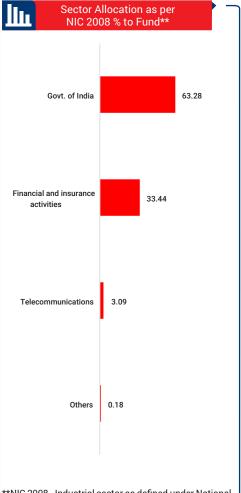
C	Asset Allocation	
	Approved (%)	Actual (%)
Gsec	60 - 100	63
MMI / Others	00 - 40	37

	Performance	Meter
	Discontinued Policy Fund (%)	Benchmark (%)
1 month	0.4	0.5
3 months	1.2	1.5
6 months	1.9	2.6
1 year	2.9	4.6
2 years	3.3	4.1
3 years	3.7	4.4
4 years	4.3	5.1
5 years	4.7	5.5
6 years	4.9	5.7
7 years	5.2	6.0
10 years	6.1	6.8
Inception	6.5	7.1

Portfolio	
Holdings	% to Fund
G-Sec	63.28
364 Days T Bill - 02.03.2023	17.75
364 Days T Bill - 20.04.2023	10.16
6.84% GOI - 19.12.2022	7.03
364 Days T Bill - 04.05.2023	5.65
364 Days T Bill - 25.05.2023	5.60
364 Days T Bill - 27.04.2023	4.85
364 Days T Bill - 05.01.2023	4.09
364 Days T Bill - 15.06.2023	2.39
364 Days T Bill - 12.04.2023	1.62
364 Days T Bill - 20.07.2023	1.58
Others	2.57
MMI	36.53
NCA	0.18







**NIC 2008 - Industrial sector as defined under National Industrial Classification 2008.

kotak life

GROUP FUNDS

KOTAK GROUP PRUDENT FUND



🖺 Market Outlook 🔓 Fund Performance 🔓 Contents 🔓 Individual Funds 🗳 Group Funds 🚮 🔇 🔪 🖂 **KOTAK GROUP KOTAK GROUP KOTAK GROUP KOTAK GROUP** DYNAMIC FLOOR FUND **BALANCED FUND BOND FUND GILT FUND** KOTAK GROUP MONEY **KOTAK GROUP KOTAK GROUP SECURE KOTAK GROUP SHORT** MARKET FUND **TERM BOND FUND FLOATING RATE FUND CAPITAL FUND**

GROUP FUND KOTAK GROUP DYNAMIC FLOOR FUND

(ULGF-015-07/01/10-DYFLRFND-107)

🔓 Market Outlook 🔓 Fund Performance 🔓 Contents 🔓 Individual Funds 🔓 Group Funds 🚮 < 📡 🖂

Investment Objective

Aims to provide stable long term inflation beating growth over the medium to longer term and defend capital against short term capital shocks. Is likely to out-perform traditional balanced or equity funds during sideways or falling markets and shadow the rising equity markets.

*	Date of Ince	ption	
07 th Jar	nuary 2010		
ě	AUM (in La	khs)	- •
431.79			
-			_
7	NAV		
33.338	5		
	E. J. Maria		
Equity:	Fund Mana Hemant Ka	<u> </u>	
Debt :	Manoj Bha		
<u>_</u>	Benchmark [Details	- •
	- 30% (Nifty)		
Debt -	70% (Crisil Con	nposite Boni	d)
	Modified Du	ration	- •
Debt &			
	Instruments :	2.04	
C	Asset Alloc	ation	-
	Approved (%)	Actual (%)	
Equity	00 - 60	8	
Gsec / Debt	00 - 100	74	

A Performance Meter		
	Kotak Group Dynamic Floor Fund (%)	Benchmark (%)
1 month	0.7	1.8
3 months	1.2	2.4
6 months	1.5	2.6
1 year	1.8	1.9
2 years	3.5	9.0
3 years	1.2	8.9
4 years	4.2	10.2
5 years	3.4	8.4
6 years	4.3	8.8
7 years	5.3	9.1
10 years	6.1	9.5
Inception	5.8	8.7
Past performance is not necessarily indicative of future performance		

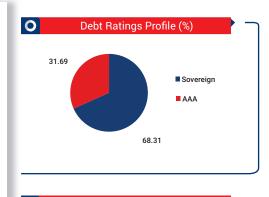
00 - 40

18

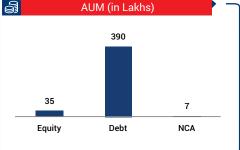
MML/

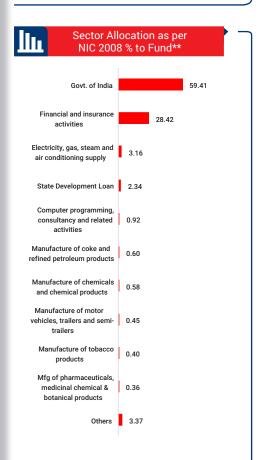
Others

Portfolio	
Holdings	% to Fund
Equity	8.03
Reliance Industries Ltd	0.57
ICICI Bank Ltd.	0.51
Infosys Ltd.	0.48
I T C Ltd.	0.40
SBI ETF Nifty Bank	0.38
Housing Development Finance Corp. Ltd.	0.36
Larsen And Toubro Ltd.	0.35
HDFC Bank Ltd.	0.34
Tata Consultancy Services Ltd.	0.28
Bharti Airtel Ltd.	0.28
Hindustan Unilever Ltd	0.27
ICICI Prudential Bank ETF Nifty Bank Index	0.27
Kotak Banking ETF - Dividend Payout Option	0.23
Axis Bank Ltd.	0.20
Maruti Suzuki India Ltd	0.20
Sun Pharmaceuticals Ltd	0.18
Asian Paints Ltd	0.17
Mahindra & Mahindra Ltd	0.16
Bajaj Finance Ltd	0.15
Titan Industries Ltd	0.14
Others	2.10
G-Sec	61.76
7.37% GOI - 16.04.2023	19.90
7.38% GOI - 20.06.2027	11.58
6.18% GOI - 04.11.2024	11.38
6.79% GOI - 15.05.2027	11.30
9.20% GOI - 30.09.2030	2.56
1.44% INFLATION INDEX GS 2023	1.55
7.65% RJ SDL - 29.11.2027	0.41
6.67% GOI - 17.12.2050	0.35
7.62% KA SDL - 01.11.2027	0.25
7.26% HR SDL 28.06.2027	0.25
Others	2.22
Corporate Debt	12.44
9.30% PGC - 28.06.2023	2.92
8.90% PFC - 18.03.2028	2.43
8.63% REC - 25.08.2028	2.42
7.85% PFC - 03.04.2028	2.34
7.62% EXIM- 01.09.2026	2.32
ММІ	16.21
NCA	1.56



kotak life





GROUP FUND KOTAK GROUP BALANCED FUND

(ULGF-003-27/06/03-BALFND-107)

🚡 Market Outlook 🔓 Fund Performance 🖺 Contents 🔓 Individual Funds 🔓 Group Funds 🚮 🔇 🔪 🖂

Investment Objective

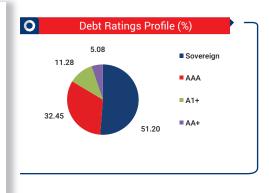
Aims for moderate growth by holding a diversified mix of equities and fixed interest instruments. May also be susceptible to moderate levels of shorter-term volatility (downside risk).

	Date of Ince	ption
27 th Ju	ne 2003	
A state	AUM (in La	khs)
1,49,71	2.47	
₹	NAV	
105.41	53	
<u>III</u>	Fund Mana	2
Equity: Debt :	Rohit Agar Manoj Bha	
		-
1 P	Benchmark [Details
Equity	y - 60% (BSE 10	0)
Debt	- 40% (Crisil Cor	nposite Bond
0	Modified Du	ration
	Modified Du Money Instruments :	ration 3.87
	Money	
	Money	3.87
	Money Instruments :	3.87 ation

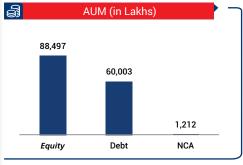
Equity 30 - 60 59 Gsec / Debt 20 - 70 33 MMI / Others 00 - 40 8		Apploved (%)	Actual (70)
Debt 20 - 70 33 MMI / 00 - 40 8	Equity	30 - 60	59
. 00-40 8	,	20 - 70	33
		00 - 40	8

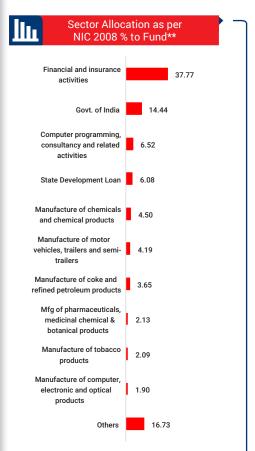
	Kotak Group Balanced Fund (%)	Benchmark (%)
1 month	3.1	2.9
3 months	4.0	3.5
6 months	4.6	3.5
1 year	2.4	2.6
2 years	16.2	16.1
3 years	12.6	12.0
4 years	13.2	12.3
5 years	10.2	9.8
6 years	10.7	10.7
7 years	11.0	10.6
10 years	12.1	11.0
Inception	12.9	11.6

Portfolio	
Holdings	% to Fund
Equity	59.11
ICICI Bank Ltd.	4.76
Infosys Ltd.	3.87
Reliance Industries Ltd	3.65
Axis Bank Ltd.	2.95
Maruti Suzuki India Ltd	2.17
State Bank of India.	2.16
I T C Ltd.	2.09
Bajaj Finance Ltd	1.78
HDFC Bank Ltd.	1.73
SBI ETF Nifty Bank	1.68
Hindustan Unilever Ltd	1.64
Larsen And Toubro Ltd.	1.58
ICICI Prudential Bank ETF Nifty Bank Index	1.54
Tata Consultancy Services Ltd.	1.54
Mahindra & Mahindra Ltd	1.32
Kotak Banking ETF - Dividend Payout Option	1.46
UltraTech Cement Ltd.	1.46
Bharti Airtel Ltd.	1.29
SBI Life Insurance Company Ltd.	1.17
S R F Ltd.	1.02
Others G-Sec	18.38 22.87
7.26% GOI - 22.08.2032	3.92
7.38% GOI - 20.06.2027	3.09
6.54% GOI - 17.01.2032	2.22
6.24% MH SDL - 11.08.2026	1.53
7.10% GOI - 18.04.2029	1.45
7.61% GOI - 09.05.2030	1.01
7.54% GOI - 23.05.2036	0.91
8.54% REC - 15.11.2028	0.65
1.44% INFLATION INDEX GS 2023	0.57
7.08% MP SDL - 09.03.2029	0.56
Others	6.95
Corporate Debt	9.79
7.38% Cholamandalam Invest and Fin co Ltd - 31.07.2024	1.02
6.99% IRFC - 04.06.2041	0.95
5.65% Bajaj Finance Ltd - 10.05.2024	0.78
7.05% Embassy Office Parks REIT - 18.10.2026	0.69
8.56% REC - 29.11.2028	0.65
7.34% NHB - 07.08.2025	0.58
8.55% HDFC - 27.03.2029	0.57
7.40% Muthoot Finance Ltd - 05.01.2024	0.45
6.25% Cholamandalam Invest and Fin co ltd - 21.02.2024	0.39
7.50% Sundaram Finance - 07.11.2022	0.25
Others	3.45
MMI	7.42
NCA	0.81



kotak life





GROUP FUND

KOTAK GROUP BOND FUND (ULGF-004-15/04/04-BNDFND-107)

🖺 Market Outlook 🔓 Fund Performance 🔓 Contents 🔓 Individual Funds 🔓 Group Funds 🚮 🔇 🔪 🖂

Investment Objective

Returns will be in line with those of fixed interest instruments, and may provide little protection against unexpected inflation increases. Will preserve capital and minimize downside risk, with investment in debt and government instruments.

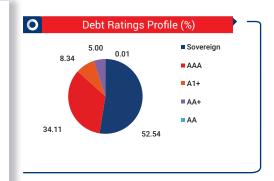
	Date of Inception	n –
	oril 2004	
ě	AUM (in Lakhs)	- <
2,47,69	90.55	
२	NAV	
45.958	32	
Ж	Fund Manager	• • •
Debt :	Manoj Bharadw	/aj
₫ ₽	Benchmark Detai	ils 🗖 🗖
Equit	y - 0% (NA)	
Debt	- 100% (Crisil Compo	site Bond)
\bigcirc	Modified Duratio	in 👘
	Money t Instruments :	3.84

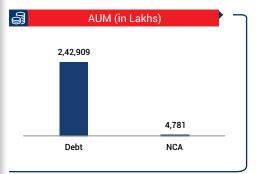
C	Asset Allocation	
	Approved (%)	Actual (%)
Gsec	00 - 75	56
Debt	25 - 100	27
MMI / Others	00 - 40	17

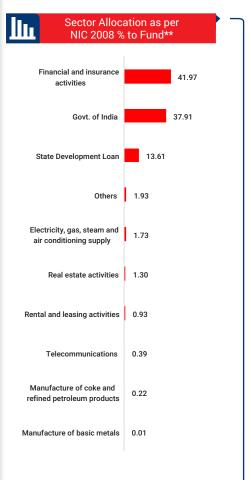
1	Performance Meter	
	Kotak Group Bond Fund (%)	Benchmark (%)
1 month	0.3	0.2
3 months	0.9	1.2
6 months	1.1	1.2
1 year	0.9	1.4
2 years	2.3	2.6
3 years	5.6	5.7
4 years	8.0	7.6
5 years	6.7	6.4
6 years	6.7	6.5
7 years	7.5	7.2
10 years	8.1	7.8
Inception	8.6	6.7

Past performance is not necessarily indicative of future performance

🗐 Portfolio	
Holdings	% to Fund
G-Sec	56.39
7.26% GOI - 22.08.2032	10.81
6.54% GOI - 17.01.2032	7.66
7.38% GOI - 20.06.2027	7.49
7.10% GOI - 18.04.2029	5.50
7.54% GOI - 23.05.2036	2.36
6.24% MH SDL - 11.08.2026	2.33
8.64% MP SDL - 03.09.2033	1.66
8.54% REC - 15.11.2028	1.62
6.45% REC - 07.01.2031	1.47
7.08% MP SDL - 09.03.2029	1.40
Others	14.10
Corporate Debt	26.92
7.38% Cholamandalam Invest and Fin co Ltd - 31.07.2024	2.20
8.55% HDFC - 27.03.2029	1.55
7.09% HDB Financial services Ltd - 17.04.2023	1.53
8.56% REC - 29.11.2028	1.50
7.34% NHB - 07.08.2025	1.49
5.65% Bajaj Finance Ltd - 10.05.2024	1.46
6.25% Cholamandalam Invest and Fin co ltd - 21.02.2024	1.45
7.05% Embassy Office Parks REIT - 18.10.2026	1.30
5.10% Sundaram Finance - 01.12.2023	1.09
7.40% Muthoot Finance Ltd - 05.01.2024	0.90
Others	12.46
MMI	14.76
NCA	1.93







GROUP FUND

KOTAK GROUP GILT FUND (ULGF-002-27/06/03-GLTFND-107)

🔓 Market Outlook 🔓 Fund Performance 🔓 Contents 🗳 Individual Funds 🗳 Group Funds 🚮 🔇 🔪 🖂

kotak life

Investment Objective

Returns will be in line with those of fixed interest instruments, and may provide little protection against unexpected inflation increases. Will preserve capital and minimize downside risk, with investment in debt and government instruments.

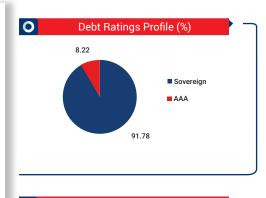
	Date of Inception	ר
27 th June	2003	
Č	AUM (in Lakhs)	ר ו
11,756.93	3	
₹	NAV	ר 🕨
40.5272		
Πr	Fund Manager	ך 🛉
Debt :	Manoj Bharadwaj	J
<u>ата в</u>	enchmark Details	
Equity -	0% (NA) 00% (IBEX)	

	Modified Durat	ion
Deb	t & Money	
Mar	ket Instruments :	4.58

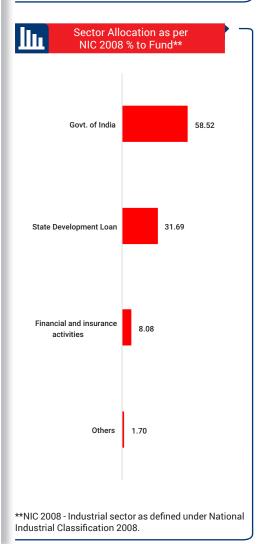
C	Asset Allocation	
	Approved (%)	Actual (%)
Gsec	80 - 100	90
MMI / Others	00 - 20	10

.	Performance	Meter
	Kotak Group Gilt Fund (%)	Benchmark (%)
1 month	0.2	0.3
3 months	1.1	1.1
6 months	1.2	1.5
1 year	1.1	1.3
2 years	2.0	2.4
3 years	5.0	5.3
4 years	7.5	7.4
5 years	6.4	6.7
6 years	6.3	6.6
7 years	7.2	7.4
10 years	7.9	8.1
Inception	7.5	7.4
	ormance is not of future perfo	

Portfolio	
Holdings	% to Fund
G-Sec	90.22
7.38% GOI - 20.06.2027	13.00
7.26% GOI - 22.08.2032	8.78
6.54% GOI - 17.01.2032	7.31
6.24% MH SDL - 11.08.2026	4.88
7.08% MP SDL - 09.03.2029	4.53
7.10% GOI - 18.04.2029	4.46
7.69% GOI - 17.06.2043	4.33
GOI FRB - 22.09.2033	4.30
7.16% GOI - 20.09.2050	3.32
7.65% TN SDL -06.12.2027	3.32
Others	31.99
MMI	8.08
NCA	1.70







GROUP FUND KOTAK GROUP FLOATING RATE FUND

(ULGF-005-07/12/04-FLTRFND-107)

🖞 Market Outlook 🖞 Fund Performance 🗳 Contents 🖞 Individual Funds 🗳 Group Funds 🚮 🔇 🔪 🖂

kotak life

Investment Objective

Returns will be in line with those of fixed interest instruments, and may provide little protection against unexpected inflation increases Will preserve capital and minimize downside risk, with investment in debt and government instruments.

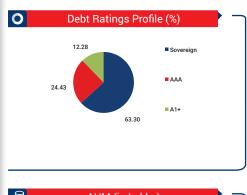
	Date of Inception	• –
07 th Dece	ember 2004	
3	AUM (in Lakhs)	-
10,265.2	3	
₹	NAV	
34.9339		
<u>111</u>	Fund Manager	
	Fund Manager	
Debt :	Manoj Bharadwaj	
€ Î Ê E	Benchmark Details	ר 🖊
Equity -	0% (NA)	
Debt - 1	00% (CRISIL Liquid)	
		_
	Modified Duration	ר 🚺

\bigcirc	Modified Dura	ation
De	ebt & Money	
Μ	arket Instruments :	0.31

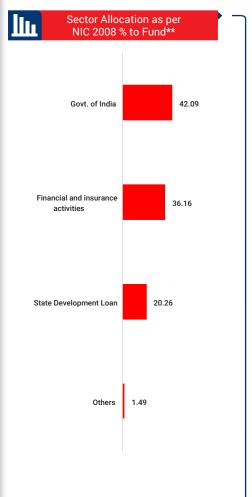
C	Asset Allocation	
	Approved (%)	Actual (%)
Gsec	00 - 75	25
Debt	25 - 100	37
MMI / Others	00 - 40	38

.	Performance Meter	
	Kotak Group Floating Rate Fund (%)	Benchmark (%)
1 month	0.4	0.5
3 months	1.3	1.5
6 months	1.6	2.6
1 year	2.8	4.6
2 years	3.2	4.1
3 years	4.2	4.4
4 years	5.5	5.1
5 years	5.3	5.5
6 years	5.5	5.7
7 years	5.9	6.0
10 years	7.2	6.8
Inception	7.2	6.7
	ormance is not of future perfo	

Portfolio	
Holdings	% to Fund
G-Sec	24.99
9.37% MAH SDL - 04.12.2023	9.64
8.92% RJ SDL - 21.11.2022	4.00
8.62% MAH SDL - 20.02.2023	1.96
8.84% PN SDL - 11.06.2024	1.82
8.30% Fertilizer Co GOI - 07.12.23	1.41
8.68% GJ SDL - 06.02.2023	1.04
8.28% GOI - 21.09.2027	1.01
6.84% GOI - 19.12.2022	0.97
5.22% GOI - 15.06.2025	0.86
9.25% HR SDL 09.10.2023	0.70
Others	1.58
Corporate Debt	37.37
GOI FRB - 07.11.2024	30.10
GOI FRB - 22.09.2033	7.26
MMI	36.16
NCA	1.49





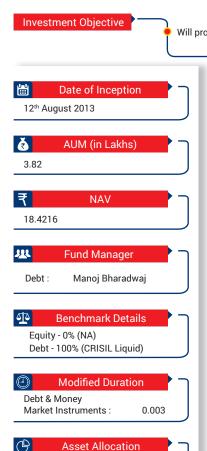


GROUP FUND KOTAK GROUP MONEY MARKET FUND

(ULGF-001-27/06/03-MNMKFND-107)

🖺 Market Outlook 🔓 Fund Performance 🔓 Contents 🗳 Individual Funds 🗳 Group Funds 🚮 🔇 🔪 🖂





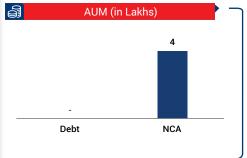
G	Asset Allocation	
	Approved (%)	Actual (%)
MMI / Others	100	100


.	Performance	Meter
	Kotak Group Money Market Fund (%)	Benchmark (%)
1 month	-0.1	0.5
3 months	-0.2	1.5
6 months	0.1	2.6
1 year	0.6	4.6
2 years	5.9	4.1
3 years	9.0	4.4
4 years	7.3	5.1
5 years	6.8	5.5
6 years	6.4	5.7
7 years	6.3	6.0
10 years	n.a.	n.a.
Inception	6.8	6.8
	ormance is not of future perfo	

Will protect capital and not have downside risks.

	Portfolio
Holdings	% to Fund
MMI	0.00
NCA	100.00

100.00	٦
100.00	





GROUP FUND KOTAK GROUP SECURE CAPITAL FUND

(ULGF-016-12/04/11-SECCAPFND-107)

📱 Market Outlook 🔓 Fund Performance 📲 Contents 🔓 Individual Funds 🗳 Group Funds 🚮 🗶 📡

kotak life

Investment Objective

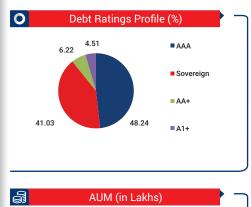
The portfolio will consist of highly rated debt instruments including corporate debt and infrastructure debt assets as defined in the IRDA regulations, Government securities and short term investments.

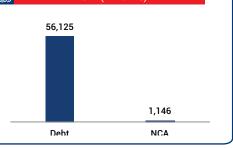
Date of Inception
12 th April 2011
AUM (in Lakhs)
57,270.49
₹ NAV
25.1659
Eund Manager
Debt : Manoj Bharadwaj
Debt : Manoj Bharadwaj
Benchmark Details
Benchmark Details
Benchmark Details

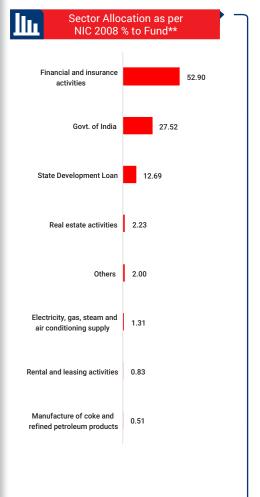
¢	Asset Allocation		
	Approved (%)	Actual (%)	
Gsec	00 - 75	46	
Debt	25 - 100	33	
MMI / Others	00 - 40	21	

1	Performance Meter	
	Kotak Group Secure Capital Fund (%)	Benchmark (%)
1 month	0.2	0.2
3 months	0.8	1.2
6 months	1.1	1.2
1 year	0.6	1.4
2 years	2.1	2.6
3 years	5.4	5.7
4 years	7.8	7.6
5 years	6.5	6.4
6 years	6.5	6.5
7 years	7.2	7.2
10 years	7.9	7.8
Inception	8.3	7.9
	ormance is not of future perfo	

Portfolio	
Holdings	% to Fund
G-Sec	46.03
7.26% GOI - 22.08.2032	10.22
7.10% GOI - 18.04.2029	4.28
6.54% GOI - 17.01.2032	3.67
7.38% GOI - 20.06.2027	2.83
7.54% GOI - 23.05.2036	2.36
6.24% MH SDL - 11.08.2026	2.22
6.45% REC - 07.01.2031	2.12
6.99% UP SDL - 27.10.2031	1.86
8.54% REC - 15.11.2028	1.85
7.05% AP SDL 01.09.2035	0.93
Others	13.69
Corporate Debt	33.28
7.09% HDB Financial services Ltd - 17.04.2023	3.00
7.05% Embassy Office Parks REIT - 18.10.2026	2.23
7.38% Cholamandalam Invest and Fin co Ltd - 31.07.2024	2.20
6.25% Cholamandalam Invest and Fin co ltd - 21.02.2024	2.14
7.34% NHB - 07.08.2025	2.03
5.65% Bajaj Finance Ltd - 10.05.2024	1.92
8.55% HDFC - 27.03.2029	1.86
8.56% REC - 29.11.2028	1.52
5.78% HDFC - 25.11.2025	1.14
5.10% Sundaram Finance - 01.12.2023	1.12
Others	14.12
MMI	18.69
NCA	2.00







GROUP FUND KOTAK GROUP SHORT TERM BOND FUND

(ULGF-018-18/12/13-SHTRMBND-107)

🚡 Market Outlook 🔓 Fund Performance 🔓 Contents 🔓 Individual Funds 🔓 Group Funds 🚮 < 🔉 🖂



Investment Objective

Will generate stable returns through investments in a suitable mix of debt and money market instruments.

Date of Inception
19th October 2015
AUM (in Lakhs)
45,508.59
15.2280
Fund Manager
Debt : Manoj Bharadwaj
)
🔨 Benchmark Details
100%-CRISIL Short Term Bond Fund Index
Modified Duration

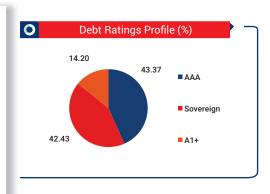
Debt & Money Market Instruments : 1.20

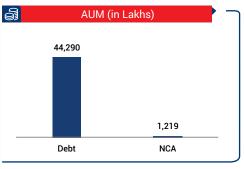
C	Asset Allocation	
	Approved (%)	Actual (%)
Gsec	00 - 50	30
Debt	25 - 75	40
MMI / Others	10 - 75	30

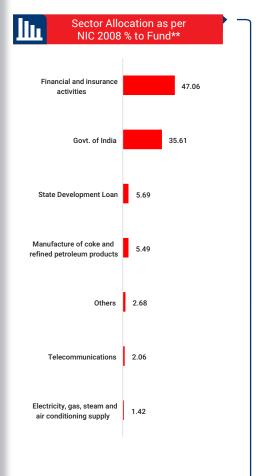
1	Performance	Meter
	Kotak Group Short Term Bond Fund (%)	Benchmark (%)
1 month	0.4	0.3
3 months	0.8	1.0
6 months	1.2	1.4
1 year	1.9	2.9
2 years	2.8	3.9
3 years	4.5	5.9
4 years	5.9	7.1
5 years	5.5	6.6
6 years	5.7	6.8
7 years	6.2	7.1
10 years	n.a.	n.a.
Inception	6.2	7.1

Past performance is not necessarily indicative of future performance

📄 Portfolio	
Holdings	% to Fund
G-Sec	30.34
5.74% GOI - 15.11.2026	9.36
7.32% GOI - 28.01.2024	5.51
6.18% GOI - 04.11.2024	4.32
8.22% TN SDL - 13.05.2025	3.35
5.63% GOI - 12.04.2026	1.98
GOI FRB - 22.09.2033	1.93
7.38% GOI - 20.06.2027	1.10
9.37% MAH SDL - 04.12.2023	0.90
9.50% GJ SDL - 11.09.2023	0.45
7.59% GOI - 11.01.2026	0.44
Others	0.99
Corporate Debt	39.96
07.17% RIL - 07.11.22	5.49
7.40% REC - 26.11.2024	5.48
6.65% HUDCO - 15.06.2023	5.46
5.44% NABARD - 05.02.2024	4.60
5.14% NABARD - 31.01.2024	4.26
7.35% Bajaj Finance Ltd - 10.11.2022	3.67
5.10% Sundaram Finance - 01.12.2023	1.71
7.09% HDB Financial services Ltd - 17.04.2023	1.52
5.45% NTPC - 15.10.2025	1.42
7.85% PFC - 03.04.2028	1.35
Others	5.01
ММІ	27.02
NCA	2.68







GROUP FUND KOTAK GROUP PRUDENT FUND

(ULGF-019-04/07/17-KGPFFND-107)

🚡 Market Outlook 🔓 Fund Performance 🔓 Contents 🔓 Individual Funds 🔓 Group Funds 🚮 🔇 🔪 🖂

Investment Objective

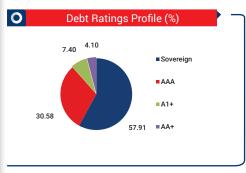
Aims to provide enhanced long term returns by taking a moderate exposure to equity and equity related securities and active management of a fixed income portfolio.

🛗 Dat	e of Incep	otion 🔰 —
01 st June 20	18	
👌 AL	JM (in Lak	hs)
23,900.16		
₹	NAV	
14.5902		
	ind Manag	jer 🔹
	Rohit Agarw Manoj Bhar	
		auwaj
Den Ben	chmark De	etails –
20% BSE 100 8	80% Crisil C	Composite Bond
	dified Dura	ation
Debt & Mone Market Instr	,	3.83

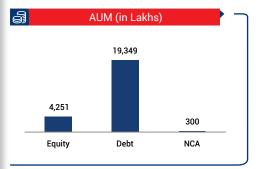
G	Asset Allocation	
	Approved (%)	Actual (%)
Equity	00 - 20	18
Gsec / Debt	40 - 100	62
MMI / Others	00 - 40	20

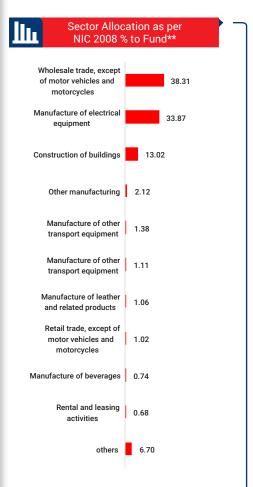
Performance Meter		
	Kotak Group Prudent Fund (%)	Benchmark (%)
1 month	1.2	1.1
3 months	1.8	2.0
6 months	2.4	2.0
1 year	1.4	1.9
2 years	6.3	7.1
3 years	7.3	8.0
4 years	9.3	9.3
5 years	n.a.	n.a.
6 years	n.a.	n.a.
7 years	n.a.	n.a.
10 years	n.a.	n.a.
Inception	8.9	8.7
Past performance is not necessarily indicative of future performance		

Portfolio	
Holdings	% to Fund
Equity	17.79
ICICI Bank Ltd.	1.43
Infosys Ltd.	1.26
Reliance Industries Ltd	1.11
Axis Bank Ltd.	0.95
State Bank of India.	0.76
I T C Ltd.	0.68
Maruti Suzuki India Ltd	0.62
HDFC Bank Ltd.	0.58
Bajaj Finance Ltd	0.54
Tata Consultancy Services Ltd.	0.51
SBI ETF Nifty Bank	0.50
Larsen And Toubro Ltd.	0.45
Kotak Banking ETF - Dividend Payout Option	0.43
UltraTech Cement Ltd.	0.43
Hindustan Unilever Ltd	0.41
Mahindra & Mahindra Ltd	0.36
Bharti Airtel Ltd.	0.35
ICICI Prudential Bank ETF Nifty Bank Index	0.35
SRFLtd.	0.32
SBI Life Insurance Company Ltd.	0.31
Others	5.46
G-Sec	48.51
7.26% GOI - 22.08.2032	11.25
7.38% GOI - 20.06.2027	9.08
7.10% GOI - 18.04.2029	7.71
6.24% MH SDL - 11.08.2026	3.23
8.64% MP SDL - 03.09.2033	2.02
7.17% GOI - 08.01.2028	1.71
6.99% UP SDL - 27.10.2031	1.36
6.54% GOI - 17.01.2032	1.30
7.54% GOI - 23.05.2036	1.29
9.50% GJ SDL - 11.09.2023	
	1.28
Others Corporate Debt	8.29 13.98
6.99% IRFC - 04.06.2041	3.14
6.25% Cholamandalam Invest and Fin co ltd - 21.02.2024	1.30
7.34% NHB - 07.08.2025	1.21
7.38% Cholamandalam Invest and Fin co Ltd - 31.07.2024	1.07
7.05% Embassy Office Parks REIT - 18.10.2026	1.02
5.65% Bajaj Finance Ltd - 10.05.2024	0.97
7.40% Muthoot Finance Ltd - 05.01.2024	0.66
9.24% LIC Housing Finance - 30.09.2024	0.50
5.78% HDFC - 25.11.2025	0.31
8.56% REC - 29.11.2028	0.44
0.00% NEC - 29.11.2028 Others	3.22
MMI	3.22 18.46
NCA	1.26



kotak life





ANNEXURE



🖺 Market Outlook 🔓 Fund Performance 🔓 Contents 🗳 Individual Funds 🗳 Group Funds 🚮 🔍 🔪 🖂

The Break-up of Others is as given below

Equity (Classic Opportunities Fund
Others	30.91
Hindalco Industries Ltd.	1.47
Hero Honda Motors Ltd.	1.15
Asian Paints Ltd	1.10
Cummins India Ltd	1.07
HCL Technologies Ltd	1.03
Sun Pharmaceuticals Ltd	1.03
United Spirits Ltd	1.02
J B Chemicals & Pharmaceuticals Ltd	1.02
Apollo Hospitals Enterprise Ltd	1.02
Torrent Pharmaceuticals Ltd.	1.00
P I Industries Ltd	1.00
Bharat Electronics Ltd.	0.99
V I P Industries Ltd.	0.97
Tata Steel Ltd.	0.96
Honeywell Automation India Ltd	0.93
Housing Development Finance Corp. Ltd.	
Brigade Enterprises Ltd.	0.90
Cipla Ltd.	0.81
Century Plyboards India Ltd	0.81
Astral Poly Technik Ltd	0.74
United Breweries LTD	0.71
Tata Motors Ltd.	0.68
Tata Power Company Ltd	0.65
Wipro Ltd.	0.64
Balrampur Chini Mills Ltd	0.63
Bandhan Bank Limited.	0.62
Dixon Technologies India Ltd	0.58
Jubilant Foodworks Ltd.	0.58
Vedant Fashions Ltd	0.52
Angel Broking Ltd	0.51
P N C Infratech Ltd	0.50
Ambuja Cements Ltd	0.50
Ashok Leyland Ltd	0.48
Polycab India Limited.	0.48
Kotak IT ETF IndusInd Bank Ltd	0.46
Zomato Ltd	
PVBLtd.	0.40
	0.39
Navin Fluorine Intl. Ltd.	0.31
ICICI Prudential IT ETF	0.27
Info Edge (India) Limited.	0.26
Lakshmi Machine Works Ltd.	0.24
JTL Infra Ltd.	0.13
Zensar Technologies Limited.	0.05
Crompton Greaves Consumer Electricals Limit	ed. 0.05

Equity	Balanced Fund
Others	18.31
P I Industries Ltd	0.83
Venus Pipes and Tubes Ltd	0.82
Sun Pharmaceuticals Ltd	0.82
V I P Industries Ltd.	0.77
J B Chemicals & Pharmaceuticals Ltd	0.76
Asian Paints Ltd	0.75
Titan Industries Ltd	0.75
Cummins India Ltd	0.71
Honeywell Automation India Ltd	0.63
Bharat Electronics Ltd.	0.63
Bandhan Bank Limited.	0.58
Bata India Ltd	0.55
Ambuja Cements Ltd	0.54
United Spirits Ltd	0.54
Hero Honda Motors Ltd.	0.53
United Breweries LTD	0.53
Ashok Leyland Ltd	0.52
Dixon Technologies India Ltd	0.48
Housing Development Finance Corp. Ltd.	0.48
Crompton Greaves Consumer Electricals Limited.	0.46
Jindal Steel and Power Ltd	0.46
Apollo Hospitals Enterprise Ltd	0.45
Somany Ceramics Ltd	0.44
Brigade Enterprises Ltd.	0.43
P V R Ltd.	0.42
Balrampur Chini Mills Ltd	0.40
Godrej Consumer Products Limited.	0.39
Hindalco Industries Ltd.	0.39
Zomato Ltd	0.38
Tracxn Technologies Ltd.	0.34
Cipla Ltd.	0.33
J T L Infra Ltd.	0.29
Wipro Ltd.	0.29
HCL Technologies Ltd	0.18
Navin Fluorine Intl. Ltd.	0.15
Zensar Technologies Limited.	0.14
Torrent Pharmaceuticals Ltd.	0.13
Lakshmi Machine Works Ltd.	0.03

Equity	Frontline Equity Fund
Others	29.42
Bharti Airtel Ltd.	1.67
P I Industries Ltd	1.26
V I P Industries Ltd.	1.23
Sun Pharmaceuticals Ltd	1.19
Asian Paints Ltd	1.17
J B Chemicals & Pharmaceuticals Ltd	1.16
Honeywell Automation India Ltd	1.11
Titan Industries Ltd	1.06
Cummins India Ltd	1.02
Bandhan Bank Limited.	0.95
Bharat Electronics Ltd.	0.91
Ambuja Cements Ltd	0.89
Hero Honda Motors Ltd.	0.87
Housing Development Finance Corp. Ltd.	0.86
United Spirits Ltd	0.85
United Breweries LTD	0.83
Jindal Steel and Power Ltd	0.83
Bata India Ltd	0.77
Ashok Leyland Ltd	0.75
Apollo Hospitals Enterprise Ltd	0.69
Brigade Enterprises Ltd.	0.69
P V R Ltd.	0.69
Crompton Greaves Consumer Electricals Limited.	0.66
Dixon Technologies India Ltd	0.66
Zomato Ltd	0.63
Hindalco Industries Ltd.	0.63
HCL Technologies Ltd	0.62
Balrampur Chini Mills Ltd	0.61
J T L Infra Ltd.	0.61
Somany Ceramics Ltd	0.60
Godrej Consumer Products Limited.	0.57
Cipla Ltd.	0.55
Wipro Ltd.	0.47
Tracxn Technologies Ltd.	0.37
Torrent Pharmaceuticals Ltd.	0.29
Navin Fluorine Intl. Ltd.	0.25
Zensar Technologies Limited.	0.21
Tata Motors Ltd.	0.20
Lakshmi Machine Works Ltd.	0.04

Equity	Kotak Opportunities Fund
Others	31.30
Hindalco Industries Ltd.	1.49
Hero Honda Motors Ltd.	1.15
Asian Paints Ltd	1.11
Cummins India Ltd	1.08
HCL Technologies Ltd	1.07
Sun Pharmaceuticals Ltd	1.03
United Spirits Ltd	1.03
J B Chemicals & Pharmaceuticals Ltd	1.03
Apollo Hospitals Enterprise Ltd	1.02
Torrent Pharmaceuticals Ltd.	1.01
P I Industries Ltd	1.00
Bharat Electronics Ltd.	1.00
VIP Industries Ltd.	0.97
Tata Steel Ltd.	0.97
Honeywell Automation India Ltd	0.93
Housing Development Finance Corp. Ltd.	0.92
Brigade Enterprises Ltd.	0.91
Century Plyboards India Ltd	0.83
Cipla Ltd.	0.83
United Breweries LTD	0.82
Astral Poly Technik Ltd	0.80
Tata Motors Ltd.	0.74
Wipro Ltd.	0.65
•	0.64
Tata Power Company Ltd Bandhan Bank Limited.	
	0.64
Balrampur Chini Mills Ltd	0.63
Dixon Technologies India Ltd	0.59
Polycab India Limited.	0.53
Jubilant Foodworks Ltd.	0.52
P N C Infratech Ltd	0.51
Angel Broking Ltd	0.51
Ambuja Cements Ltd	0.50
Ashok Leyland Ltd	0.49
Kotak IT ETF	0.48
Vedant Fashions Ltd	0.46
IndusInd Bank Ltd	0.44
PVRLtd.	0.41
Zomato Ltd	0.40
Navin Fluorine Intl. Ltd.	0.31
ICICI Prudential IT ETF	0.28
Info Edge (India) Limited.	0.26
Lakshmi Machine Works Ltd.	0.24
J T L Infra Ltd.	0.13
Zensar Technologies Limited.	0.05
Crompton Greaves Consumer Electricals Lin	nited. 0.05

ANNEXURE



🖺 Market Outlook 🔓 Fund Performance 🔓 Contents 🗳 Individual Funds 🗳 Group Funds 🚮 🗶 🔪 🖂

The Break-up of Others is as given below

Equity K	otak Aggressive Growth Fund
Others	24.50
Sun Pharmaceuticals Ltd	1.80
S R F Ltd.	1.76
Housing Development Finance Corp. Ltd.	. 1.50
Asian Paints Ltd	1.45
P I Industries Ltd	1.36
Bharat Electronics Ltd.	1.25
Ashok Leyland Ltd	1.24
Godrej Consumer Products Limited.	1.09
United Breweries LTD	1.07
Hindalco Industries Ltd.	1.07
Bata India Ltd	1.07
Honeywell Automation India Ltd	1.03
Jindal Steel and Power Ltd	0.97
Bandhan Bank Limited.	0.96
Crompton Greaves Consumer Electricals	Limited. 0.88
Cummins India Ltd	0.87
Apollo Hospitals Enterprise Ltd	0.82
Hero Honda Motors Ltd.	0.71
Zomato Ltd	0.54
HCL Technologies Ltd	0.53
Torrent Pharmaceuticals Ltd.	0.48
ICICI Prudential IT ETF	0.48
Tata Steel Ltd.	0.39
Ambuja Cements Ltd	0.37
TATA CONSUMER PRODUCTS LIMITED	0.35
Tech Mahindra Ltd.	0.18
Wipro Ltd.	0.17
Cipla Ltd.	0.14

Equity	Guarantee Fund
Others	11.34
HCL Technologies Ltd	0.63
UltraTech Cement Ltd.	0.62
Nestle (India) Ltd	0.58
Tata Steel Ltd.	0.52
J S W Steel Ltd	0.51
Cipla Ltd.	0.51
Bajaj Finserv Ltd.	0.49
Adani Ports and Special Economic Zone Ltd	0.48
Hindalco Industries Ltd.	0.48
Tata Motors Ltd.	0.47
Grasim Industries Ltd.	0.46
Eicher Motors Ltd.	0.43
Dr Reddys Laboratories Ltd.	0.43
Oil & Natural Gas Corporation Ltd	0.42
Tech Mahindra Ltd.	0.38
Divis Laboratories Ltd	0.37
Bajaj Auto Ltd	0.37
Apollo Hospitals Enterprise Ltd	0.37
IndusInd Bank Ltd	0.36
Britannia Industries Ltd	0.36
Wipro Ltd.	0.32
TATA CONSUMER PRODUCTS LIMITED	0.29
Hero Honda Motors Ltd.	0.28
UPL Ltd.	0.28
SBI Life Insurance Company Ltd.	0.27
Coal India Ltd	0.25
HDFC Standard Life Insurance Company Ltd.	0.25
Bharat Petroleum Corporation Ltd	0.17

Equity	Kotak Dynamic Balanced Fund
Others	9.82
Eicher Motors Ltd.	1.01
Brigade Enterprises Ltd.	0.99
Dr Reddys Laboratories Ltd.	0.96
HCL Technologies Ltd	0.83
Hindalco Industries Ltd.	0.80
Hero Honda Motors Ltd.	0.73
Bharat Petroleum Corporation Ltd	0.69
National Thermal Power Corporation Ltd	d 0.69
HDFC Standard Life Insurance Company	y Ltd. 0.62
Nestle (India) Ltd	0.59
SBI Life Insurance Company Ltd.	0.51
P N C Infratech Ltd	0.45
Bajaj Auto Ltd	0.34
P I Industries Ltd	0.23
TATA CONSUMER PRODUCTS LIMITED	0.21
Britannia Industries Ltd	0.18

Equity Pension Clas	ssic Opportunities Fund
Others	10.66
National Thermal Power Corporation Ltd	1.70
Britannia Industries Ltd	1.45
Dr Reddys Laboratories Ltd.	1.45
Hero Honda Motors Ltd.	1.29
Cipla Ltd.	1.22
Jindal Steel and Power Ltd	1.19
Asian Paints Ltd	1.14
HDFC Standard Life Insurance Company Ltd.	0.82
Bharat Petroleum Corporation Ltd	0.39

Equity H	otak Dynamic Growth Fund
Others	23.32
Sun Pharmaceuticals Ltd	1.15
Titan Industries Ltd	1.03
Kotak Banking ETF - Dividend Payout Option	n 1.03
V I P Industries Ltd.	1.01
Cummins India Ltd	1.00
Asian Paints Ltd	1.00
J B Chemicals & Pharmaceuticals Ltd	1.00
Bharat Electronics Ltd.	0.83
Venus Pipes and Tubes Ltd	0.82
Jindal Steel and Power Ltd	0.81
Bandhan Bank Limited.	0.75
United Breweries LTD	0.74
Bata India Ltd	0.72
Somany Ceramics Ltd	0.71
Dixon Technologies India Ltd	0.70
United Spirits Ltd	0.70
Ambuja Cements Ltd	0.69
Hero Honda Motors Ltd.	0.68
Housing Development Finance Corp. Ltd.	0.63
Honeywell Automation India Ltd	0.61
Apollo Hospitals Enterprise Ltd	0.56
Brigade Enterprises Ltd.	0.55
P V R Ltd.	0.54
Balrampur Chini Mills Ltd	0.53
Godrej Consumer Products Limited.	0.50
Hindalco Industries Ltd.	0.50
Crompton Greaves Consumer Electricals Lin	nited. 0.49
Zomato Ltd	0.49
Tracxn Technologies Ltd.	0.43
Cipla Ltd.	0.43
J T L Infra Ltd.	0.37
Wipro Ltd.	0.34
Torrent Pharmaceuticals Ltd.	0.25
Ashok Leyland Ltd	0.23
Zensar Technologies Limited.	0.21
Navin Fluorine Intl. Ltd.	0.19
HCL Technologies Ltd	0.10
Lakshmi Machine Works Ltd.	0.03

ANNEXURE



🖺 Market Outlook 🔓 Fund Performance 📲 Contents 🗳 Individual Funds 🗳 Group Funds 🚮 🔍 🔪 🖂

The Break-up of Others is as given below

Equity	Pension Frontline Equity Fund
Others	15.14
State Bank of India.	1.88
Maruti Suzuki India Ltd	1.78
Hindalco Industries Ltd.	1.73
Bharat Petroleum Corporation Ltd	1.50
UltraTech Cement Ltd.	1.48
Hero Honda Motors Ltd.	1.36
Dr Reddys Laboratories Ltd.	1.20
HCL Technologies Ltd	1.20
Housing Development Finance Corp. Ltd	i. 1.13
Britannia Industries Ltd	0.95
IndusInd Bank Ltd	0.57
HDFC Standard Life Insurance Company	v Ltd. 0.36

Equity	Kotak Pension Opportunities Fund
Others	13.98
Cipla Ltd.	1.68
Hindalco Industries Ltd.	1.46
Nestle (India) Ltd	1.45
Dr Reddys Laboratories Ltd.	1.39
Kotak Banking ETF - Dividend Pay	vout Option 1.20
Britannia Industries Ltd	1.07
HCL Technologies Ltd	1.06
Brigade Enterprises Ltd.	1.01
Eicher Motors Ltd.	0.96
Hero Honda Motors Ltd.	0.68
Bharat Petroleum Corporation Lto	0.64
Tech Mahindra Ltd.	0.62
HDFC Standard Life Insurance Co	mpany Ltd. 0.43
I T C Ltd.	0.35

Equity	Pension Guarantee Fund
Others	12.90
UltraTech Cement Ltd.	0.71
HCL Technologies Ltd	0.71
Nestle (India) Ltd	0.66
Tata Steel Ltd.	0.59
J S W Steel Ltd	0.58
Cipla Ltd.	0.58
Bajaj Finserv Ltd.	0.56
Hindalco Industries Ltd.	0.54
Adani Ports and Special Economic Zone Ltd	0.54
Tata Motors Ltd.	0.53
Grasim Industries Ltd.	0.52
Dr Reddys Laboratories Ltd.	0.49
Eicher Motors Ltd.	0.49
Oil & Natural Gas Corporation Ltd	0.48
Tech Mahindra Ltd.	0.43
Bajaj Auto Ltd	0.42
Divis Laboratories Ltd	0.42
Apollo Hospitals Enterprise Ltd	0.42
Britannia Industries Ltd	0.41
IndusInd Bank Ltd	0.41
Wipro Ltd.	0.37
TATA CONSUMER PRODUCTS LIMITED	0.33
Hero Honda Motors Ltd.	0.32
UPL Ltd.	0.31
SBI Life Insurance Company Ltd.	0.31
Coal India Ltd	0.28
HDFC Standard Life Insurance Company Ltd.	0.28
Bharat Petroleum Corporation Ltd	0.19

Equity	Pension Balanced Fund II
Others	8.10
Dr Reddys Laboratories Ltd.	0.81
Mahindra & Mahindra Ltd	0.80
Britannia Industries Ltd	0.63
Eicher Motors Ltd.	0.59
Hindustan Unilever Ltd	0.58
Tata Steel Ltd.	0.53
HCL Technologies Ltd	0.44
State Bank of India.	0.42
Sun Pharmaceuticals Ltd	0.36
Hero Honda Motors Ltd.	0.33
National Thermal Power Corporation Ltd	0.30
Power Grid Corporation of India Ltd	0.27
Bharat Petroleum Corporation Ltd	0.25
J S W Steel Ltd	0.22
Adani Ports and Special Economic Zone Ltd	0.20
Oil & Natural Gas Corporation Ltd	0.18
Tata Motors Ltd.	0.18
Grasim Industries Ltd.	0.16
IndusInd Bank Ltd	0.14
Bajaj Auto Ltd	0.11
Divis Laboratories Ltd	0.11
TATA CONSUMER PRODUCTS LIMITED	0.11
UPL Ltd.	0.10
Coal India Ltd	0.10
SBI Life Insurance Company Ltd.	0.10
HDFC Standard Life Insurance Company Ltd.	0.09

Equity	Kotak Group Balanced Fund
Others	18.38
J B Chemicals & Pharmaceuticals Ltd	0.89
Venus Pipes and Tubes Ltd	0.82
V I P Industries Ltd.	0.80
Titan Industries Ltd	0.78
P I Industries Ltd	0.78
Sun Pharmaceuticals Ltd	0.72
Honeywell Automation India Ltd	0.70
Asian Paints Ltd	0.69
Cummins India Ltd	0.68
United Breweries LTD	0.66
Bharat Electronics Ltd.	0.61
Dixon Technologies India Ltd	0.60
Bandhan Bank Limited.	0.59
Crompton Greaves Consumer Electricals	Limited. 0.58
Bata India Ltd	0.55
Somany Ceramics Ltd	0.54
Ambuja Cements Ltd	0.54
Hero Honda Motors Ltd.	0.54
Ashok Leyland Ltd	0.54
United Spirits Ltd	0.53
Tracxn Technologies Ltd.	0.52
Jindal Steel and Power Ltd	0.52
Apollo Hospitals Enterprise Ltd	0.49
Balrampur Chini Mills Ltd	0.44
Brigade Enterprises Ltd.	0.43
P V R Ltd.	0.42
Hindalco Industries Ltd.	0.38
Godrej Consumer Products Limited.	0.38
Cipla Ltd.	0.33
Zomato Ltd	0.32
Wipro Ltd.	0.29
Housing Development Finance Corp. Ltd.	0.22
Torrent Pharmaceuticals Ltd.	0.19
Zensar Technologies Limited.	0.17
HCL Technologies Ltd	0.15
Lakshmi Machine Works Ltd.	0.03

Disclaimer

🖫 Market Outlook 🔓 Fund Performance 🔓 Contents 🖺 Individual Funds 🖺 Group Funds 🚮 🔇 🔪 🖂



Disclaimer :

Though document is thoroughly researched & prepared by our fund experts, Kotak Mahindra Life Insurance Company Ltd however makes no warranties, representations, promises or statements that the information contained herein is clear, correct, precise or accurate. This document has been prepared for the purpose of providing an overview of KLI funds without taking account of any particular investor's objectives, financial situation or needs. You are therefore requested not to substitute this document with any professional opinion/advice and to use your discretion basis your financial objectives.

Risk factors :

- Unit Linked Life Insurance Products are different from traditional insurance products and are subject to the risk factors.
- The premium paid in Unit Linked Life Insurance Products are subject to investment risk associated with capital markets and the NAVs of the units may go up or down based on the performance of the fund and factors influencing the capital market and insured is responsible for his/her decisions.
- Kotak Life Insurance is only the name of the Insurance Company and the specified Unit Linked funds do not in any way indicate the quality of the contract, its future prospects or returns.
- · Please know the associated risks and the applicable charges from your insurance agent or the intermediary or policy document of the insurer.
- · Past performance of any of the funds is not indicative of their future prospects or returns.

About Us :

Kotak Mahindra Life Insurance Company Ltd.

Kotak Mahindra Life Insurance Company Limited (Kotak Life Insurance) is a 100% owned subsidiary of Kotak Mahindra Bank (Kotak). Kotak Life Insurance provides world-class insurance products with high customer empathy. Its product suite leverages the combined provess of protection and long term savings. Kotak Life Insurance is one of the fastest growing insurance companies in India and has covered over several million lives. For more information, please visit the company's website at https://www.kotaklife.com

Kotak Mahindra Group

Established in 1985, Kotak Mahindra Group is one of India's leading financial services conglomerate. In February 2003, Kotak Mahindra Finance Ltd. (KMFL), the Group's flagship company, received banking license from the Reserve Bank of India (RBI), becoming the first nonbanking finance company in India to convert into a bank - Kotak Mahindra Bank Ltd. The Group offers a wide range of financial services that encompass every sphere of life. From commercial banking, to stock broking, mutual funds, insurance and investment banking, the Group caters to the diverse financial needs of individuals and the corporate sector. The Group has a wide distribution network through branches and franchisees across India, and International Business Units. For more information, please visit the company's website at www.kotak.com

Trade Logo Disclaimer

Trade Logo displayed above belongs to Kotak Mahindra Bank Limited and is used by Kotak Mahindra Life Insurance Company Ltd. under license.

Kotak Mahindra Life Insurance Company Ltd; Regn. No.: 107, CIN: U66030MH2000PLC128503, Regd. Office: 2nd Floor, Plot # C- 12, G- Block, BKC, Bandra (E), Mumbai - 400 051.

Website: https://www.kotaklife.com WhatsApp: 9321003007 I Toll Free No. - 1800 209 8800